Stock Code: 9802



### Fulgent Sun International (Holding) Co., Ltd.

## **Annual Report 2020**



Market Observation Post System: <a href="http://mops.twse.com.tw">http://mops.twse.com.tw</a>

Company Website: <a href="http://www.fulgentsun.com">http://www.fulgentsun.com</a>

Printed on April 16, 2021

#### I. Names, Titles, Contact Number, and E-mail of the Company's Spokesperson and Deputy Spokesperson

Spokesperson: Chih-Cheng, Liao Deputy Spokesperson: Chen-Hsiang, Fan

Title: Executive Vice President Title: Chief Financial Officer TEL: (886)5-551-4619 TEL: (886)5-551-4619

E-mail: service@fulgentsun.com E-mail: service@fulgentsun.com

#### II. Names, Titles, Contact Number, and E-mail of Litigation and Non-litigation Agent in the Republic of China

Name: Chih-Cheng, Liao TEL: (886)5-551-4619

Title: Executive Vice President E-mail: service@fulgentsun.com

#### III. Addresses and Telephone Numbers of Head Office, Subsidiaries, and Branches

(I) Head Office: Fulgent Sun International (Holding) Co., Ltd. TEL: (886)5-551-4619 Address: PO Box 309, Ugland House, Grand Cayman, KY1-1104, Cayman Islands

(II) Subsidiaries and Branches

Subsidiaries in Hong Kong

Capital Concord Enterprises Limited TEL: (886)5-551-4619 Address: 5F, Dah Sing Life Building, 99-105 Des Voeux Road Central, Hong Kong

Lava Outdoor Products Co., Ltd. TEL: (886)5-551-4619 Address: 5F, Dah Sing Life Building, 99-105 Des Voeux Road Central, Hong Kong

Subsidiary of Hong Kong in Taiwan

Capital Concord Enterprises Limited Taiwan Branch (H.K.) TEL: (886)5-551-4619

Address: No.76, Section 3, Yunke Road, Douliu City, Yunlin County, Taiwan

Subsidiaries in China

Fujian Sunshine Footwear Co., Ltd. TEL: (86)595-2206-1931 Address: Shuangyang Subdistrict, Luojiang District, Quanzhou City, Fujian Province, China

Sunny Footwear Co., Ltd. TEL: (86)597-681-9399

Address: Datong Industrial Park, Tengfei Economic Development Zone, Changting County, Longyan City, Fujian Province, China

Hubei Sunsmile Footwear Co., Ltd.

TEL: (86)710-286-3991

Address: Shenzhen Industrial Park at No. 1, Shenzhen Avenue, Xiangyang City, Hubei Province, China

TEL: (86)595-2206-1931

Fujian Lava Outdoor Products Co., Ltd.

Address: Shuangyang Overseas Chinese Farm (Yangshan Community), Luojiang District, Quanzhou

City, Fujian Province, China

Fujian La Sportiva Co., Ltd. TEL: (86)595-2206-1931

Address: Shuangyang Overseas Chinese Farm (Yangshan Community), Luojiang District, Quanzhou City, Fujian Province, China

Subsidiaries in Vietnam

Fulgent Sun Footwear Co., Ltd. TEL: (84)221-397-2520

Address: Lot L5, Pho Noi B Textile & Garment Industrial Park, Di Su Ward, My Hao District, Hung Yen Province, Vietnam

NGOC HUNG Footwear Co., Ltd. TEL: (84)321-378-9188

Address: Luong Dien Industrial Zone, Tongxi Village, Luong Dien Township, Cam Giang County, Hai Duong Province, Vietnam

Subsidiary in Cambodia

Lin Wen Chih Sunbow Enterprises Co., Ltd. TEL: (885)23-4799199, 23-4799188

Address: 24.5km, National Highway 2, Kandal Province, Cambodia

Lin Wen Chih Sunstone Garment Enterprises Co., Ltd. TEL: (885)23-4799199, 23-4799188

Address: 24.5km, National Highway 2, Kandal Province, Cambodia

Lin Wen Chih Sunlit Enterprises Co., Ltd. TEL: (885)23-4799199, 23-4799188

Address: 24.5km, National Highway 2, Kandal Province, Cambodia

Subsidiary in Taiwan

Laya Max Trading Co., Ltd. TEL: (886)5-551-4619

Address: 2F, No.76, Section 3, Yunke Road, Douliu City, Yunlin County, Taiwan

#### IV. Name, Address, Website, and Contact Number of Stock Transfer Agency

Name: Transfer Agency Service, CTBC Bank TEL: (886)2-6636-5566 Address: 5F, No. 83, Section 1, Chongqing South Road, Zhongzheng District, Taipei City

Website: https://www.ctbcbank.com

### V. Name of Certified Public Accounts for the Latest Financial Statements, and Name, Address, Website, and Contact Number of Accounting Firm

Certified Public Accountant: Shu-Hua Hung and Yu-Chuan Wang

Accounting Firm: Pricewaterhouse Coopers (PwC) Taiwan

Address: 27F, No. 333, Section 1, Keelung Road, Taipei City

TEL: (886)2-2729-6666

Website: http://www.pwc.tw

### VI. Name of Overseas Securities Exchange and Inquiry of Overseas Securities: N/A

VII. Company Website: http://www.fulgentsun.com

#### VIII. Board of Directors List

Title	Name	Nationality	Education and Work Experience
			Bachelor of Chemical Engineering, Feng Chia University
Chairman	Wen-Chih,	ROC	President, Fulgent Sun International (Holding) Co., Ltd.
Chairman	Lin	RUC	Chairman, Fulgent Sun International (Holding) Co., Ltd.
			Chief Strategy Officer, Fulgent Sun International (Holding) Co., Ltd.
			Bachelor of International Trade, Chinese Culture University
Director	Fang-Chu,	ROC	Vice President of Sales, Fulgent Sun International (Holding) Co., Ltd.
Director	Liao	RUC	President, Fulgent Sun International (Holding) Co., Ltd.
			Chief Executive Officer, Fulgent Sun International (Holding) Co., Ltd.
			Master in Finance, National Yunlin University of Science and
			Technology
	Chih-Cheng,		Assistant Manager of Sales, First Commercial Bank
Director	Liao	ROC	Executive Vice President, Fulgent Sun International (Holding) Co.,
	Liao		Ltd.
			Chief Governance Officer, Fulgent Sun International (Holding) Co.,
			Ltd.
			Supplementary Open Junior College For Public Administration,
			National Chengchi University
Independent	Kun-Hsien,	ROC	Manager of Northern Taichung Branch, Douliu Branch, and
Director	Chang	KOC	Zhongxiao Road Branch, First Commercial Bank
			Senior Assistant Vice President and Director of Taichung Region
			Center, First Commercial Bank
			Ph.D. in Economics, Michigan State University
			Master in Economics, National Chengchi University
			Part-time Assistant Professor of Department of Economics,
Independent	Ai-Chi, Hsu	ROC	National Chi Nan University
Director	Ai-Ciii, Iisu	KOC	Director of Department of Finance, National Yunlin
			University of Science and Technology
			Associate Professor of Department of Finance, National Yunlin
			University of Science and Technology

Title	Name	Nationality	Education and Work Experience
			Ph.D. in Mechanical Engineering, Northwestern University
			Director of Department of Mechanical and
Indonandant	ling Huong		Computer-Aided Engineering, Feng Chia University
Independent Director	Jing-Huang,	ROC	Dean of College of Engineering and Science, Feng Chia University
	Huang		Vice President, Director of Office of
			Industry-Academia Cooperation, and
			Lifetime Distinguished Professor, Feng Chia University
			Ph.D. in Business Administration, National Chengchi University
			Certified Public Accountant
Independent	Chun-An, Li	ROC	Dean of College of Finance and Banking, National Kaohsiung
Director	Chull-All, Ll	KOC	University of Science and Technology
			Director and Honorary Professor of Department of Finance,
			National Yunlin University of Science and Technology
			Bachelor of Accounting, Soochow University
Independent	Iun Mina Wu	ROC	Vice President of Underwriting, Hua Nan Securities Co., Ltd.
Director	Jun-Ming, Wu	KOC	Vice President of Underwriting, Taiwan International Securities Corp.
			Senior Vice President of Corporate Financing, Capital Securities Corp.

# Fulgent Sun International (Holding) Co., Ltd. Table of Contents

I.	Le	tter to Shareholders	1
II.	Co	mpany Profile	3
	1.	Date of Establishment	3
	2.	Company History	3
III.	Co	rporate Governance Report	5
	1.	Organization System	5
	2.	Information on Directors, Supervisors, President, Vice Presidents, Assistant Vice Presidents, and Heads of Departments and Branches	8
	3.	Compensations to Directors, Supervisors, President and Vice Presidents in the Most Recent Year	17
	4.	Implementation of Corporate Governance	23
	5.	Information on Certified Public Accountants' Fees	84
	6.	Information on Replacement of Certified Public Accountants	84
	7.	Chairman, President, or Managerial Officer in Charge of Finance or Accounting Having, in the Most Recent Year, Held a Position at the Accounting Firm of CPAs or an Affiliated Company	84
	8.	Equity Transfer or Changes in Equity Pledge of Directors, Supervisors, Managerial Officers, or Shareholders Holding Greater than 10% of the Company's Shares in the Most recent Year and as of the Printing Date of the Annual Report	84
	9.	Relationship between Top Ten Shareholders who Is a Related Party, Spouse or Second Degree of Kinship	86
	10	Number of Shares Held by the Company, Its Directors, Supervisors, Managerial Officers and Directly or Indirectly Controlled Undertakings in the Same Invested Companies, and the Consolidated Shareholding Ratio	88
IV.	Fu	ndraising Status	89
	1.	Capital and Shares	89
	2.	Issuance of Corporate Bonds	98
	3.	Preferred Stocks	100
	4.	Overseas Depository Receipts	100
	5.	Employee Stock Warrants	100
	6.	New Restricted Employee Shares	100
	7.	Issuance of New Shares in Connection with the Merger or Acquisition of Other Companies	100
	8.	Implementation of Fund Application Plans	100
V.	Op	erational Highlights	101
	1.	Business Activities	101
	2.	Market, Production, and Sales	108
	3.	Human Resources	114

	4.	Disbursements for Environmental Protection	114
	5.	Labor Relations	114
	6.	Important Contracts	118
VI.	Fin	ancial Highlights	120
	1.	Condensed Balance Sheets and Statements of Comprehensive Income for the Most Recent Five Years	120
	2.	Financial Analysis for the Most Recent Five Years	122
	3.	Audit Committee's Review Report for the Most Recent Year	125
	4.	Financial Statements for the Most Recent Year	126
	5.	Parent Company Only Financial Statements Audited and Attested by CPAs for the Most Recent Year	193
	6.	Impact on the Company's Financial Status Due to Financial Difficulties Experienced by the Company and Its Affiliated Companies in the Most Recent Year and as of the Printing Date of the Annual Report	193
	7.	Other Supplements	193
VII.	Re	view of Financial Conditions, Operating Results, and Risk Management	194
	1.	Financial Conditions	194
	2.	Financial Performance	196
	3.	Cash Flows	197
	4.	Impact of Major Capital Expenditures on Corporate Finances and Business for the Most Recent Year	198
	5.	Reinvestment Policy, Main Causes for Profits or Losses, Improvement Plans for the Most Recent Year, and Investment Plans for the Following Year	198
	6.	Analysis of Risk Management	199
	7.	Other Important Issues	204
VII	.Sp	ecial Notes	205
	1.	Affiliated Companies	205
	2.	Private Placement of Securities in the Most Recent Year and as of the Printing Date of the Annual Report	211
	3.	Holding or Disposition of the Company's Shares in the Most Recent Year and as of the Printing Date of the Annual Report	211
	4.	Other Necessary Supplements	211
IX.	Reg Pri	y Events in the Most Recent Year and As of the Printing Date of the Annual port that Had Significant Impact on Shareholders' Equity or Securities ces prescribed in Subparagraph 2, Paragraph 2, Article 36 of the Securities d Exchange Act	211
Χ.	An	y Material Differences from the Rules of the R.O.C. in Relation to the otection of Shareholders' Equity	212

### I. Letter to Shareholders

Dear shareholders, I would like to report briefly on the operating performance for 2020 and the future outlook as follows:

### 1. Implementation Results of the Business Plan

The Company's operating revenue reached NT\$11,345,641,000 in 2020. As the Company continued to improve for better profitability and deliver a better performance as a whole, the gross profit margin and operating profit margin in 2020 increased by 21.0% and 11.2% from 2019; the operating expense ratio was merely 9.8%, and the gross profit margin in 2020 hit a record high, increasing by 1.3 percentage points from 2019 and by 3 percentage points from 2018; excluding the effect of the one-time cost of the employee stock purchase plan in the third quarter (approximately NT\$45 million), our operating profit margin even reached 11.6%, the best ever over the years. While income after tax attributable to the parent company totaled NT\$897,575,000 earnings per share reached NT\$5.06, topping NT\$5 for a fifth consecutive year, with the annual dividend yield averaging 70%. Over the past years, the Company's revenue has increased year by year from NT\$9.079 billion in 2016 to NT\$10 billion in 2017 and hit a record high in 2019 at NT\$12.843 billion; revenue reached the second high in history as the COVID-19 pandemic raged in 2020. Income after tax attributable to the parent company in the last three years reached NT\$743 million, NT\$1.279 billion and NT\$898 million, respectively. Such results show that business at the Company has become steadier year after year. Since 2020, the Company has distributed earnings semi-annually in hopes of sharing business results with all shareholders in a timely manner. This shows that the Company is poised to maintain sound finances and cash flow management and upholds a higher standard for corporate governance.

## 2. The steady expansion of production capacity, continuous improvement of core technology, and exertion of intelligent production

Outdoor sports and leisure activities continue to boom around the world. The sport industry has been trending upward, so the Company continues to expand the production capacity and improve the flexibility of production area allocation, laying a good foundation for sound business operations. We will also continue transforming into intelligent production by upgrading production equipment, integrating and optimizing production lines, and increasing investments in research and development. In addition to ongoing industry-academia collaboration, we are working with major brand customers and strategic partners to optimize the core capabilities of shoe making, so as to create a more efficient, faster, and adaptable intelligent production model. This will become one of our competitive edges in the shoe-making industry.

## 3. Strengthening corporate governance and investor relations and fulfilling corporate social responsibility and business sustainability

Fulfilling corporate social responsibility and maintaining sustainable operation are the main business objectives of the Company. Through the public trust Fulgent Sun International Charitable Public Welfare Fund, the Company supports various public welfare charities and social education undertakings in order to achieve social harmony and prosperity. We've been committed to environmental protection in various aspects of business activities, and our movement in taking care of the welfare of the entire workers is unending. The Company is more convinced that "Performance is vital; nevertheless, strengthening on corporate governance is more essential." The management team will stick to the core values of "honesty, speed, quality, innovation," uphold the spirit of "morality, wisdom, diligence, long-term

cultivation," with "perseverance in deep cultivation, wisdom to thrive" as the spirit of management. Moreover, the Company has achieved excellent results in the corporate governance evaluations by the Taiwan Stock Exchange (ranking top 20%~35% among all listed companies) and was selected as a constituent of the "TWSE Corporate Governance 100 Index by the Taiwan Index Plus Corporation in July 2020, highlighting the continuous efforts and substantive concentration of the Company's management team in the protection of shareholders' rights and interests, fair treatment of shareholders, consolidation of the structure and operation of the Board of Directors, improvement in information transparency, and practical execution of corporate social responsibility.

### 4. Future prospects and strategies

Since its establishment in 1995, the Company has been exposed to many financial system risks around the world such as 1998 Asian financial crisis, 2008 global financial crisis, 2012 European debt crisis, 2018 China-U.S. trade war, and the outbreak of the COVID-19 pandemic in early 2020. The Company has responded well to these risks in a pragmatical and accurate manner. With our front-line employees and management working together, the Company is poised to tackle various changes and challenges and turn them into opportunities. Looking into 2021, the Company expresses optimism about the overall business operations. Management will continue to adopt business strategies such as amplifying the production capacity, distributing production bases, and diversifying products. Devastating as the pandemic is, it has become a catalyst for growth in outdoor and recreational sporting activities. Since the second half of 2020, the Company has expanded the production capacity at a quick pace while developing soft power and hard power (including environmental, social, and corporate governance (ESG) practices); we have also worked more closely with customers and have confidence in the mid- and long-term development. As we prioritize business performances, we view corporate governance as the fundamental cause of our success. Management expects to create value for every stakeholder in pursuit of business growth while fulfilling our corporate social responsibility by strengthening corporate governance practices in aspects of information transparency, compliance with relevant laws and regulations, and investor relations. We will share our business results with all shareholders at full strain.

Thank you again for your support and encouragement, and I sincerely wish all shareholders health, joy, and happiness!

Sincerely,

Chairman Wen-Chih, Lin

### II. Company Profile

## 1. Date of Establishment: The Company was established on November 24, 2009.

### 2. Company History

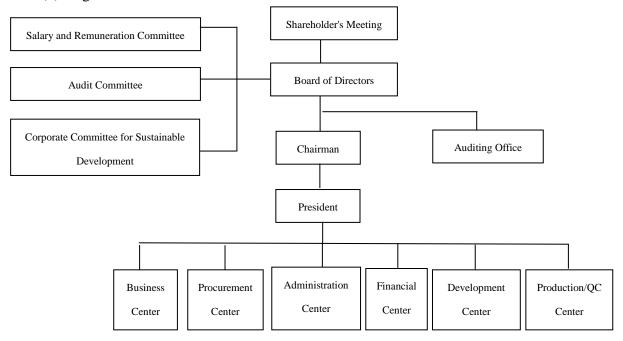
Year	Important Chronicle
1994	Capital Concord Enterprises Limited was established in December as a controlling company of shareholders' investment in China.
1995	In March, Fujian Sunshine Footwear Co., Ltd. was established to produce and export sports shoes and outdoor shoes as an OEM.
1996	In August, Quanzhou Sunrise Footwear Co., Ltd. was established to produce and sell sports shoes and outdoor shoes as an OEM in China.
2000	With capacity for production of waterproof outdoor shoes, as certified by GORE-TEX.
2003	In January, Fulgent Sun Footwear Co., Ltd. was established to produce outdoor shoes as an OEM.
	In August, Fujian Sunshine Footwear Co., Ltd. became a member of SATRA and its certified laboratory.
	In the same year, Fujian Sunshine Footwear Co., Ltd. passed the ISO9001 quality system certification and further received its certificate in January 2004.
2005	In September, Sunny Footwear Co., Ltd. was established to produce sports shoes and outdoor shoes as an OEM.
2007	In June, Fujian Sunflower Footwear Co., Ltd. has established to laminate the vamps of sports shoes and outdoor shoes.
2009	In June, Hubei Sunsmile Footwear Co., Ltd. was established to produce sports shoes and outdoor shoes as an OEM.
	In October, Fujian Laya Outdoor Products Co., Ltd. was established to trade shoe materials within the Group and to plan the agency and distribution of sporting goods in China.
	In November, Fulgent Sun International (Holding) Co., Ltd. (the Company) was established in the Cayman Islands to apply for listing in Taiwan and restructure. In the same year, the Company acquired Capital Concord Enterprises Limited, and Capital Concord Enterprises Limited acquired Fulgent Sun Footwear Co., Ltd. and established the Taiwan Branch to
2010	process imported materials.  In April, Laya Max Trading Co., Ltd. was established to act as an agent for
	sporting goods in Taiwan.  In September, Laya Outdoor Products Co., Ltd. was established in Hong Kong; in January 2011, Laya Outdoor Products Co., Ltd. formed a strategic alliance with La Sportiva (Hong Kong) Limited to establish Fujian La Sportiva Co., Ltd., which acts as agent for outdoor shoes and clothes of La Sportiva to expand domestic market in China.

Year	Important Chronicle
2011	In April, The head office was established in Yunlin County, Taiwan.
	The Group restructured. And in May, it merged Quanzhou Sunrise
	Footwear Co., Ltd. and Fujian Sunflower Footwear Co., Ltd. into Fujian
	Sunshine Footwear Co., Ltd.
2012	In June, Fulgent Sun International (Holding) Co., Ltd. was approved by the
	review committee of the Listing Department of Taiwan Stock Exchange
	Corporation and went to list in Taiwan Stock Exchange in October.
2013	In December, Lin Wen Chih Sunbow Enterprises Co., Ltd. was established
	in Cambodia to produce and sell sports shoes and outdoor shoes; Lin Wen
	Chih Sunstone Garment Enterprises Co., Ltd. was established to produce
	and sell clothes; Lin Wen Chih Sunbow Enterprises Co., Ltd. invested in
	Lin Wen Chih Sunlit Enterprises Co., Ltd. to undertake land leases.
2015	In February, NGOC HUNG Footwear Co., Ltd. was established to produce
	sports shoes and outdoor shoes as an OEM.
	In June, Fulgent Sun International (Holding) Co., Ltd. was selected as a
	constituent of the "TWSE Corporate Governance 100 Index."
2016	In August, NGOC HUNG Footwear Co., Ltd. was certified by GORE
	TEX for producing waterproof outdoor shoes.
2019	In November, Fulgent Sun International (Holding) Co., Ltd. was selected as
	a constituent of the "MSCI Taiwan Small Cap Index."
	In April, Fulgent Sun International (Holding) Co., Ltd. was awarded the
2020	Top 6%~ 20% Enterprises in the Sixth Corporate Governance Evaluation
	Appraisal by the TWSE.
	In July, Fulgent Sun International (Holding) Co., Ltd. was selected by
2020	Taiwan Index Plus Corporation as a constituent of the "TWSE Corporate
	Governance 100 Index."

### III. Corporate Governance Report

### 1. Organization System

### (1) Organization Chart



### (2) Responsibilities and Functions of Major Departments

Responsionities a	nd Functions of Major Departments
Department	Responsibilities
Audit Committee	<ol> <li>Stipulate or amend the Internal Control System (ICS).</li> <li>Evaluate the effectiveness of the ICS.</li> <li>Stipulate or amend the procedures for acquiring or disposing of assets, derivatives trading, lending funds to others, and making endorsements or guarantees to others.</li> <li>Resolve issues associated with the interests of the directors.</li> <li>Approve major transactions of assets or derivatives.</li> <li>Review and approve major loans and endorsements or guarantees.</li> <li>Offer, issue or privately place equity-based securities.</li> <li>Appoint, dismiss, or remunerate CPAs.</li> <li>Appoint or dismiss financial, accounting, or internal audit directors.</li> <li>Audit annual financial statements and semiannual financial statements.</li> <li>Other major matters stipulated by the Company or regulators.</li> </ol>
Corporate Committee for Sustainable Development	The Corporate Governance Team has been established under this committee, and it is responsible to coordinate the task forces dedicated to economic issues, environmental issues, social issues, ethical management, and risk management.  1. Economic Issues Subcommittee

Department	Responsibilities
	1.1 Perfect the framework of corporate governance, improve
	information transparency, and implement CSR to create the
	long-term value for shareholders.
	1.2 Build a supply chain that attaches great importance to
	environmental protection, social responsibilities, labor rights,
	safety, health, and sustainable development, and maintain a
	long-term relationship with suppliers.
	2. Environment Issues Subcommittee
	2.1 Implement energy management and recycling and improve the
	utilization of resources to reduce the negative impact of the
	product life cycle on the environment.
	2.2 Improve energy efficiency through process innovation and
	reduce greenhouse gas emissions to minimize the impact on the
	environment, bringing a safe and health workplace to employees
	and contractors.
	3. Society Issues Subcommittee
	3.1 Maintain the basic rights of employees and strive to contribute to
	employees, stakeholders, and the society with good corporate
	citizenship.
	3.2 Support or sponsor charitable activities and social education with
	Charitable Trust Fulgent Sun Group International Charity Fund
	to achieve the prosperity, welfare, and harmony in society.
	4. Ethical Management Issues Subcommittee
	4.1 Organize training courses on ethical corporate management and
	promote the awareness and regulations of ethical corporate
	management in the orientation and on the website.
	4.2 Set up a grievance system and have designated persons take
	charge of the follow-ups.
	5. Risk Management Issues Subcommittee
	5.1 Assess risks every year on a regular basis; formulate and
	implement risk management policies covering management
	objectives, organizational structure, attribution of
	responsibilities, and risk management procedures and other
	mechanisms in order to identify and measure the Company's
	various risks effectively and bring down risks arising from
	business activities to an acceptable level.

	1.	Stipulate and regularly review the policies, systems, standards, and								
Salary and		structure of performance assessment, salaries, and remunerations								
Remuneration		of directors and managerial officers.								
Committee	2.	Regularly review and stipulate the salaries and remunerations of								
		directors and managerial officers.								
	1.	Establish, amend, and approve the ICS of the Company.								
A 1''	2.	Implement the audits and independent assessment of the operation								
Auditing Office		of the head office and branches.								
Office	3.	Research, improve, and recommend matters associated with laws								
		and regulations and auditing techniques.								
	1.	Plan business goals and strategies.								
	2.	Provide marketing promotion plans.								
	3.	Set business performance and areas.								
Business	4.	Plan annual budgets.								
Center	5.	Set and manage prices.								
	6.	Development sales representatives.								
	7.	Manage channel conflicts.								
	8.	Integrate business resources.								
Procurement	1.	Develop, introduce, and manage suppliers.								
	2.	Plan and implement external processing.								
Center	3.	Plan and purchase raw materials and manage inventories.								
	1.	Purchase stationery, consumable supplies, and expense-based assets.								
Administration	2.	Recruit, assess attendance, and pay salaries.								
	3.	Organize employees' welfare and training.								
Center	4.	Handle general affairs.								
	5.	Plan computer workstations and hardware/software facilities.								
	1.	Handle accounting (including general accounting and cost								
		accounting) affairs.								
	2.	Handle taxes (including business taxes and profit-seeking								
Financial		enterprise income taxes).								
Center	3.	Plan and lump annual budgets together.								
Center	4.	Plan and implement financial management and financing.								
	5.	Plan and implement stocks and shareholders' equity.								
	6.	Convene Board's meetings and shareholders' meetings and keep								
		minutes.								
	1.	Plan and implement annual development plans.								
Development	2.	Perfect the development system.								
Center	3.	Calculate the cost of goods.								
	4.	Plan and supervise the sample making system.								
Production/QC	1.	Handle production and external processing.								
Center	2.	Schedule and follow up production and external processing.								

## 2. Information on Directors, Supervisors, President, Vice Presidents, Assistant Vice Presidents, and Heads of Departments and Branches

(1) Directors and supervisors

A. Directors

As of March 30, 2021; Unit: Thousand Shares, %

	Nationalit y or					Date	Share: wh Elec	nen	Shar Currently		Current by Spot Mir		Shares I the Nat Oth	me of				ves, Director who Are Sp nd Degree of	ouses or	
Title	County of Registrati on	Name	Gen der	Date Elected	Term	First Elected	Number of Shares	Percent age	Number of Shares	Perce ntage	Number of Shares	Percent age	Number of Shares	Percent age	Education and Work Experience	Current Position in the Company and/or Other Companies	Title	Name	Relation ship	Re mark
Chairman	ROC	Wen-Chih,	M	2019	3	2009	3,148	1.97	4,341	2.33	23,219	12.47	23,846	12.81	Bachelor of Chemical Engineering, Feng Chia University	Chairman, Capital Concord Enterprises Limited Chairman, Fujian Sunshine Footwear Co., Ltd. Chairman, Sunny Footwear Co., Ltd. Chairman, Hubei Sunsmile Footwear Co., Ltd. Chairman, Fulgent Sun Footwear Co., Ltd. Chairman, Fujian Laya Outdoor Products Co., Ltd. Chairman, Laya Max Trading Co., Ltd. Chairman, Laya Outdoor Products Co., Ltd. Chairman, Laya Outdoor Products Co., Ltd. Chairman, Fujian La Sportiva Co., Ltd.	President	Fang-Chu, Liao	Spouse	Note 3
		Lin		6/12	years	11/24					(Note 1)		(Note 1)		President, Fulgent Sun International (Holding) Co., Ltd.	Chairman, Lin Wen Chih Sunbow Enterprises Co., Ltd. Chairman, Lin Wen Chih Sunstone Garment Enterprises Co., Ltd. Chairman, Lin Wen Chih Sunlit Enterprises Co., Ltd. Chairman, Lin Wen Chih Sunlit Enterprises Co., Ltd. Chairman, NGOC HUNG Footwear Co., Ltd. CSO, Fulgent Sun International (Holding) Co., Ltd.	Executive Vice President in Cambodia	Wen-Kuang Lin	Within second degree of kinship	
Director	ROC	Fang-Chu,	F	2019	3	2013	1,648	1.03	1,798	0.97	28,187	15.14	21,421	11.50	Bachelor of International Trade, Chinese Culture University Vice President of Sales, Fulgent Sun	Director, Capital Concord Enterprises Limited Director, Fujian Sunshine Footwear Co., Ltd. Director, Sunny Footwear Co., Ltd. Director, Hubei Sunsmile Footwear Co., Ltd. Director, Fulgent Sun Footwear Co., Ltd. Director, Fujian Laya Outdoor Products Co., Ltd. Director, Laya Max Trading Co., Ltd. Director, Laya Max Trading Co., Ltd.	Chairman	Wen-Chih, Lin		Note 3
Director		Liao		6/12	years	6/21	,,,,,,,,,		,,,,,		(Note 2)		(Note 2)		Vice President of Sales, Fulgent Sun International (Holding) Co., Ltd.	Director and President, Fujian La Sportiva Co., Ltd. Director, Lin Wen Chih Sunbow Enterprises Co., Ltd. Director, Lin Wen Chih Sunstone Garment Enterprises Co., Ltd. Director, NGOC HUNG Footwear Co., Ltd. President, Fulgent Sun International (Holding)	Executive Vice President in Cambodia	Wen-Kuang Lin	Within second degree of kinship	

	Nationalit y or					Date	wl	s Held nen cted	Sha Currentl		hry Cmar		Shares I the Na Oth	me of				ves, Director who Are Spend Degree of	ouses or	,
Title	County of Registrati on	Name	Gen der	Date Elected	Term		Number of Shares	Percent age	Number of Shares	Perce ntage	of	Percent age	Number of Shares	Percent age	Education and Work Experience	Current Position in the Company and/or Other Companies	Title	Name	Relation ship	Re mark
																Co., Ltd. CEO, Fulgent Sun International (Holding) Co., Ltd.				-
Director	ROC	Chih- Cheng, Liao	M	2019 6/12	3 years	2016 6/15	265	0.17	326	0.18	-	-	-	-	Master in Finance, National Yunlin University of Science and Technology Assistant Manager of Sales, First Commercial Bank	Director, Capital Concord Enterprises Limited Director, Sunny Footwear Co., Ltd. Director, Hubei Sunsmile Footwear Co., Ltd. Inspector, Fulgent Sun Footwear Co., Ltd. Director, Lin Wen Chih Sunbow Enterprises Co., Ltd. Director, Lin Wen Chih Sunstone Garment Enterprises Co., Ltd. Inspector, NGOC HUNG Footwear Co., Ltd. Spokesperson, Fulgent Sun International (Holding) Co., Ltd. Executive Vice President, Fulgent Sun International (Holding) Co., Ltd. CFO, Fulgent Sun International (Holding) Co., Ltd. CGO, Fulgent Sun International (Holding) Co., Ltd.	-	-	-	-
Independent Director	ROC	Kun- Hsien, Chang	М	2019 6/12	3 years	2016 6/15	-	-	-	-	-		-	-	Supplementary Open Junior College For Public Administration, National Chengchi University Manager of Northern Taichung Branch, Douliu Branch, and Zhongxiao Road Branch, First Commercial Bank Senior Assistant Vice President and Director of Taichung Region Center, First Commercial Bank	None	-	-	-	-

	Nationalit y or					Date	wh	es Held hen ected	Shar	Shares Currently Held		ntly Held ouse and inor	Shares I the Na	ame of			Executives, Directors or Supervisors who Are Spouse within Second Degree of Kin		ouses or	
Title	County of Registrati	Name	Gen der	Date Elected	Term	First Elected		Percent age	of	Perce	of	Percent	Number of Shares	Percent age	Education and Work Experience	Current Position in the Company and/or Other Companies	Title	Name	Relation ship	Re mark
Independent Director	ROC	Ai-Chi, Hsu	М	2019 6/12	3 years	2016	-	-	-	-	-	-	-		PhD in Economics, Michigan State University Master in Economics, National Chengchi University Part-time Assistant Professor of Department of Economics, National Chi Nan University Director of Department of Finance, National Yunlin University of Science and Technology Associate Professor of Department of Finance, National Yunlin University of Science and Technology	None	-	-	-	-
Independent Director	ROC	Jin- Huang, Huang	М	2019 6/12	3 years	2019	-	-	-	-	-	-	-	-	PhD in Mechanical Engineering, Northwestern University Director of Department of Mechanical and Computer-Aided Engineering, Feng Chia University Dean of College of Engineering and Science, Feng Chia University Vice President, Director of Office of Industry-Academia Cooperation, and Lifetime Distinguished Professor, Feng Chia University	Director, WINSON Machinery Casting Co., Ltd Independent Director, China Fineblanking Technology Co., Ltd.	-	-	-	-
Independent Director	ROC	Chun- An, Li	М	2019 6/12	3 years	2019	-	-	-	-	-	-	-		PhD in Business Administration, National Chengchi University Certified Public Accountant Dean of College of Finance and Banking, National Kaohsiung University of Science and Technology Director and Honorary Professor of Department of Finance, National Yunlin University of Science and Technology	Supervisor, Shuang-Bang Industrial. Corp.	-	-	-	-
Independent Director	ROC I	Jun- Ming ,Wu	М	2019 6/12	3 years	2019 6/12	-	-	-	-	-	-	-	-	Bachelor of Accounting, Soochow University Vice President of Underwriting, Hua Nan Securities Co., Ltd. Vice President of Underwriting, Taiwan International Securities Corp. Senior Vice President of Corporate Financing, Capital Securities Corp.	Independent Director, Tecstar Technology Co., Ltd. Independent Director, Lian Hong Technology Co., Ltd. Supervisor, Element Technology Co., Ltd.	-	-	-	-

- Note 1: Shares are held indirectly through the custodial account (LASPORTIVA INT'L CO., LTD.) used by CTBC Bank; shares held by the spouse, Fang-Chu, Liao, include those held by the spouse and those held indirectly through the custodial account (MEINDL INT'L CO., LTD.) used by CTBC Bank.
- Note 2: Shares are held indirectly through the custodial account (MEINDL INT'L CO., LTD.) used by CTBC Bank; shares held by the spouse, Wen-Chih, Lin, include those held by the spouse and those held indirectly through the custodial account (LASPORTIVA INT'L CO., LTD.) used by CTBC Bank.
- Note 3: The President and the Chairman are spouses. Both the Chairman and President own diverse experiences in functions of shoe sectors. Moreover, President Liao has taken considerably important role in previous daily operation performance for years and also controls the future operation execution in reality, who is qualified as the most ideal candidate for president. Additionally to strengthen the supervisory function of Board of Directors, the Company adds the seats for independent directors from the previous 3 seats to 5 seats, with the majority of directors not concurrently working as the employees or managers.

- B. Supervisors: as the Company has set the Audit Committee, there is no supervisor.
- C. Principal shareholder of corporate shareholder: The directors and independent directors of the Company are not representatives of corporate shareholder, therefore it doesn't apply.
- D. Whether the director or supervisor has more than 5 years of work experience in business, legal, financial or corporate business, and is in compliance with the following criteria:

April 16, 2021

													April 10, 2021			
Criteria	Work Exp	ors Have Five or Noerience and the Fossional Qualificat	ollowing			Coı	npli		e wit (No			ende	ence			
Name	Instructor or Above in a Department of Commerce, Law, Finance, Accounting, or Other Academic Department Related to the Business Needs of the Company in a Public or Private Junior College, College or University	Judge, Public Prosecutor, Attorney, CPA, or Other Professional or Technical Specialist who Has Passed a National Examination and Been Awarded a Certificate in a Profession Necessary for the Business of the Company	Work Experience in the Areas of Commerce, Law, Finance, or Accounting, or Otherwise Necessary for the Business of the Company	1	2	3	4	5	6	7	8	9	10	11	12	Number of Independent Directors of Other Public Offering Companies
Chairman Wen-Chih, Lin	-	-	<b>√</b>	-	-	-	-	-	-	-	-	-	-	<b>✓</b>	<b>~</b>	-
Director Fang-Chu, Liao	-	-	<b>√</b>	-	-	-	-	-	-	-	-	-	-	<b>✓</b>	<b>✓</b>	-
Director Chih-Cheng, Liao	-	-	<b>√</b>	-	-	✓	<b>✓</b>	✓	<b>✓</b>	✓	<b>✓</b>	-	<b>✓</b>	<b>✓</b>	<	-
Independent Director Kun-Hsien, Chang	-	-	<b>~</b>	>	<b>✓</b>	<b>✓</b>	<b>✓</b>	<b>✓</b>	<b>✓</b>	<b>√</b>	>	>	>	<b>✓</b>	<b>&gt;</b>	ı
Independent Director Ai-Chi, Hsu	✓	-	-	>	✓	✓	✓	✓	✓	✓	>	>	>	✓	<b>✓</b>	-
Independent Director Jing-Huang, Huang	<b>√</b>	-	-	✓	<b>✓</b>	<b>✓</b>	<b>√</b>	<b>✓</b>	<b>✓</b>	<b>√</b>	✓	<b>√</b>	✓	<b>✓</b>	<b>✓</b>	1
Independent Director Chun-An, Li	✓	✓	-	<b>&gt;</b>	✓	✓	✓	✓	✓	✓	<b>\</b>	<b>\</b>	<b>&gt;</b>	✓	<b>✓</b>	-
Independent Director Jun-Ming, Wu	-	-	<b>√</b>	<b>√</b>	<b>√</b>	<b>√</b>	<b>√</b>	<b>√</b>	<b>√</b>	✓	<b>√</b>	<b>√</b>	<b>√</b>	<b>√</b>	<b>√</b>	2

Note 1: For any director or supervisor who fulfills the relevant condition(s) 2 years before being elected or during the term of office, please provide the "\scriv" sign in the corresponding field.

- (1) Not employed by the Company or an affiliated company.
- (2) Not a director or supervisor of any of the Company's affiliated companies (this restriction does not apply to independent directors of the Company or its parent company or subsidiaries or subsidiaries of the same parent who have been appointed in accordance with the Act or local laws of the registered country).
- (3) Not a natural-person shareholder who holds more than 1% of issued shares or is ranked top 10 in terms of the total quantity of shares held, including the shares held in the name of the person's spouse, minor children, or in

- the name of others.
- (4) Not a spouse, relative within the second degree of kinship, or lineal relative within the third degree of kinship in the three preceding items.
- (5) Not a director, supervisor, or employee of an institutional shareholder that directly holds greater than 5% of the total number of issued shares of the Company or is ranked top 5 in terms of quantity of shares held (this restriction does not apply to independent director of the Company or its parent company or subsidiaries or subsidiaries of the same parent who have been appointed in accordance with the Act or local laws of the registered country).
- (6) Not a director member of the governing board or the director, supervisor or employee of other company controlled by the same person having majority of voting shares (this restriction does not apply to the independent director of the Company or its parent company or subsidiaries or subsidiaries of the same parent who have been appointed in accordance with the Act or local laws of the registered country).
- (7) Not a director (member of the governing board), supervisor (member of the supervising board), or employee who or whose spouse is the same person as the Chairman, President or has an equivalent position of the Company (this restriction does not apply to the independent director of the Company or its parent company or subsidiaries or subsidiaries of the same parent who have been appointed in accordance with the Act or local laws of the registered country).
- (8) Not a director (member of the governing board), supervisor (member of the supervising board), managerial officer, or shareholders holding 5% or more shares of any affiliated company or institution with financial services or financial operations with the Company (this restriction does not apply to such affiliated company or institution holding between 20%~50% of the total outstanding shares issued by the Company; moreover, such person is taking concurrent position as the independent director of the Company or its parent company or subsidiaries or subsidiaries of the same parent who have been appointed in accordance with the Act or local laws of the registered country).
- (9) Not a professional individual or owner, partner, director (member of the governing board), supervisor (member of the supervising board), managerial officer, or spouse thereof, of a sole proprietorship, partnership, company, or institution that provides commercial, legal, financial, accounting, or consultation services to the Company or to any affiliated company, or the cumulative amount of compensation acquired from the latest two years does not exceed NT\$500,000, provided that this restriction does not apply to the members of the Salary and Remuneration Committee performing their official powers, the Public Merger and Acquisition Review Committee or the Special Merger and Acquisition Committee, under the Securities and Exchange Act or Business Mergers and Acquisitions Act.
- (10) Not a spouse or a relative within the second degree of kinship with any director.
- (11) Where none of the circumstances in the subparagraphs of Article 30 of the Company Act applies.
- (12) Where the person is not elected in the capacity of the government, a juristic person, or a representative thereof as provided in Article 27 of the Company Act.

### (2) President, vice presidents, assistant vice presidents, and heads of departments and branches

### As of March 30, 2021; Unit: Thousand Shares, %

	Nation ality or		Gen	Date	Shares when E		Sha Current			tly Held by and Minor		Current Position in the Company and/or Other	Executive Supervisors or within S	es, Dire who Aı	ctors or re Spouses	
Title	County of Registr ation	Name		Elected	Number of Shares	Perce ntage			Number of Shares	Percentage	Education and Work Experience	Companies	Title	Name	Relations hip	mark
Grou <sub>j</sub> Preside	ROC	Fang-Chu, Liao	F	2010 12/29	1,798	0.97	28,187 (Note 1)	15.14	21,421 (Note 1)	11.50	Bachelor of International Trade, Chinese Culture University Vice President of Sales, Fulgent Sun International (Holding) Co., Ltd.	Director, Capital Concord Enterprises Limited Director, Fujian Sunshine Footwear Co., Ltd. Director, Sunny Footwear Co., Ltd. Director, Hubei Sunsmile Footwear Co., Ltd. Director, Fulgent Sun Footwear Co., Ltd. Director, Fujian Laya Outdoor Products Co., Ltd. Director, Laya Max Trading Co., Ltd. Director and President, Fujian La Sportiva Co., Ltd. Director, Lin Wen Chih Sunbow Enterprises Co., Ltd. Director, Lin Wen Chih Sunstone Garment Enterprises Co., Ltd. Director, NGOC HUNG Footwear Co., Ltd. CEO, Fulgent Sun International (Holding) Co.,	Chairman  Executive Vice President in Cambodia	Wen- Chih, Lin Wen- Kuang, Lin	Spouse  Within second degree of kinship	Note 5
Executi Vice Preside	ROC	Chih-Chen g, Liao	M	2011 5/16	326	0.18	-	-	-	-	Master in Finance, National Yunlin University of Science and Technology Assistant Manager of Sales, First Commercial Bank	Ltd.  Director, Capital Concord Enterprises Limited Director, Sunny Footwear Co., Ltd. Director, Hubei Sunsmile Footwear Co., Ltd. Inspector, Fulgent Sun Footwear Co., Ltd. Director, Lin Wen Chih Sunbow Enterprises Co., Ltd. Director, Lin Wen Chih Sunstone Garment Enterprises Co., Ltd. Inspector, NGOC HUNG Footwear Co., Ltd. Spokesperson, Fulgent Sun International (Holding) Co., Ltd. CFO, Fulgent Sun International (Holding) Co., Ltd. CGO, Fulgent Sun International (Holding) Co., Ltd.	-	-	-	-
Grou <sub>j</sub> CFO	ROC	Chen-Hsia ng, Fan	M	2011 6/1	348	0.19	-	-	-	-	Bachelor of Accounting, Feng Chia University	None	-	-	-	-

	Nation ality or County		Gen	Date	Shares when E		Sha Current			ly Held by and Minor		Current Position in the Company and/or Other	Supervisors or within S	Executives, Directors or Supervisors who Are Spouses or within Second Degree of Kinship		
Title	of Registr ation	Name		Elected	Number	Perce ntage		Percen tage	Number of Shares		Education and Work Experience	Companies	Title	Name	Relations hip	Re mark
											Accounting Manager, Soaring Technology Co., Ltd.					
Group Audit Associate Manager	ROC	Chia-Jung, Shen (Note 2)	F	2020 8/6	11	0.01	-	-	-	_	Bachelor of Accounting, Providence University Auditor, Fulgent Sun International (Holding) Co., Ltd.	None	-	-	-	-
Group Audit Assistant Vice President	ROC	Yu-Fan Chou (Note 3)	F	2011 5/16	-	-	-	-	-		Bachelor of Accounting, Chaoyang University of Technology Audit Manager, Zongtai Real Estate Development Co., Ltd.	None	-	-	-	-
Sales Vice President	ROC	Ming- Hsien, Chen	M	2015 8/01	116	0.06	-	-	-	-	its Management of University of Huddersfield	Supervisor, Sunny Footwear Co., Ltd. Supervisor, Hubei Sunsmile Footwear Co., Ltd. Supervisor, Fujian La Sportiva Co., Ltd. Supervisor, Fujian Laya Outdoor Products Co., Ltd.	-	-	-	-
Productio n Vice President in China	RPC	Xu-Ming, Huang	M	2013 9/1	92 (Note 4)	0.05	-	-	-	-	Qingliu No.2 High School in Sanming City, Fujian Province	None	-	-	1	-
Executive Vice President		Wen-		2018							Master of Arts, Institute of Labor		Chairman	Wen-C hih, Lin	Within second degree of kinship	
in Cambodi a	ROC	Kuang Lin	M	12/12	393	0.21	-	-	-		Relations, National Zhongzheng University	None	President	Fang- Chu, Liao,	Within second degree of kinship	-

- Note 1: Shares are held indirectly through the custodial account (MEINDL INT'L CO., LTD.) used by CTBC Bank; shares held by the spouse Lin, Wen-Chich include those held by the spouse and those held indirectly through the custodial account (LASPORTIVA INT'L CO., LTD.) used by CTBC Bank.
- Note 2: Group Audit Associate Manager Chia-Jung, Shen was appointed as Chief Internal Auditor upon the Board of Directors' resolution on August 6, 2020.
- Note 3: Group Audit Assistant Vice President Yu-Fan Chou left office on June 30, 2020.
- Note 4: Shares directly held by Xu-Ming, Huang through the custodial account used by CTBC Bank.
- Note 5: The President and the Chairman are spouses. Both the Chairman and President own diverse experiences in functions of shoe sectors. Moreover, President Liao has taken considerably important role in previous operation performance and also controls the daily operation execution in reality for years, who is qualified as the most ideal candidate for president. Additionally to strengthen the supervisory function of Board of Directors, the Company adds the seats for independent directors from the previous 3 seats to 5 seats, with the majority of directors not concurrently working as the employees or managers.

### 3. Compensations to Directors, Supervisors, President and Vice Presidents in the Most Recent Year

(1) Compensations to directors and independent directors

Unit: NT\$1,000; %

					Compensation	ns to Directo	rs							Remuner	ations Paid to C	Concurrent F	Employees				ι. 1 (1 φ1,	Remuneration Paid to
			emuneration (A)					Business Execution (A+		Ratio of Total Remuneration (A+B+C+D) to Net Income (%)		Salary, Bonus and Allowances (E)		Severance Pay (F) (Note				demuneration	n (G)	Remuneration E, F, and G)	of Total on (A, B, C, D, to Net Income %)	Directors from an Invested Company Other than the Company's Subsidiary
Title	Name	The	All Companies	The	All Companies	The	All Companies	The	All Companies	The	All Companies	The	All Companies	The	All Companies	The Co	ompany		nnies Listed in l Statements	The	All Companies	
		Company	Listed in Financial Statements	Company	Listed in Financial Statements	Company	Listed in Financial Statements	Company	Listed in Financial Statements	Company	Listed in Financial Statements	Company	Listed in Financial Statements	Company	Listed in Financial Statements	Cash Amount	Stock Amount	Cash Amount	Stock Amount	Company	Listed in Financial Statements	
Director	Wen-Chih, Lin Fang-Chu, Liao Chih-Cheng, Liao	-	-	-	-	-	6,350	-	-	-	0.71	-	33,936	-	216	-	-	3,658	-	-	4.93	None
Independent Director	Kun-Hsien, Chang  Ai-Chi, Hsu  Jing-Huang, Huang  Chun-An, Li  Jun-Ming, Wu	-	-	-	-	-	3,650	1	186	-	0.43	-	,	-	-	-	,	-	-	-	0.43	None

- 1. Please describe the policy, system, standards and structure of compensations paid to independent directors, and explain the association with amount of compensation, relative to responsibility, risk, period of commitment and other factors:
  - The compensations to the independent directors of the Company take into consideration the evaluation of director performance and comply with the Provisions set forth in Article 34.1 of the Articles of Incorporation, we the Salary and Remunerating Committee resolves and submits report to the Board of Directors for final resolution by the involvement and value of contribution made by individual director in corporate operation, in accordance with the rationality and fairness of respective responsibility and risk associated with compensations.
- 2. Except for the foregoing disclosed from the table, the compensations paid for services provided by all companies listed in financial statements to the directors of the Company in the most recent year (i.e., the concurrent position of consultant, other than employees): NT\$ 0.

#### **Remunerations Brackets**

		Name of	Director	
Durchets of Dominoustions Doid to Doid		4 Remunerations		
Brackets of Remunerations Paid to Paid	( <i>A</i>	<u>x+B+C+D)</u>	(A+B+	-C+D+E+F+G)
to Directors	The Compa ny	All Companies Listed in Financial Statements	The Compa ny	All Companies Listed in Financial Statements
Less than NT\$1,000,000	-	Kun-Hsien Chang, Ai-Chi, Hsu, Jing-Huang, Huang, Chun-An, Li, Jun-Ming, Wu	-	Kun-Hsien Chang, Ai-Chi, Hsu, Jing-Huang, Huang, Chun-An, Li, Jun-Ming, Wu
NT\$1,000,000 ~ NT\$2,000,000 (excluded)	-	Chih-Cheng, Liao	-	-
NT\$2,000,000 ~ NT\$3,500,000 (excluded)	-	Wen-Chih, Lin, Fang-Chu, Liao	-	-
NT\$3,500,000 ~ NT\$5,000,000 (excluded)	-	-	-	-
NT\$5,000,000~ NT\$10,000,000 (excluded)	-	-	-	Chih-Cheng, Liao
NT\$10,000,000~ NT\$15,000,000 (excluded)	-	-	-	-
NT\$15,000,000~ NT\$30,000,000 (excluded)	-	-	-	Wen-Chih, Lin, Fang-Chu, Liao
NT\$30,000,000~ NT\$50,000,000 (excluded)	-	-	-	-
NT\$50,000,000~ NT\$100,000,000 (excluded)	-	-	-	-
More than NT\$100,000,000	-	-	-	-
Total	-	8	-	8

Note 1: No severance pay was given out that year but from the appropriated pension.

Note 2: The directors' remuneration has been approved by the Board of Directors on February 26, 2021.

Note 3: The remuneration disclosed in this table is based on a concept different from income stipulated in the Income Tax Act. The purpose of the table aims to disclose information, instead of taxation.

<sup>(2)</sup> Remuneration paid to supervisors: As the Company has set the Audit Committee, there is no supervisor.

### (3) Remunerations paid to the president and vice presidents

		Sal	ary (A)		rance Pay (Note 1)		uses and vances (C)	Emp	oloyees' Re (No	emuneration te 2)	on (D)	Rem (A+B	o of Total uneration B+C+D) to ncome (%)	Remuneration Paid
Title	Name	The Com	All Compani es Listed in Financial	The Com pany	All Compani es Listed in Financial	The Com pany	All Compani es Listed in Financial	The C	ompany Stock	All Companies Listed in Financial Statements Cash Stock		The Com	All Compani es Listed in Financial	to Directors from A Reinvested Company Other than the Company's Subsidiary
			Statemen		Statemen		Statemen	Amo unt	Amoun	Amoun	Amoun		Statemen	
Group President	Fang-Chu, Liao							unt		·	·		es es	
Executive Vice President	Chih-Cheng, Liao													
Production Vice President in China	Xu-Ming, Huang													
Sales Vice President	Ming- Hsien, Chen	-	14,216	-	505	-	24,240	-	-	6,623	-	-	5.09	None
Executive Vice President in Cambodia	Wen-Kuang , Lin													
Group CFO	Chen-Hsiang, Fan													

#### Remunerations Brackets

Brackets of Remunerations Paid to the	Name o	f President and Vice President
President and Vice Presidents	The	All Companies Listed in
	Company	Financial Statements
Less than NT\$1,000,000	-	-
NT\$1,000,000 ~ NT\$2,000,000 (Excluded)	-	-
NT\$2,000,000 ~ NT\$3,500,000 (Excluded)	-	-
NT\$3,500,000 ~ NT\$5,000,000 (Excluded)	-	Chen-Hsiang, Fan
NT\$5,000,000 ~ NT\$10,000,000 (Excluded)	-	Wen-Kuang Lin, Chih-Cheng, Liao, Ming- Hsien, Chen, Huang, Xu, Huang
NT\$10,000,000 ~ NT\$15,000,000 (Excluded)	-	Fang-Chu, Liao
NT\$15,000,000 ~ NT\$30,000,000 (Excluded)	-	-
NT\$30,000,000 ~ NT\$50,000,000 (Excluded)	-	-
NT\$50,000,000 ~ NT\$100,000,000 (Excluded)	-	-
More than NT\$100,000,000	-	-
Total	-	6

- Note 1: No severance pay was given out that year but from the appropriated pension.
- Note 2: The directors' remuneration has been approved by the Board of Directors on February 26, 2021.
- Note 3: The remuneration disclosed in this table is based on a concept different from income stipulated in the Income Tax Act. The purpose of the table aims to disclose information, instead of taxation.

#### (4) Name and distribution of managers who distribute employee remunerations

Unit: NT\$ 1,000; %

Item	Title	Name	Stock Amount	Cash Amount	Total	Ratio of Total Amount to Net Income (%)
	Group	Fang-Chu,				
	President	Liao				
	Vice President	Wen-Kuang,				
		Lin				
Manager	Vice President	Chih-Cheng,		6,623	6,623	0.74
Manager		Liao	=	0,023	0,023	0.74
	Vice President	Ming-Hsien,				
		Chen				
	Group CFO	Chen-Hsiang,				
		Fan				

- (5) Analysis of ratio of total remunerations paid to directors, supervisors, the president and vice presidents by the Company and all companies listed in the consolidated financial statements to net income in the most recent two years; policies, standards, and portfolios of remunerations; procedures for determining remunerations; and correlation between business performance and future risks
  - A. Analysis of ratio of total remunerations paid to directors, supervisors, the president and vice presidents by the Company and all companies listed in the consolidated financial statements to net income in the most recent two years

Unit: NT\$ 1,000; %

		20	19		2020						
	Total Re	muneration	Ratio of Ne	et Income (%)	Total Re	emuneration	Ratio of Net Income (%)				
		All		All		All		All			
Title	Til	Companies	TTI.	Companies	773	Companies	773	Companies			
	The	Listed in	The	Listed in	The	Listed in	The	Listed in			
	Company	Financial	Company	Financial	Company	Financial	Company	Financial			
		Statements		Statements		Statements		Statements			
Directors	-	41,213	-	3.23	-	47,996	-	5.36			
President and Vice presidents	-	35,711	-	2.80	-	45,584	-	5.09			

B. Policies, standards, and portfolios of remunerations; procedures for determining remunerations; and correlation between business performance and future risks

According to Article 32 of the Company's Articles of Incorporation, directors' remunerations shall be determined by the Board of Directors based on the standards of other businesses in the same industry and shall be paid regardless of the Company's profits or losses. The Company has established Salary and Remuneration Committee, which is composed of all independent directors, to stipulate and regularly review the policies, systems, standards, and structure of performance assessment, salaries, and remunerations of directors and managerial officers, and to regularly review and stipulate the salaries and remunerations of directors and managerial officers based on the standards of other businesses in the same industry. In particular, titles, ranking, education (experience), expertise, and responsibilities are items taken into account for salary while bonuses take into consideration items for performance evaluation of managers, including financial indicators (corporate revenue, pre-tax net income and net income completion) and expertise (financial accounting, operational management, industry knowledge, and decision-making capacity).

The remunerations paid to the president and vice presidents include salaries, incentive pay and employees' bonuses, and shall be determined based on their positions, responsibilities, and contribution to the Company as well as the standards of other businesses in the same industry.

According to the Articles of Incorporation of the Company and the operation of the Board of Directors and Salary and Remuneration Committee, the Company timely reviews the directors' and executives' participation in and contribution to the Company's operation for their remunerations, and minimizes the possibility of and correlation between business performance and future risks, so as to balance the Company's sustainable development and risk control.

### 4. Implementation of Corporate Governance

### (1) The Board's Operation

A total of six meetings of the Board of Directors were held in 2020. The attendance of directors and independent directors is as follows:

Title	Name	Time of Actual Attendance	Time of Actual Attendance by Proxy	Ratio of Actual Attendance (%)	Remark
Chairman	Wen-Chih, Lin	6	0	100	-
Director	Fang-Chu, Liao	6	0	100	-
Director	Chih-Cheng, Liao	6	0	100	-
Independent Director	Kun-Hsieng, Chang	6	0	100	-
Independent Director	Ai-Chi, Hsu	6	0	100	-
Independent Director	Jing-Huang, Huang	6	0	100	-
Independent Director	Chun-An, Li	6	0	100	-
Independent Director	Jun-Ming, Wu	6	0	100	-

Other matters to be recorded:

1.Should any of the following takes place in a Board's meeting, the date, session, and proposals of Board's meeting, opinions of all independent directors, and the Company's response to such opinions shall be specified: The Company had no resolution that was objected and reserved by the independent directors.

(1) Items listed in Article 14-3 of the Securities and Exchange Act

Date and Session of Board Meeting	Agenda	Independent Director's Opinion	Action Taken
2020.3.9 5th Session 5th Time	Case: Amendment of documentation for internal control – "Operating Management of Preparation of Financial Statements"	Unanimously passed	N/A
2020.4.30	Case: Amendment of documentation for internal control – "Operating Management of Board of Directors Meetings"	Unanimously passed	N/A
5th Session 7th Time	Case: Amendment of documentation for internal control – "Operating Management of Salary and Remuneration Committee"	Unanimously passed	N/A
2020.8.6 5th Session 8th Time	Case: Appointment of Chief Internal Auditor	Unanimously passed	N/A
2020.12.28 5th Session	Case: Amendment of documentation for internal control – "Operating Management of Preparation of Financial Statements" and "Operating Management of Salary and Remuneration Committee"	Unanimously passed	N/A
10th Time	Case: Amendment to the "Procedures for the Acquisition or Disposal of Assets"	Unanimously passed	N/A

- (2) In addition to the above matters, any Board meeting resolutions that have been opposed or reserved by independent directors with records or written statements: None.
- 2. When a director refuses from proposals involving the conflict of interest, the director's name, the content of proposal, cause for the conflict of interest, and the voting shall be specified: The Company had no director who refused from proposals involving the conflict of interest.
- 3.Execution of the Board of Directors evaluation:

For more information on the results of the Board of Directors evaluation for 2020, refer to the company website and the section, III. 4. (3) Implementation of corporate governance, discrepancies in the Corporate Governance Best Practice Principles for TWSE/TPEx Listed Companies, and reasons for such discrepancies, in the Annual Report.

Evaluation Cycle	Evaluation Period	Evaluation Scope	Evaluation Method	Evaluation Criteria
Once a year	Evaluation for performance between December of previous year to November of current year	Performance evaluation for the overall Board of Directors, individual directors, and functional committees	Internal self-evaluations by the Board of Directors and by individual directors, peer evaluation, third-party evaluation by professional institutions or experts, or other applicable methods	Five evaluation criteria: participation in the Company's operations, improvement in the Board's decision-making quality, composition and structure of the Board, advanced studies of directors, and internal control

- 4. The goals of strengthening the functionality of the Board of Directors in the current and the preceding years (e.g., establishing the Audit Committee and increasing information transparency), and the evaluation of their execution:
  - (1)Performance and assessment of Board's meetings: The Company has established the rules of procedures for Board's meetings. Board's meetings were convened in accordance with the rules and existing laws and regulations, and the attendance of directors and independent directors was good.
  - (2)Directors' advanced studies: To encourage directors' advanced studies, the Company arranges lecturers to teach and interact with directors on-site every year. For the implementation of directors' advanced studies this year, please refer to the section, III. 4. (3) Implementation of Corporate Governance, Gaps in Corporate Governance Best Practice Principles for TWSE/TPEx Listed Companies, and the Reasons for the Said Discrepancies, in the Annual Report.
  - (3)Improvement in information transparency: The Company attaches great importance to the rights and interests of investors and stakeholders. After each Board meeting is convened, the Company will publish important resolutions of the Board of Directors immediately. The Company also participates in road shows from time to time.
  - (4)Directors' liability insurance: To protect directors and managerial officers from risks when performing their duties, the Company purchases "Liability Insurance for Directors and Managers" each year.

(2) Composition, responsibilities and operation of the Audit Committee

### A. Composition of Audit Committee

The Audit Committee is composed of all independent directors, with no fewer than three persons, one of whom is the convener, and at least one person should have accounting or financial expertise.

The term of the independent director of the Audit Committee is three years, and it may be reelected; if it is dismissed for any reason, it should be elected by the recent shareholders' meeting.

- B. Responsibilities of the Audit Committee: The main purpose of the Audit Committee's operation is to monitor the following matters:
  - (A) The expression of the company's financial statements.
  - (B) Appointment (dismissal) of CPA, independence and performance.
  - (C) The effective implementation of internal control.
  - (D) Compliance with relevant laws and regulations.
  - (E) Control of the Company's existing or potential risks.
- C. Information on the operation of the Audit Committee
  - (A) The Audit Committee of the Company consists of five members.

The Audit Committee met 5 times in 2020. The attendance of independent director is as follow:

Title	Name	Time of Actual Attendance	Time of Actual Attendance by Proxy	Rate of Actual Attendance (%)	Remark
Independent Director	Kun-Hsien, Chang	5	0	100	-
Independent Director	Ai-Chi, Hsu	5	0	100	-
Independent Director	Jing-Huang, Huang	5	0	100	-
Independent Director	Chun-An, Li	5	0	100	-
Independent Director	Jun-Ming, Wu	5	0	100	-

Other matters to be recorded:

- 1. Should any of the following takes place in a meeting of the Audit Committee, the date and session of the meeting, the proposal, the Audit Committee's resolution and the Company's response to such a resolution shall be specified:
  - (1) Items listed in Article 14-5 of the Securities Exchange Act: Please refer to the section, C (B) Implementation of the Audit Committee

for the current year, below.

- (2) Other than the matters mentioned above, other resolutions passed by two-thirds of all directors but yet to be approved by the Audit Committee: None.
- 2. When an independent director refuses himself/herself from proposals involving the conflict of interest, the independent director's name, the proposal, cause for the conflict of interest, and the voting shall be specified: The Company did not have a director who refused himself/herself from proposals involving the conflict of interest.
- 3. Communication between the independent director and the internal audit manager and CPAs (including material matters, methods, and results associated with corporate finance and business):
- (1) The Company's audit manager communicates with the Audit Committee about the results of audits on a regular basis and attends meetings of the Audit Committee without a vote. The independent directors raised no objection against report items and had good communication with the Company's audit manager.
- (2) Independent directors review the Company's financial statements on a regular basis. The CPAs also attend the annual meeting of the Audit Committee without votes to explain the results of audits. The independent directors had good communication with the CPAs.

### (B) Implementation of the Audit Committee for the current year:

Audit Committee	Agenda and Subsequent Process	Items listed in Article 14-5 of the Securities Exchange Act	Other Resolutions Passed by Two-thirds of All Directors but Yet to Be Approved by the Audit Committee					
	Case: The Company' statement of internal control system in 2019	V	-					
	Case: The Company's consolidated financial statements for 2019	V	-					
	Case: The Company's Annotated Accountant's Independent Evaluation in 2020	V	-					
2020.03.09	Case: Amendment to the Company's "Articles of Incorporation"	V	-					
4th Session 4th Time	Case: Amendment to the Company's "Rules of Procedure for Shareholders' Meeting"	-	-					
	Case: Amendment of documentation for internal control – "Operating Management of Preparation of Financial Statements"	V	-					
	Resolution of the Audit Committee (on March 9, 2020): All members of the Committee agreed to adopt the proposal. The Company's treatment of the Audit Committee's opinions: All directors present agreed.							
2020 04 20	Case: The Company's consolidated financial statements for the first quarter of 2020	-	-					
2020.04.30 4th Session	Case: Amendment to the Company's "Ethical Management Practice"	-	-					
5th Time	Case: Amendment to the Company's "Corporate Social Responsibility Practice Principles"	-	-					

Audit Committee	Agenda and Subsequent Process	Items listed in Article 14-5 of the Securities Exchange Act	Other Resolutions Passed by Two-thirds of All Directors but Yet to Be Approved by the Audit Committee					
	Case: Amendment to the Company's "Rules of Procedure for Board of Directors Meetings" and "Operating Management of Board of Directors Meetings"	V	-					
	Case: Amendment to the Company's "Audit Committee Charter"	-	-					
	Case: Amendment to the Company's "Corporate Governance Best-Practice Principles"	-	-					
	Case: Amendment to the Company's "Audit Committee Charter" and "Operating Management of Salary and Remuneration Committee"	V	-					
	Case: The Company's issuance of common stock for cash and the 5th issuance of domestic unsecured convertible bonds in 2020	V	-					
	Resolution of the Audit Committee (on April 30, 2020): All members of the Committee agreed to adopt the proposal. The Company's treatment of the Audit Committee's opinions: All directors present agreed.							
	Case: The Company's consolidated financial statements for the second quarter of 2020	V	-					
2020.08.06 4th Session	Case: Appointment of Chief Internal Auditor	V	-					
6th Time	Resolution of the Audit Committee (on August 6, 2020): All members of the Committee ag The Company's treatment of the Audit Committee's opinions: All directors present agreed.	greed to adopt the propo	sal.					
	Case: The Company's consolidated financial statements for the third quarter of 2020	-	-					
2020.11.06 4th Session	Case: The Company's increase in investment in Capital Concord Enterprises Limited	-	-					
7th Time	Resolution of the Audit Committee (on November 6, 2020): All members of the Committee agreed to adopt the proposal. The Company's treatment of the Audit Committee's opinions: All directors present agreed.							
	Case: The Company's audit plan for 2021	V	-					
	Case: The Company's business report and distribution of earnings for the first half of the year	V	-					
2020 12 20	Case: Replacement of CPAs for 2021 in line with the internal adjustment of the accounting firm	V	-					
2020.12.28 4th Session	Case: Amendment to the Company's "Guidelines for the Codes of Ethical Conduct"	-	-					
8th Time	Case: Amendment to the Company's "Rules of Procedure for Board of Directors Meetings" and "Operating Management of Board of Directors Meetings"	V	-					
	Case: Amendment to the "Procedures for the Acquisition or Disposal of Assets"	V	-					
	Case: Amendment to the "Rules and Procedures of Shareholders Meeting"	-	-					
	Case: Amendment to the "Procedures for Election of Directors"	-	-					

Audit Committee	Agenda and Subsequent Process	Items listed in Article 14-5 of the Securities Exchange Act	Live thirds of All Directors					
	Case: Amendment to the Company's "Audit Committee Charter"	-	-					
	Case: Amendment to the Company's "Salary and Remuneration Committee Charter" and "Operating Management of Salary and Remuneration Committee"	V	-					
	Case: Amendment to the Company's "Corporate Governance Best-Practice Principles"	-	-					
	Case: Formulation of the Company's "Rules Governing the Scope of Powers of Independent Directors"	-	-					
	Resolution of the Audit Committee (on December 28, 2020): All members of the Committee agreed to adopt the proposal. The Company's treatment of the Audit Committee's opinions: All directors present agreed.							
	Case: The Company' statement of internal control system in 2020	V	-					
	Case: The Company's consolidated financial statements for 2020	V	-					
	Case: The Company's distribution of earnings for 2020	V	-					
2021.02.26 4th Session	Case: Amendment to the "Rules and Procedures of Shareholders Meeting"	-	-					
8th Time	Case: Amendment of documentation for internal control – "Computer Cycle"	V	-					
	Case: Assessment of the Company's CPA independence for 2021	V	-					
	Resolution of the Audit Committee (on February 26, 2021): All members of the Committee agreed to adopt the proposal. The Company's treatment of the Audit Committee's opinions: All directors present agreed.							

(3) Implementation of corporate governance, discrepancies in the Corporate Governance Best Practice Principles for TWSE/TPEx Listed Companies, and reasons for such discrepancies

			Implementation Status			
	Evaluation Item		No	Summary	in the Corporate Governance Best-Practic e Principles for TWSE/TPE x Listed Companies and Reasons	
1.	Does the Company	✓		The Company has established the "Corporate Governance Best-Practice	No major	
	establish and disclose the			Principles" and disclosed these principles on the company website. Each	discrepancy	
	Corporate Governance			operation has complied with these principles. As of the printing date of the		
	<b>Best-Practice Principles</b>			Annual Report, there is no major discrepancy.		
	based on the "Corporate					
	Governance Best-Practice					
	Principles for TWSE/TPEx					
	Listed Companies"?					
2.	Shareholding structure & shareholders' rights					
(1)	Does the Company	$\checkmark$		(1) The Company has established the "Procedures for Handling Material	No major	
	establish an internal			Inside Information" and set up a spokesperson, a deputy spokesperson, a	discrepancy	
	operating proceduretodeal			person in charge of stocks, and an e-mail address for handling	_	
	with shareholders'			shareholders' proposals and inquiries.		
	suggestions, doubts,					
	disputes and litigations,					
	and implement based on					
	the procedure?					

			Discrepancies in the	
Evaluation Item		No	Summary	Corporate Governance Best-Practic e Principles for TWSE/TPE x Listed Companies and Reasons
(2) Does the Company possess the list of its major shareholders as well as the ultimate owners of those shares?	<b>✓</b>		(2) The Company has set up a person in charge of stocks with the help of Transfer Agency Service of CTBC Bank to control the list of major shareholders.	
(3) Does the Company establish and execute the risk management and firewall system withinits conglomerate structure?  (4) Does the Company establish internal rules against insiders trading	✓		<ul> <li>(3) The Company has established the "Procedures for Trading with Group Companies, Specific Companies," and "Related Parties and the Regulations Governing Supervision and Management of Subsidiaries," which stipulate the operation, business, and financial dealings associated with affiliated companies, to control related risks.</li> <li>(4) The Company has established related written regulations to maintain the fairness of securities trading. The Company has also established the "Procedures for Handling Material Inside Information" and promotes</li> </ul>	discrepancy  No major discrepancy
with undisclosed information?			the awareness to insiders from time to time.	

			Implementation Status	Discrepancies in the
Evaluation Item		No	Summary	Corporate Governance Best-Practic e Principles for TWSE/TPE x Listed Companies and Reasons
<ul> <li>3. Composition and responsibilities of the Board of Directors</li> <li>(1) Does the Board develop and implement a diversified policy for the composition of its members?</li> </ul>	~		<ul> <li>(1) The Company has established a diversity policy on the formation of the Board members in the "Corporate Governance Best-Practice Principles," in which all members are equipped with necessary knowledge, skills, and moral fiber to carry out their responsibilities.</li> <li>A. The Company adopted the "Corporate Governance Best-Practice Principles for TWSE/TPEx Listed Companies" and developed a diversified approach in Chapter III, "Strengthening the Functions of the Board". The nomination and selection of the members of the Board of Directors of the Company shall, in accordance with the provisions of the Articles of Incorporation, adopt a system of nomination of candidates, in addition to assessing the qualifications of the candidates for their studies and taking into account the views of interested parties, to comply with the "Regulations for the Election of Directors and Independent Directors" and "Corporate Governance Best-Practice Principles for TWSE/TPEx Listed Companies" in order to ensure diversity and independence of the directors.</li> <li>B. The Company set up 8 directors. One of the Board members was</li> </ul>	No major discrepancy

			Implementation Status	Discrepancies in the
Evaluation Item	Yes	No	Summary	Corporate Governance Best-Practic e Principles for TWSE/TPE x Listed Companies and Reasons
			female. In addition to the one female member, Wen-Chih, Lin,	
			Fang-Chu, Liao, Chih-Cheng, Liao, Jing-Huang, Huang, and	
			Jun-Ming, Wu are experienced in management and	
			decision-making; Wen-Chih, Lin, Fang-Chu, Liao, Chih-Cheng,	
			Liao, Kun-Hsien Chang, Ai-Chi Hsu, and Jun-Ming, Wu are	
			experiences in finance and accounting; Kun-Hsien Chang,	
			Chih-Cheng, Liao, and Jun-Ming, Wu are experienced in banking and securities affairs.	
			C. The ratio of directors of the Company as the employees is 38%; the	
			ratio of independent director is 63%, and the ratio of female	
			directors is 13%; 3 independent directors have a service duration	
			less than 3 years, and 2 independent directors have a service	
			duration for 3 to 6 years; 5 directors are below 65 years old, and 3	
			directors are 65 to 69 years old. The Company values the	
			importance of gender equality.	
			D. Specific management goals: The Company pays attention to the	
			independence of the Board members, with the target ratio of	
			independent directors setting at 50% or more. Two independent	
			directors were added to the 5th session of the Board of Directors. At	
			present, independent directors account for 63% of the total number	

			Implementation Status	Discrepancies in the
Evaluation Item	Yes	No	Summary	Corporate Governance Best-Practic e Principles for TWSE/TPE x Listed Companies and Reasons
(2) Does the Company voluntarily establish other functional committees in addition to the Salary and	✓		for Sustainable Development. The Corporate Committee for Sustainable Development is composed of 8 directors (including 5 independent	No major discrepancy
Remuneration Committee and the Audit Committee?			directors). Committee Chair and Director Wen-Chih, Lin specializes in corporate governance and meets the expertise required for the Corporate Committee for Sustainable Development.  The Audit Committee met 1 time in 2020. The attendance of independent	

		Implementation Status							Discrepancies in the
Evaluation Item	Yes	No			Summary	7			Corporate Governance Best-Practic e Principles for TWSE/TPE x Listed Companies and Reasons
			director is as	follow:					
			Title	Name	Time of Actual Attendance	Time of Actual Attendance by Proxy	Ratio of Actual Attendance (%)		
			Director	Wen-Chih, Lin	1	0	100		
			Director	Fang-Chu, Liao	1	0	100		
			Director	Chih-Cheng, Liao	1	0	100		
			Independent Director	Kun-Hsien Chang	1	0	100		
			Independent Director	Ai-Chi Hsu	1	0	100		
			Independent Director	Jing-Huang, Huang	1	0	100		
			Independent Director	Chun-An Li	1	0	100		
			Independent Director	Jun-Ming, Wu	1	0	100		
(3) Does the Company	<b>✓</b>	ı	(3) The Board of the Evaluation	f Directors acon of the Bo	dopted the fo	ormulation o tors" on Ma	f the "Guideli y 2, 2019. Di	ines for	No major

			Implementation Status	Discrepancies in the
Evaluation Item		No	Summary	Corporate Governance Best-Practic e Principles for TWSE/TPE x Listed Companies and Reasons
establish a guidelines for			shall conduct individual self-evaluation and functional committee	discrepancy
evaluating the Board of			adopting the overall self-evaluation or evaluation by others. At least one	
Director performance and			Board of Directors evaluation will be conducted and the period of	
the method of evaluation?			internal evaluation for the Board of Directors is between December of	
Does the Company conduct			previous year and November of current year. The outcome of the internal	
annual performance			performance evaluation for the Board of Directors shall be completed	
evaluation and submit the			prior to the last Board of Director meeting convened for the current year.	
outcome of performance			The outcome of the latest Board of Directors performance evaluation is	
evaluation to the Board of			as follows:	
Directors in addition to			The evaluation of the Board of Directors and functional committees was	
applying such evaluation			completed on December 28, 2020, and no improvement was required.	
on the consideration for the			For more information, visit the company website (Investors - Corporate	
remuneration of individual			Information - Board of Directors - Board Performance Assessment).	
director and the renewal of nomination?				
(4) Does the Company	✓		(4) According tothe "Corporate Governance Best-Practice Principles", the	No major
regularly evaluate the				discrepancy
independence of CPAs?			independence, competence, and professionalism of the Company's CPAs	- •
			every year on a regular basis, and shall request the CPAs to provide the	
			statement of independence every year. The Group's finance department	

		Implementation Status								
Evaluation Item	Yes	No	Summar	у			in the Corporate Governance Best-Practic e Principles for TWSE/TPE x Listed Companies and Reasons			
			will review the competence and inde	pendence of	f the CPAs (N	lote) and				
			report the results of review to the Boar	rd of Directo	ors for adoption	n.				
			Note: Standards for CPA Independenc	e Evaluation	1					
			Evaluation Criteria	Evaluation	Independence					
				Result						
			1. Does the CPA have direct or significant							
			indirect financial interests with the	No	V					
			Company?							
			2. Does the CPA engage in financing							
			activities with the Company or its	No	V					
			directors?							
			3. Does the CPA have a close business	.,	**					
			relationship and a potential employment	No	V					
			relation with the Company?  4. Are the CPA and members of the audit							
			team holding positions in the Company							
			as directors or managerial officers or							
			those having significant influence on the	No	V					
			audit currently or over the last two							
			years?							

		Implementation Status								
Evaluation Item	Yes	No	Summary	in the Corporate Governance Best-Practic e Principles for TWSE/TPE x Listed Companies and Reasons						
			5. Does the CPA provide the Company non-audit items that may directly affect No V the audit?							
			6. Does the CPA act as agent for stocks or other securities issued by the Company?							
			7. Does the CPA act as the defender of the Company or on behalf of the Company to coordinate conflicts with other third parties?							
			8. Is the CPA a family member or relative of the Company's director, managerial officer or another position that has significant influence on the audit?							
4. Does the Company allocate			The Company adopted the resolution by the Board of Directors to appoint	· ·						
a corporate governance unit			Executive Vice President Chih-Cheng, Liao as the head of corporate	discrepancy						
or personnel to be in charge			governance to protect the rights and interests of shareholders and strengthen							
of corporate governance			the functions of the Board of Directors. Executive Vice President Liao has							
affairs (including but not limited to furnish			had more than three years of experience in the position of a public company in charge of finance. The major responsibility of the head of corporate							
			governance is to handle matters related to the Board's meetings and							
information required for			governance is to handle matters related to the Board's meetings and							

			Implementation Status	Discrepancies in the
Evaluation Item		No	Summary	Corporate Governance Best-Practic e Principles for TWSE/TPE x Listed Companies and Reasons
business execution by			shareholders' meetings in accordance with the law, produce directorate and	
directors, handle matters			shareholders' meetings, assist directors and supervisors in continuing	
relating toBoard's meetings			education, provide data for directors and supervisors to perform business,	
and shareholders' meetings			assist directors and supervisors to follow laws and regulations.	
according to laws, handle			(1) The implementation of the business is as follows:	
corporate registration and			A. To assist independent director and general directors in carrying	
amendment registration,			out their duties, providing necessary data and arranging directors'	
produce minutes of the			training:	
Board's meetings and			(1) The development and revision of the latest laws and	
shareholders meetings,			regulations related to the Company's business areas and	
etc.)?			corporate governance.	
			(2) Inspect the confidential level of information and provide the	
			Company information required by directors, so as to maintain	
			the smooth communication between directors and business executives.	
			(3) In accordance with the "Corporate Governance Best-Practice	
			Principles," independent director assists in arranging related	
			meetings with individual internal auditors or endorsing	
			accountants to meet individual financial needs.	
			(4) To assist independent director and directors in developing	

			Implementation Status	Discrepancies in the
Evaluation Item	Yes	No	Summary	Corporate Governance Best-Practic e Principles for TWSE/TPE x Listed Companies and Reasons
			annual training plans and arranging courses based on the	
			industrial characteristics of or Company and directors'	
			experience and background.	
			B. To assist the Board of Directors and shareholders' meeting	
			procedures and resolutions:	
			(1) To report to the Board of Directors, independent director, audit	
			committee or supervisor on the Company's corporate	
			governance status, and confirm whether the shareholders'	
			meeting and the Board of Directors are in line with the relevant laws and rules of corporate governance.	
			(2) To assist and remind the directors to comply with the laws and	
			regulations that should be observed when carrying out the	
			business or making formal resolutions of the Board of	
			Directors.	
			(3) To be responsible for checking the important information	
			release of the important resolutions of the Board of Directors	
			after the meeting, and ensuring the lawfulness and correctness	
			of the contents of the resolutions, so as to protect the investors'	
			trading information.	
			C. To inform the Board of Directors 7 days before convening the	

				Impleme	entation Status			Discrepancies in the
Evaluation Item	Yes No Summary							Corporate Governance Best-Practic e Principles for TWSE/TPE x Listed Companies and Reasons
			Board	's meeting, and to	o provide the conference	data. If	matter is to	
			be av	oided, the matter	r should be reminded in	n advanc	e, and the	
			minut	es of the Board	will be completed within	n 20 day	s after the	
			meetii	ng.				
			D. In ac	cordance with th	ne law, registration shou	ıld be m	ade before	
			sharel	nolders' meeting d	late, the meeting notice sl	hall be n	nade within	
			the le	gal time limit, the	meeting handbook and t	he meeti	ng minutes	
			shall 1	be made, and the	registration of the change	ge shall	be made if	
			the A	Articles of Incom	rporation are amended	or dir	rectors are	
			re-ele	cted.				
			(2) The advan	nced studies of th	e head of corporate gove	rnance i	n 2020 and	
			as of the p	rinting date of the	Annual Report:			
			Time	Organizer	Course Name	Hours	Total Hours	
			2020/03/25	The Institute of Internal Auditors-Chinese Taipei	Fraud Audit and Management	6.0		
			2020/04/16	The Institute of Internal Auditors-Chinese Taipei	Drill in Cases under the Labor Incident Act	6.0	15.0	
			2020/11/12	Taiwan Stock Exchange Corporation	2020 Corporate Governance and Ethical Corporate Management for Directors and Supervisors	3.0	15.0	
			2021/03/10	Securities and Futures Institute	Advanced Seminar on Corporate Governance 3.0 from the Perspective of Prosecution/Investigation Agency for (Independent) Directors and Supervisors and Corporate Governance Head	3.0	3.0	

				Implementation Status	Discrepancies in the
Evaluation Item			No	Summary	Corporate Governance Best-Practic e Principles for TWSE/TPE x Listed Companies and Reasons
				Securities and Futures Institute  Securities and Futures Institute  Advanced Seminar on Interpretation of Corporate Financial Information and Decision-making for (Independent) Directors and Supervisors and Corporate Governance Head  Advanced Seminar on Interpretation of Corporate Financial Information and Decision-making for (Independent) 3.0 3.0 3.0	
5.	Does the Company	<b>√</b>		The Company has set up a spokesperson, a deputy spokesperson, and a	No major
	establish communication			person in charge of stocks and disclosed their contact phone number and	discrepancy
	channel of the stakeholders			email on the company website for stakeholders' inquiries.	
	(including but not limited				
	to shareholders, employees,				
	customers, supplier, etc.),				
	and establish an exclusive				
	zone of the stakeholders in				
	the Company's website,				
	and properly respond the				
	important issues of				
	corporate social				
	responsibility concerned by				
	the stakeholders?				
6.	Does the Company appoint	✓		The Company has commissioned Transfer Agency Service of CTBC Bank to	ŭ
	a professional shareholder			hold shareholders' meetings and other relevant affairs within the Republic of	discrepancy
	service agency to deal with			China.	

			Implementation Status	Discrepancies in the
Evaluation Item		No	Summary	Corporate Governance Best-Practic e Principles for TWSE/TPE x Listed Companies and Reasons
shareholder affairs?				
<ul> <li>7. Information disclosure</li> <li>(1) Does the Company have a corporate website to disclose both financial standings and the status of corporate governance?</li> <li>(2) Does the Company have other information disclosure channels (e.g., building an English website, appointing designated people to handle information collection and disclosure, creating a spokesman system, webcasting investor conferences)?</li> </ul>	\[   \lambda   \]		<ol> <li>The Company has established the website to disclose information on financial operations and corporate governance under "Investors."</li> <li>The Company has implemented a spokesperson system and disclosed its operation according to the related regulations. An English language website has also been set up. Information on shareholders' meetings and investor conferences is updated in a timely manner.</li> </ol>	No major discrepancy  No major discrepancy
(3) Does the Company announce and declare the	✓		(3) The Company announces and declares the financial statements early before the specified date. Please refer to the Market Observation Post	No major discrepancy

			Implementation Status	Discrepancies in the
Evaluation Item	Yes	No	Summary	Corporate Governance Best-Practic e Principles for TWSE/TPE x Listed Companies and Reasons
annual financial report in 2			System (website: https://mops.twse.com.tw/) for the financial	
months after the			statements for the first, second and third quarters, and the monthly	
accounting year, in			operations.	
addition to making early				
announcement prior to the				
period required and report				
the quarter financial				
statements for the first,				
second and third quarters,				
and the monthly				
operations?				
8. Is there any other important	✓		(1) Employee's rights and employee care: The Company offers a variety of	No major
information to facilitate a			employee benefits and has set up an e-mail to respond to employees'	discrepancy
better understanding of the			opinions.	
Implementation of			(2) Investor relations: The Company ensures investors' rights and	
Corporate Governance			information transparency by publishing information instantly and	
practices (e.g., including			explaining corporate finance and business in investor conferences from	
but not limited to employee			time to time. The details are as follows:	
rights, employee wellness,			A. The Company has set up the "Investors" page on the Company website	
investor relations, supplier			to help investors understand corporate finance and business.	

			Implementation Status	Discrepancies in the		
Evaluation Item	Yes	Yes No Summary				
relations, rights of			B. The minutes of the Company's shareholders' meetings were kept in			
stakeholders, directors' and supervisors' training			accordance with the Company Act and related laws and regulations and published on the company website.			
records, the implementation			(3) Supplier relations: The Company requests suppliers to provide raw			
of risk management			materials without hazardous substances.			
policies and risk evaluation			(4) Stakeholders' rights: The Company offers the latest information and			
measures, the			communicates through a variety of channels to maintain the legal rights			
implementation of			and interests of both the Company and stakeholders.			
customer relations policies,			(5) Advanced studies of directors: The finance department invites lecturers			
and purchasing insurance			to teach directors on-site from time to time, reports the latest laws and			
for directors and			issues associated with finance, tax, and corporate governance in Board's			
supervisors)?			meetings, and requests the CPAs to report ad hoc as needed, so as to improve professional knowledge and further implement corporate			
			governance.			
			Directors' advanced studies in 2020 and as of the printing date of the			
			Annual Report are as follows:			

				In	nplementation	on Status			Discrepancies in the	
Evaluation Item	Yes	Yes No Summary							Corporate Governance Best-Practic e Principles for TWSE/TPE x Listed Companies and Reasons	
			Title	Name	Date	Organizer	Course	Hours		
				Chairman Wen-Chih,	2020/06/12	Taiwan Corporate Governance Association	Common Tax Disputes and Tax Governance Strategies for Group Companies	3		
			Chairman		2020/12/28	Vision International Management Consulting (VIMC)	Business Opportunities and Challenges in the Economic Development after the COVID-19 Pandemic	3		
				Fang-Chu, Liao	2020/06/12	Taiwan Corporate Governance Association	Common Tax Disputes and Tax Governance Strategies for Group Companies	3		
			Director		2020/12/28	Vision International Management Consulting (VIMC)	Business Opportunities and Challenges in the Economic Development after the COVID-19 Pandemic	3		
				Director	Chih-Cheng,	2020/06/12	Taiwan Corporate Governance Association	Common Tax Disputes and Tax Governance Strategies for Group Companies	3	
			Director	Liao	2020/12/28	Vision International Management Consulting	Business Opportunities and Challenges in the Economic	3		

				In	nplementati	on Status			Discrepancies in the			
Evaluation Item	Yes	No		Summary								
						(VIMC)	Development after the COVID-19 Pandemic					
					2020/06/12	Taiwan Corporate Governance Association	Common Tax Disputes and Tax Governance Strategies for Group Companies	3				
			Independer Director	Kun-Hsien, Chang		Vision International Management Consulting (VIMC)	Business Opportunities and Challenges in the Economic Development after the COVID-19 Pandemic	3				
					2020/06/12	Taiwan Corporate Governance Association	Common Tax Disputes and Tax Governance Strategies for Group Companies	3				
			Independer Director	<sup>lt</sup> Ai-Chi, Hsu		Vision International Management Consulting (VIMC)	Business Opportunities and Challenges in the Economic Development after the COVID-19 Pandemic	3				
			_	Independent Jing-Huang, Director Huang		Vision International Management Consulting (VIMC)	Strategic Implications of the Latest Corporate Governance Evaluation Criteria	1				
					2020/06/12	Taiwan Corporate	Common Tax Disputes and Tax	3				

				In	nplementation	on Status			Discrepancies in the		
Evaluation Item	Yes	Yes No Summary  Governance Governance Strategies									
						Governance Association	Governance Strategies for Group Companies				
					2020/11/04	Taiwan Corporate Governance Association	Insider Trading Prevention and Response, and Trends in Corporate Governance and Corporate Social Responsibility	3			
					2020/06/12	Taiwan Corporate Governance Association	Common Tax Disputes and Tax Governance Strategies for Group Companies	3			
			Independent Director	Chun-An Li	2020/12/28	Vision International Management Consulting (VIMC)	Business Opportunities and Challenges in the Economic Development after the COVID-19 Pandemic	3			
					2020/06/12	Taiwan Corporate Governance Association	Common Tax Disputes and Tax Governance Strategies for Group Companies	3			
			Independent Director	Jun-Ming, Wu	2020/11/20	Futures and Securities Institute	Interpretation of Corporate Financial Information and Decision-making	3			
					2020/11/20	Futures and Securities	Corporate Governance and Board Operation	3			

				In	nplementation	on Status			Discrepancies in the	
Evaluation Item	Yes	Yes No Summary								
						Institute				
					2020/11/23	Futures and Securities Institute	Directors and Supervisors' Legal Responsibility and Risk Management of False Financial Statements - Case Study	3		
					2020/11/23	Futures and Securities Institute	Corporate Governance and Securities Regulations	3		
					2020/12/28	Vision International Management Consulting (VIMC)	Business Opportunities and Challenges in the Economic Development after the COVID-19 Pandemic	3		
					2021/01/21	Taiwan Stock Exchange Corporation	Seminar on the Functions of Independent Directors in Primary Listed Companies	3		
			standards	: The Comp	any has fo	ormulated the	olicies and measu "Risk Management be and structure of	Policy		

			Implementation Status	Discrepancies in the
Evaluation Item	Yes No Summary		Corporate Governance Best-Practic e Principles for TWSE/TPE x Listed Companies and Reasons	
			management, and has set up a risk management system to identify existing and future risks regularly or from time to time and respond, report, and monitor immediately. The Company has also enhanced employees' awareness of such risks to ensure corporate sustainable development. The implementation of risk management was reported to the Board of Directors on December 28, 2020 and disclosed on the company website. For other information, please refer to VII. Review of Financial Conditions, Operating Results, and Risk Management.  (7) Implementation of customer policies: The Company continues to offer customers products with stable quality, maintain a long-term relationship with customers, and promote customers' corporate social responsibility.  (8) Purchase of liability insurance for the directors of the Company: The Company has purchased liability insurance for directors and managerial officers and re-evaluates the coverage every year.  (9) The Company handles material inside information in accordance with the Procedures for Handling Material Inside Information. Material information is published in accordance with the scope and methods prescribed in Paragraphs 5 and 6, Article 157-1 of the Securities and Exchange Act and the definition and regulations of the Taiwan Stock	

			Implementation Status	Discrepancies in the
Evaluation Item	Yes	No	Corporate Governance Best-Practic e Principles for TWSE/TPE x Listed Companies and Reasons	
			Exchange Corporation Procedures for Verification and Disclosure of	
			Material Information of Companies with Listed Securities. To prevent	
			insider trading, people who know material inside information of the	
			Company shall trade securities of the Company in accordance with	
			Article 157-1 of the Securities and Exchange Act. The Company also	
			informs all directors, managerial officers and employees of avoidance	
			of violations or insider trading in a timely manner.	
9. Please specify the	✓		In order to improve governance performance, the following improvements	No major
measures adopted by the			were made in 2020:	discrepancy
Company to improve the			(1) The Company formulated the "Risk Management Policies and	
items listed in the corporate			Procedures," set up a risk management task force, and disclosed the	
governance review result			scope, organization, and implementation of risk management for the	
from Taiwan Stock			year on the company website.	
Exchange's Corporate			(2) The Company amended the "Corporate Governance Best Practice	
Governance Center and the			Principles," stipulating that the appointment, evaluation, and	
improvement plans for			remuneration of internal auditors shall be reported by the internal audit	
items yet to be improved			officer to the Chairman for approval and disclosed on the company	
(exempt if no evaluation			website.	
is carried out).			(3) The Chinese version of interim financial statements for the year was	
			adopted by the Board of Directors seven days prior to the given time	

			Implementation Status	Discrepancies in the
Evaluation Item	Yes No Summary		Corporate Governance Best-Practic e Principles for TWSE/TPE x Listed Companies and Reasons	
			<ul> <li>limit of announcement and announced within one day upon adoption.</li> <li>(4) The English version of interim financial statements for the year was announced within two months after the given time limit of announcement of the Chinese version.</li> <li>(5) The annual report for the year's shareholders' meeting was uploaded sixteen days prior to the meeting date.</li> <li>(6) The specific management objectives and implementation of the Board diversification policy were disclosed on the company website.</li> <li>(7) The policy, system, standard, and structure of directors' and managerial officers' remuneration and performance evaluation reviewed by the Salary and Remuneration Committee on a regular basis were disclosed on the company website.</li> <li>(8) The performance of the Ethical Corporate Management Task Force reported to the Board for the year and the meeting date were disclosed on the company website.</li> <li>(9) Water consumption and the total weight of waste in 2018 and 2019</li> </ul>	

## (4) Composition, responsibility and operation of the Salary and Remuneration Committee

# A. Composition of the Salary and Remuneration Committee

To improve corporate governance and the system of remunerations paid to directors and managerial officers, the Company has established the Salary and Remuneration Committee with the resolution of the Board of Directors on December 27, 2011 in accordance with the Regulations Governing the Appointment and Exercise of Powers by the Salary and Remuneration Committee of a Company Whose Stock is Listed on the Stock Exchange or Traded Over the Counter, and has stipulated the articles of association of Salary and Remuneration Committee. Members of the Salary and Remuneration Committee shall include two independent directors of the Company and those appointed by the Board of Directors by resolution. The total number of the members shall not be less than three. An independent director shall be elected as a convener and a chairperson of meetings to represent the Salary and Remuneration Committee. Currently, the Salary and Remuneration Committee is composed of three independent directors, and Independent Director Ai-Chi Hsu acts as the convener.

#### B. Responsibility of the Salary and Remuneration Committee

The Salary and Remuneration Committee shall exercise the care of a good administrator, faithfully fulfill the following functions and power, and submit the suggestion to the Board of Directors for discussion:

- (A) Establish and periodically review the performance evaluation and policies, system, standards, and structure of the remunerations for directors and managers.
- (B) Periodically evaluate and establish remunerations and benefits for directors and managers.
- (C) Convene at least two meetings every year, and may convene meetings as needed.

C. Information on the members of the Salary and Remuneration Committee

			pers Have Five or More and the Following Qualifications?		Co	mpli	ance	witl	h Ind	leper	nden	ce (l	Note	1)		
Title	Criteria Name	Commerce, Law, Finance, Accounting, or Other Academic Department Related to the Business Needs of	Judge, Public Prosecutor, Attorney, CPA, or Other Professional or Technical Specialist who Has Passed a National Examination and Been Awarded a Certificate in a Profession Necessary for the Business of the Company	Work Experience in the Areas of Commerce, Law, Finance, or Accounting, or Otherwise Necessary for the Business of the Company	1	2	3	4	5	6	7	8	9	10	Number of Other Public Offering Companies Where the Member Is Also on the Salary and Remuneration Committee	Remark
Independent Director	Kun-Hsien, Chang	-	-	✓	✓	✓	✓	✓	✓	✓	✓	✓	✓	✓	-	-
Independent Director	Ai-Chi, Hsu	✓	-	-	<b>√</b>	<b>✓</b>	✓	<b>√</b>	<b>√</b>	<b>√</b>	<b>√</b>	<b>√</b>	<b>✓</b>	✓	-	-
Independent Director	Jun-Ming, Wu	-	-	✓	<b>√</b>	✓	✓	<b>✓</b>	<b>✓</b>	<b>✓</b>	<b>✓</b>	<b>✓</b>	<b>✓</b>	✓	2	-

Note: For any member who fulfills the relevant condition(s) 2 years before being elected or during the term of office, please provide the "✓" sign in the corresponding field.

- (1) Not employed by the Company or an affiliated company.
- (2) Not a director or supervisor of the Company or any of its affiliated companies (this restriction does not apply to independent directors of the Company or its parent company or subsidiaries or subsidiaries of the same parent who have been appointed in accordance with the Act or local laws of the registered country).
- (3) Not a natural-person shareholder who holds greater than 1% of issued shares or is ranked top 10 in terms of the total quantity of shares held, including the shares held in the name of the person's spouse, minor children, or in the name of others.
- (4) Not a manager in the first subparagraph or not a spouse, relative within the second degree of kinship, or lineal relative within the third degree of kinship in the three preceding subparagraphs.
- (5) Not a director, supervisor, or employee of an institutional shareholder that directly holds greater than 5% of the total number of issued shares of the Company or is ranked top 5 in terms of quantity of shares held. Not a director, supervisor or employee appointed as the representative of a director or supervisor according to paragraph 1 or paragraph 2 of Company Act (this restriction does not apply to independent directors of the Company or its parent company or subsidiaries or subsidiaries of the same parent who have been appointed in accordance with the Act or local laws of the registered country).
- (6) Not a director (member of the governing board), supervisor (member of the supervising board), managerial officer, or shareholders holding 5% or more shares of any affiliated company or institution with financial services or financial operations with the Company.
- (7) Not a director (member of the governing board), supervisor (member of the supervising board), or employee who or whose spouse is the same person as the Chairman, President or has an equivalent position of the Company (this restriction does not apply to the independent director of the Company or its parent company or subsidiaries or subsidiaries of the same parent who have been appointed in accordance with the Act or local laws of the registered country).
- (8) Not a director (member of the governing board), supervisor (member of the supervising board), managerial officer, or shareholders holding 5% or more shares of any affiliated company or institution with financial services or financial operations with the Company (including but not limited to such affiliated company or institution holding between 20%~50% of the total outstanding shares issued by the Company; moreover, such person is taking a concurrent position as the independent director of the Company or its parent company or subsidiaries or subsidiaries of the same parent who have been appointed in accordance with the Act or local laws of the registered country).
- (9) Not a professional individual or owner, partner, director (member of the governing board), supervisor (member of the supervising board), managerial officer, or spouse thereof, of a sole proprietorship, partnership, company, or institution that provides commercial, legal, financial, accounting, or consultation services to the Company or to any affiliated company, or the cumulative amount of compensation acquired from the latest two years does not exceed NT\$500,000, provided that this restriction does not apply to the members of Salary and Remuneration Committee performing their official powers, the Public Merger and Acquisition Review Committee or the Special Merger and Acquisition Committee, under the Securities and Exchange Act or Business Mergers and Acquisitions Act.
- (10) Where none of the circumstances in the subparagraphs of Article 30 of the Company Act applies.

### D. Information on the operations of the Salary and Remuneration Committee

- (A) The Salary and Remuneration Committee of the Company comprises of 3 members.
- (B) The term of service for members of the current Salary and Remuneration Committee is from June 12, 2019 to June 11, 2022. In 2020, the Salary and Remuneration Committee convened 3 meetings. The qualifications and attendance of members of the Salary

and Remuneration Committee are as follows:

Title	Name	Time of Actual Attendance  Time of Actual Attendance by Proxy		Ratio of Actual Attendance (%)	Remark
Independent Director	Ai-Chi, Hsu	3	0	100	-
Independent Director	Kun-Hsien, Chang	3	0	100	-
Independent Director	Jun-Ming, Wu	3	0	100	-

The operation of the Salary and Remuneration Committee in 2020 and as of the printing date of the Annual Report:

		<u> </u>	<u> </u>
Salary and Remuneration Committee	Agenda	Resolution	Action Taken
2020.03.09 4th session 3rd time	Distribution of employee remuneration and director remuneration for 2019	Unanimously passed upon chair's request	Unanimously passed by the Board
2020.08.06 4th session 4th time	<ol> <li>Distribution of director remuneration for 2019</li> <li>Distribution of executive performance bonuses</li> <li>Employee stock options for the issuance of common stock for cash</li> </ol>	Unanimously passed upon chair's request	Unanimously passed by the Board
2020.12.28 4th session 5th time	<ol> <li>Distribution of employee remuneration for managers for 2019</li> <li>Distribution of executive performance bonuses and year-end bonuses for 2020</li> </ol>	Unanimously passed upon chair's request	Unanimously passed by the Board
2021.02.26 4th session 6th time	Distribution of employee remuneration and director remuneration for 2020	Unanimously passed upon chair's request	Unanimously passed by the Board

#### Other matters to be recorded:

1. If the Board of Directors chooses not to adopt or revise recommendations proposed by the Salary and Remuneration Committee, the date and session of the Board meeting, the proposal, resolutions of the Board, and the Company's responses to the Salary and Remuneration Committee's recommendations shall be specified (where the remuneration approved by the Board meeting is better than that recommended by Salary and Remuneration Committee, the gap and the reason for the approval shall be specified):

None.

2. Where resolutions of the Salary and Remuneration Committee include a dissenting or qualified opinion which is on record or stated in a written statement, the date and session of the meeting, the proposal, opinions from every member, and responses to such opinions shall be specified: None.

(5) Implementation of corporate social responsibility, discrepancies in the Corporate Social Responsibility Best Practice Principles for TWSE/GTSM Listed Companies, and reasons for such discrepancies

				Discrepancies in the Corporate Social			
Evaluation Item	Yes	No			Sum	nmary	Responsibility Best Practice Principles for TWSE/GTSM Listed Companies and Reasons
1. Does the Company conduct risk assessment on environmental, social (Note) and corporate governance agenda related to corporate operation according to the principles of materiality, in addition to establishing relevant risk management policies or strategies?  Note: Materiality refers to environmental, social, and corporate governance issues that have a significant impact on the Company's investors and other stakeholders.				Corporate Gove with the Chairm directors and five Sustainable Deve economic, social development.  The Company corporate governand, based on the Corporate governance governand, based on the Corporate governand, based on the Corporate governance	rnance & Sustain an serving as the re independent di- relopment Comm l, and environme onducts risk asse nance issues acco	sibility, the Company established the table Development Committee in 2019, convener. Consisting of three rectors, the Corporate Governance & ittee is responsible for promoting ntal balance and sustainable  ssment on environmental, social, and ording to theprinciples of materiality, establishes relevant risk management  Risk Management Policies or Strategies  1. The Company is constantly improving energy efficiency and reducing carbon emissions by installing solar panels and ground source heat pumps, fully closed condensate recovery systems, and LED lights.  2. The Company's factories strive to reduce waste by selling leftover materials, recycling and remanufacturing waste materials during production, or training employees to meet local laws and regulations.	

				Discrepancies in the Corporate Social Responsibility Best						
Evaluation Item	Yes	No		Summary						
			Social	1. Conflict minerals	1. The Company takes social and environmental responsibilities. It has conflict minerals management policies in place and sources materials from companies that share common values. Specific measures include auditing suppliers and asking suppliers to conduct investigations of places of origin and due diligence, so as to ensure that the materials do not contain conflict minerals.					
				2. Occupational safety	2. The Company abides by internationally accepted basic human rights, and formulates human rights policies in accordance with local labor-related laws and regulations in hopes of providing employees an equal, safe, and healthy workplace.					
			Corporate Governance	Socio-economic and legal compliance	The Company has the "Corporate Social Responsibility Best Practice Principles" in place to implement corporate governance, promote environmental sustainability, and maintain social welfare. A governance organization and internal control mechanisms are also set up to ensure that all employees and operations of the Company comply with relevant laws and regulations.					

				Implementation Status	Discrepancies in the Corporate Social
	Evaluation Item	Yes	No	Summary	Responsibility Best Practice Principles for TWSE/GTSM Listed Companies and Reasons
2.	Does the Company establish a dedicated full-time (part-time) corporate social responsibility, as the Board of Directors authorizes the senior management for handling and reporting status to the Board of Directors?	<b>√</b>		2. The Company has set up the "Corporate Governance and Sustainable Development Committee" to take charge of CSR and report the progress to the Board of Directors on a regular basis; in addition, Fujian Sunshine Footwear Co., Ltd. has established the SMP Department (SustainableManufacture Performance) to take charge of lean production, environmental engineering, and human resources. Persons are designated to handle each task and report to their unit supervisors.	No major discrepancy
3. (1)	Environmental issues  Does the Company establish applicableenvironmental management system according to the industry characteristics?	✓		(1) The Company complies with relevant environment, safety and health law, regulations and other rules in all countries and region. The Company also complies with the provisions of brand clients regarding improved environment, safety and health management. Moreover, the Company promotes environmental protection and energy saving programs in zero plastics, waste recycling, water-based chemicals, waste water recycling, and replacement of clean energy, with continuous efforts in promoting safe, healthy and sustainable environment. With regards to environmental engineering, the Company is committed to mitigation measures in energy consumption, waste gas, wastewater, and wastes. The waste water discharge by the production bases of the Company are conforming to the discharge standards required by the	

			Discrepancies in the Corporate Social	
Evaluation Item	Yes	No	Summary	Responsibility Best Practice Principles for TWSE/GTSM Listed Companies and Reasons
(2) Does the Company commit to upgrading the utilization of resources and use of recycled materials with low environmental impact?			local government.  (2) The Company continues to implement energy management and recycling and improve the utilization of resources. In 2020, the Company's main production bases generated 3,523,844KG of non-hazardous waste and 44,628KG of hazardous waste and spent NT\$8,434,000 on environmental protection. Major energy-saving projects are as follows:  A. Hubei Sunsmile Footwear Co., Ltd. and Lin Wen Chih Sunbow Enterprises Co., Ltd. implemented solar power generation construction to reduce fuel consumption and environmental pollution generated from traditional power generation. A geosystem was installed in the soil layer underground. Heat exchangers were buried to exchange heat with soil and rocks and further achieve refrigeration and heating with support of little energy. This saved 20%~50% of energy generated by traditional coal-fired boilers and saved 10%~30% of energy generated by traditional cooling devices.  B. The original steam condensate recovery system was changed into a fully closed system, which will improve the recovering temperature and usage rate of steam, and thereby to condensate and to save boilers' fuel consumption.  C. Traditional fluorescent lamps were replaced with LED lights to reduce 413,472 kWh in 2020.	

				Implementatio	on Status		Discrepancies in the Corporate Social
Evaluation Item	Yes	No		S	ummary		Responsibility Best Practice Principles for TWSE/GTSM Listed Companies and Reasons
(3) Does the Company evaluate the potential risk and opportunities of climate change on enterprises now and in the future, in addition to taking response actions to climate related issues?			specific awarenes wastewa E. The Com employed	approaches includes promotion, ter in irrigation a pany reduced vo	uded the use of and the reuse of and flushing toilets.	oounds that could harm uch as oily adhesives,	No major discrepancy

				Discrepancies in the Corporate Social			
Evaluation Item	Yes	No		S	ummary		Responsibility Best Practice Principles for TWSE/GTSM Listed Companies and Reasons
			Climate disasters	Production interruption or reduction caused by wind, flood, draught, and extreme weather	Impact on capacity Declined revenue and property loss	Increase in employees' awareness of disaster prevention Purchase of disaster prevention equipment Purchase of property insurance	
			Other factors	Stakeholders' request for greenhouse gas emission cap control	A negative corporate image due to failure to meet the stakeholders' request	Green production	
(4) Has the Company compiled	$\checkmark$		(4) The Compar	ny took the follo	owing measures to	reduce the impact on	No major discrepancy
the greenhousegasemission, water consumption and total			global warm	C			
waste weight in the last two					production base se	et up a multi-party	
years, in addition to			trips.	interestering syste	in to reduce the fre	equency of business	
formulating policies on			-	ries and shuttle b	ouses were arrange	d at each production	
energy-saving, carbon			base to r	educe fuel consu	mption and exhaus	st generated from	
reduction, greenhouse gas			commute				
emission, reduction of water consumption, or otherwaste			•	•	•	by, and raw materials	
consumption, or otherwaste			were trai	nsported by com	pany cars to separa	ite plants for	

			Implementation Status	Discrepancies in the Corporate Social
Evaluation Item	Yes	No	Summary	Responsibility Best Practice Principles for TWSE/GTSM Listed Companies and Reasons
management?			<ul> <li>processing to reduce energy consumption generated from commutes.</li> <li>D. Each production base strove for landscaping in addition to implementing energy conservation and carbon reduction in operation.</li> <li>E. Each production base continued to improve the use of water, electricity, oil and gas by reducing the use of air conditioning through the ventilation system between workshops and paying attention to air conditioning temperatures in operating sites and offices at any time, so as to achieve the goal of energy conservation and carbon reduction.</li> </ul>	
<ol> <li>Social issues</li> <li>Does the Company         formulate appropriate         management policies and         procedures accordingto         relevant regulations and the         International Bill of Human         Rights?</li> </ol>			(1) The Company has established related policies and procedures in compliance with local labor regulations and the International Bill of Human Rights and treated all employees equally and with respect to protect their legal rights and interests.	No major discrepancy
(2) Does the Company develop and implement reasonable employee welfare measures (including salary, leave,			(2) A. To protect employees' rights and interests and smooth communication, the Company has set up the "Investors" section on the company website. If no or invalid response is received from supervisors regarding any complaints or recommendations during service, all	

			Implementation Status	Discrepancies in the Corporate Social
Evaluation Item	Yes	No	Summary	Responsibility Best Practice Principles for TWSE/GTSM Listed Companies and Reasons
and other benefits) in			employees may be assured of proper handling by leaving a message on	•
addition to reflecting the			the website, complaint in person, or sending an e-mail.	
managerial performance or			B. The Company has provided employees with multiple welfare	
outcome appropriately on			policies. Apart from the regulatory labor insurance, health insurance,	
employee salary?			pension funds appropriated and parental leave, the Company also	
			distributes gift vouchers for three major holidays, employee group	
			insurance as well as other welfare measures that contribute to	
			labor-management harmony.	
(3) Does the Company provide	$\checkmark$		(3) The Company offers employees health examinations on a regular basis	No major discrepancy
a healthy and safe working			to improve the awareness of their health conditions. In the operating	
environment and organize			environment, all new employees are required to receive safety and	
training on health and safety			health training; those operating special machines and equipment are	
for its employees on a			required to receive special safety training. In special workplaces,	
regular basis?			employees shall wear personal protective equipment correctly. In the	
			operating environment which may generate dust or organic solvent	
			steam, employees shall wear a mask. In a noisy environment,	
			employees shall wear earplugs. Other preventive measures taken in	
			production bases included the installation of speed bumps, ventilation	
			systems, silencers, and mechanical safety devices.	
			A. Unit or person in charge of environmental, health, and safety	
			management: The occupational health management department	
			monitors thewarnings and notices of occupational diseases and	
			hazards regularly or from time to time, and examines whether	

			Implementation Status	Discrepancies in the Corporate Social
Evaluation Item	Yes	No	Summary	Responsibility Best Practice Principles for TWSE/GTSM Listed Companies and Reasons
			warning signs are clean and legible at least every six months. If	
			warning signs are found damaged, deformed, or faded, they shall	
			be repaired or replaced immediately. Each workshop shall identify	
			occupational diseases and hazards based on the requirements of	
			the Warning Signs for Occupational Hazards in the Workplace	
			(GBZ158) and report warning signs required for the operation to	
			the authority in charge of occupational health management; after	
			reviewing and approving the warning signs reported by each	
			workshop, the authority in charge of occupational health	
			management will purchase the qualified warning signs to ensure	
			the implementation of the warning and notification system.	
			B. Safety and health management systems and measures:	
			(A) Occupational health promotion education and training system	
			The occupational health management department shall work	
			with the employee training department to ask for opinions on	
			occupational health training according to laws and	
			regulations and needs of positions, make and implement the	
			occupational health training plan, and ensure the provision of	
			training resources. The department shall also keep records of	
			training and create training files, classify training, and	
			evaluate the results of training for future improvement.	
			(B) Maintenance and inspection system for occupational disease	

			Implementation Status	Discrepancies in the Corporate Social
Evaluation Item	Yes No		Summary	Responsibility Best Practice Principles for TWSE/GTSM Listed Companies and Reasons
			and hazard protective facilities	
			a. The occupational health management department shall	
			examine the occupational disease and hazard protective	
			facilities once a month; departments of use shall examine	
			the protective facilities every week; workers on duty	
			shall record the operation of the facilities every day.	
			b. The occupational health management department shall	
			work with the equipment management department to	
			make and implement the maintenance plan for	
			occupational disease and hazard protective facilities	
			based on the needs of departments, frequently examine	
			the daily use, maintenance, and repair of the protective	
			facilities, and keep related records.	
			c. The equipment management department is responsible	
			to repair the occupational disease and hazard protective	
			facilities. When finding any malfunction, departments	
			of use shall cut off the power and report to the	
			equipment management department immediately.	
			They are not allowed to repair the facilities or proceed	
			with production without permission.	
			d. After the occupational disease and hazard protective	
			facilities are maintained/repaired, the	
			maintenance/repair department shall clean up the site	

			Implementation Status	Discrepancies in the Corporate Social
Evaluation Item Yes		No	Summary	Responsibility Best Practice Principles for TWSE/GTSM Listed Companies and Reasons
<ul> <li>(4) Does the Company provide its employees with career development and training sessions?</li> <li>(5) Does the Company establish any consumer protection policies and appealing procedures for the health andsafety ofcustomers, in accordance with the laws and international standards governing products, services, customer privacy, marketing, and labeling?</li> </ul>	✓		and confirm that the facilities are up to scratch before handing them over to the departments of use with both parties' signatures affixed.  e. The occupational disease and hazard protective facilities at each workshop or department shall be maintained by a designated person, and a related record shall be kept daily.  (4) The Company currently offers in-service training to employees and gradually builds career planning.  (5) The Company provides major customers reports on product quality and production progress on a regular basis, maintains smooth communication with customers, and accepts customers' audits. The business department is responsible to accept or reject customer complaints and report such complaints to the quality assurance department or related units until they are solved. The Company has strictly complied with the Restricted Substances List (RSL) provided by customers. The Company tests a raw material/material before purchasing it to avoid any restricted substances contained in the raw material/material. When any restricted substances are found in the test, the Company will stop purchasing such a raw material/material. Using such a raw material/material in production is prohibited to keep	No major discrepancy  No major discrepancy

			Implementation Status	Discrepancies in the Corporate Social
Evaluation Item Yes No		No	Summary	Responsibility Best Practice Principles for TWSE/GTSM Listed Companies and Reasons
			production free from materials that may cause damage to human bodies	
			or the environment. In addition to confidentiality agreements provided	
			by customers, the Company alerts related researchers to the importance	
			of confidentiality of customers' intelligent property rights on a regular	
			basis.	
			The Company has been a member of SATRA, the most authoritative	
			British organization in the footwear industry, and its certified laboratory.	
			SATRA studies and tests shoes in accordance with international	
			standards. To ensure the quality of raw materials, the Company samples	
			materials based on SATRA standards to examine whether colors,	
			textures, and specifications meet the standards. To assure the Company's	
			product quality, finished shoes go through the pull test and the wash test	
			to verify the pressure which finished shoes can endure. The Company	
			has insisted on implementing the ISO quality standards and has passed	
			the ISO9001:2008 certification. Aiming to meet customers' needs, the	
			Company has introduced the PDCA cycle (Plan, Do, Check, and Adjust)	
			to ensure quality and legal compliance.	
(6) Does the Company establish	$\checkmark$		(6) The Company follows up material supply on a regular basis and conduct	No major discrepancy
supplier management policy			annual supplier evaluation and hold environmental protection and	
to request suppliers for the			occupational safety and health training from time to time. In case the	
relevant regulations in			supplier violates the corporate social responsibility and environment but	
environmental production,			fails to make improvement upon notification, the Company reserves the	
occupational safety and			right to terminate or cancel the contract at any time.	

				Implementation Status	Discrepancies in the Corporate Social
	Evaluation Item	Yes	No	Summary	Responsibility Best Practice Principles for TWSE/GTSM Listed Companies and Reasons
	health or human rights for				
	labor, as well as the				
	implementation status?				
5.	Does the Company refer to		✓	The Company performs conditions of corporate social responsibility in	The Company has not
	the standards or guidelines			accordance with the competent authority and relevant laws and regulations.	prepared the Corporate
	for preparing international			The Company also sets up the "Corporate Social Responsibility" webpage	Social Responsibility
	standard reportsfor the			on the company website to disclose information on the actual	Report and will prepare it
	preparation of Corporate			implementations on the company website and the Market Observation Post	in the future, depending
	Social Responsibility Report			System (MOPS).	on the company
	and other reports disclosing				development requirement
	non-financial information of				and regulations.
	the Company? Has the				
	aforementioned report				
	acquired validation or				
	opinion of guarantee from				
	third certification body?				

<sup>6.</sup> If the Company has established its own corporate social responsibility best practice principles according to the Corporate Social Responsibility Best Practice Principles for TWSE/GTSM Listed Companies, please state the difference: The Company has established the Corporate Social Responsibility Best Practice Principles and the Corporate Committee for Sustainable Development according to the Corporate Social Responsibility Best Practice Principles for TWSE/GTSM Listed Companies to contribute to environmental protection, social services, welfare, consumer rights, human rights, safety and health, and other social responsibilities.

			Implementation Status	Discrepancies in the
Evaluation Item				Corporate Social Responsibility Best
	Yes No	Summary	Practice Principles for	
		Summary	TWSE/GTSM Listed	
				Companies and Reasons

#### 7. Other important information helpful in understanding CSR operation:

Upholding the spirit of taking from society, giving back to society, the Company has actively participated in charitable activities to promote local education and social welfare with the Group's materials and human resources. The Company has established the Charitable Trust Fulgent Sun Group International Charity Fund to provide assistance for schools and groups in Yunlin through donation from time to time and to subsidize social activities organized by other production bases. In 2020, the Group donated NT\$5,048,000 to the following:

- (1) Tuition and miscellaneous expenses, after-class counseling fees, and activity expenses of the economically disadvantaged children.
- (2) Breakfasts, meals during summer and winter vacations, and nutrition offered to the disadvantaged children in remote and general areas in Yunlin County.
- (3) World Peace Society, Community of Societies sponsorship for philanthropic performances and breakfasts to the disadvantaged children.
- (4) World Vision Taiwan sponsorship for the economically disadvantaged school children in Yunlin.
- (5) Fujian Sunshine Footwear Co., Ltd. sponsored scholarship for Yang-En University and Liming Vocational University to help the schools improve schooling conditions and inspire faculty and students with enthusiasm for work and study.
- (6) Fujian Sunshine Footwear Co., Ltd. (China) donated disaster relief to the Luojiang Fire Department of Quanzhou City.
- (7) Fulgent Sun Footwear Co., Ltd. (Vietnam) donated disaster relief to Hung Yen Province and funds to philanthropic activities and temple activities.
- (8) NGOC HUNG Footwear Co., Ltd. (Vietnam) donated funds to the COVID-19 Relief Center and Disability Medical Center and disaster relief to Hai Duong.
- (9) NGOC HUNG Footwear Co., Ltd. (Vietnam) organized philanthropic activities and donated food to the disadvantaged residents and funds to temple activities.
- (10) Lin Wen Chih Sunbow Enterprises Co., Ltd. (Cambodia) donated funds to the Red Cross Society to replenish local medical resources.

(6) Implementation of Ethical Corporate Management, Discrepancies in the Ethical Corporate Management Best Practice Principles for TWSE/GTSM Listed Companies, and Reasons for Such Discrepancies

Wish of 18141 Elisted Companies, and rece		Implementation Status				
Evaluation Item	Yes	No	Summary	s in the Ethical Corporate Management Best Practice Principles for TWSE/GTS M Listed Companies and Reasons		
<ol> <li>Formulating policies and plans for ethical corporate management</li> <li>Has the Company clearly indicated policies and activities related to ethical corporate management in its bylaws and external documents, and are the Company's directors and management actively fulfilling their commitment to corporate policies?</li> </ol>			(1) The Company has established the Ethical Corporate Management Best Practice Principles, which stipulate that the Company's directors, managerial officers and employees shall implement ethical corporate management.	discrepancies		
(2) Has the Company established an evaluation mechanism for risks associated with unethical conducts and regularly analyzes and evaluates business activities	<b>✓</b>		(2) The Company's Ethical Corporate Management Best Practice Principles clearly stipulate the prohibition of unethical conduct; the Company's Codes of Ethical Conduct also stipulate the avoidance of personal interests, fair trade, legal compliance, and reporting of illegal or unethical conduct. Any violations are subject to the	discrepancies		

	subject to higher risk of unethical		punishments prescribed in the personnel regulations.	
	conducts within the scope of		punishments presented in the personner regulations.	
	*			
	business? Has the Company			
	developed measures for preventing			
	unethical conducts, which at least			
	covers the preventive measures			
	under the itemsprescribedin			
	Paragraph 2, Article 7 of the			
	"Ethical Corporate Management			
	Best Practice Principles for			
	TWSE/TPEx Listed Companies?"			
(3)	Hasthe Company stipulates	$\checkmark$	(3) To strengthen the implementation of ethical corporate management,	No major
	operation procedures, conduct		the Company's Ethical Corporate Management Best Practice	discrepancies
	guide, disciplinary and grievance		Principles clearly stipulate that operating activities with higher	
	system for violation for preventing		risks of involving in unethical conduct, including offering or	
	unethical concocts, in additionto		acceptance of bribes, illegal political donations, improper	
	implementing execution and		charitable donations or sponsorship, offering or acceptance of	
	regularly review and revise the		unreasonable presents or hospitality, or other improper benefits,	
	aforementioned solution?		shall be prevented.	
2.	Implementing ethical corporate		•	
	management			
(1)	Has the Company evaluated ethical	$\checkmark$	(1) The Company's employees avoid commercial dealings with	No major
	records of its counterpart? Does		unethical suppliers, customers, or other trading partners. Once	ŭ
	the contract signed by the		unethical conduct is identified, the Company will immediately	T 1122230
	Company and its trading		suspend all dealings and blacklist the said suppliers, customers, or	
	counterpart clearly provide terms		other trading partners.	
	on ethical conduct?		outer trading partitions.	
	on ennear conduct:			

- (2) Has the Company established a full-time (part-time) unit directly under the supervision of the Board, which is devoted to promoting corporate ethical business, and routinely (at least once a year) reporting the ethical management policies and solutions for preventing unethical conducts as well as the implementation to the Board?
- (2) The Company has the "Ethical Corporate Management Task Force" set up under the Corporate Governance & Sustainable Development Committee. Based on the tasks and responsibilities of each department, this full-time dedicated unit is responsible for helping the Board and management in formulating and supervising the ethical corporate management policies and prevention programs in order to ensure the implementation of the Ethical Corporate Management Best Practice Principles.

On December 28, 2020, the Ethical Corporate Management Task Force reported to the Board on the implementation of ethical corporate management for 2020:

#### A.Training

New employees of the Company are required to take the training on the Ethical Corporate Management Best Practice Principles. Employees are also assigned to attend seminars organized by the competent authorities from time to time and later share relevant information with other employees in order to manage and prevent unethical conduct across the organization.

#### B.Awareness promotion

The Company upholds the spirit of "morality, wisdom, diligence, long-term cultivation," based on which the Ethical Corporate Management Task Force promotes ethical corporate management policies and prevention programs. The concepts of integrity and business sustainability are constantly being instilled in all employees, urging employees to conduct business in an ethical manner without prejudice to the

		stakeholders' interests.	
		C.Grievance system and protection of whistle-blowers	
		The Company encourages people inside and outside the	
		organization to report unethical conduct or misconduct.	
		Employees, shareholders, stakeholders, and people outside the	
		organization can communicate with the Company through the	
		"Stakeholder" section on the company website. The Company	
		keeps the identities of whistle-blowers and the contents of	
		grievances absolutely confidential and allows anonymous	
		reporting.	
		When finding or being informed of any unethical conduct by	
		employees, the Company will take immediate action to clarify	
		the relevant facts. If such conduct is verified to have violated	
		relevant laws and regulations or the internal ethical corporate	
		management policies and regulations, the Company will ask the	
		employees to stop such conduct immediately and take	
		disciplinary actions as appropriate. Whenever necessary, the	
		Company will resort to legal action to claim damages and	
		protect its reputation and rights and interests.	
		In 2020, there was neither grievance nor unethical conduct	
		reported.	
(3) Hasthe Company established	✓	(3) When the Company's employees discover, when performing	No major
policies preventing conflictof		business, any conflict of interests, the conflict has to be reported	discrepancies
interest, provided proper channels		to an immediate supervisor, who shall provide appropriate	
of appeal, and enforced these		guidance.	
policies and opened channels			
accordingly?			

(4) Hasthe Company established	<b>√</b>	(4	4) The Company's audit unit leads the self-examination of internal No major
effective accounting systems			controls, reviews the implementation, and evaluates the need for discrepancies
and internal control systems for			adjustment every year; the audit unit implements the internal
enforcing ethical corporate			controls based on the annual audit plan and reports the operation of
management? Are regular audits			audits to the Board of Directors on a regular basis.
carried out by the Company's			
internal audit unit or commissioned			
to a CPA?			
(5) Does the Company regularly	<b>√</b>	(4	5) The Company has promoted the awareness of ethical corporate No major
organize internal and external		(-	management to employees in executive meetings and weekly discrepancies
training on ethical corporate			meetings so that employees fully comprehend the idea and
management?			regulations.
3. Operation of whistle-blowing			regulations.
mechanisms in the Company			
(1) Hasthe Company established	<b>✓</b>	(1	1) The Company's Ethical Corporate Management Best Practice No major
concrete whistle-blowing and		(1	Principles clearly stipulate the whistle-blowing and grievance discrepancies
rewarding systems and accessible			systems. Employees may report by the Company's e-mail. In case
whistle-blowing channels? Does			of material violations or damage to the Company, the Company
the Company assign a suitable and			shall make a report immediately and inform independent directors
dedicated individual for the case			or the Audit Committee in writing.
being exposed bythe			of the Addit Committee in writing.
whistle-blower?			
(2) Hasthe Company stipulated	<b>✓</b>	(2	2) The Company's Ethical Corporate Management Best Practice No major
	•	(2	
standard operating procedures			Principles clearly stipulate that the identity of a whistle-blower and discrepancies
(SOP) and relevant systems of			the case reported shall be kept confidential.
confidentiality for investigating the			
case being exposed by the			

whistle-blower?							
(3) Hasthe Company adopted	<b>✓</b>		(3)	The Company's Ethical Corporate Management Best Practice No major			
protection against inappropriate				Principles clearly stipulate the whistle-blowing system and discrepancies			
disciplinary action for the				confidentiality to protect whistle-blowers from inappropriate			
whistle-blower?				disciplinary action.			
4. Strengthening information							
disclosure							
(1) Has the Company disclosed the	✓		(1)	In pursuit of information transparency, the Company has disclosed No major			
content of its best practices on				information on corporate finance, business, and governance on the discrepancies			
ethical corporate management and				company website. The Ethical Corporate Management Best			
the effectiveness of its activities on				Practice Principles and the Codes of Ethical Conduct have been			
its official websiteor the Market				published on the company website. All employees are required to			
Observation Post System				comply with these Principles and Codes. A person has been			
(MOPS)?				designated to publish company information on the MOPS and the			
				company website on a regular basis to provide investors correct			
				and complete information.			
5. Where the Company has stipulated	its ov	vn be	st p	ractices on ethical corporate management according to the Ethical Corporate			
Management Best Practice Principle	es foi	TW	SE/	ΓPEx Listed Companies, please describe any discrepancy between the prescribed			
best practices and actual activities to	aken	by th	e C	ompany:			
The Company has established the E	thica	l Cor	pora	ate Management Best Practice Principles and the Codes of Ethical Conduct to			
implement ethical corporate manage	emen	t and	pre	vent unethical conduct.			
6. Any important information useful for	or un	dersta	andi	ng the state of ethical corporate management:			
The Company always has dealings	with	count	erp	arts in good faith and promotes its ethical corporate management to both			

counterparts and employees at any time.

- (7) The method of query in case the Company formulate corporate governance principles and related regulations is describe below:

  Upholding the philosophy of the "Corporate Governance Best Practice Principles for TWSE/TPEx Listed Companies," the Company has established the Audit Committee Charter, the Salary and Remuneration Committee Charter, the Rules of Procedure for Board of Directors Meetings, the Rules of Procedure for Shareholders' Meetings, the Procedures for Handling Material Inside Information, the Codes of Ethical Conduct, the Ethical Corporate Management Best Practice Principles, and the Procedures for Trading with Group Companies, Specific Companies, and Related Parties to implement corporate governance; the aforesaid regulations have been made available on the company website and the Market Observation Post System (MOPS) for access by relevant personnel.
- (8) Other Important Information for Better Understanding of Implementation of Corporate Governance:
  - A. Corporate Governance Best Practice Principles
    - (A) Immediate disclosure of important information.
    - (B) Good communication between the Board of Directors and the management.
    - (C) A certain percentage of independent directors.
    - (D) Establishment of the Audit Committee, which ensures the independence and fairness of the CPAs.
    - (E) Establishment of the Salary and Remuneration Committee, which strengthens corporate governance and consolidates remunerations paid to directors and managerial officers.
    - (F) Voting of proposals one by one in Board's meetings for fully implementing the exercise of shareholders' rights.
    - (G) Compliance with the Codes of Ethical Conduct, ethical corporate management, and internal audits.
  - B. To facilitate the understanding of and compliance with the Procedures for Handling Material Inside Information among employees, managerial officers, and directors, the Company has included these Procedures in the internal control system, so as to reduce risks of insider trading.
  - C. The Company and persons in charge of financial information transparency have obtained the following certificates designated by the regulator:

Name of Certification	Certification Issuer	Number of Persons
Senior Examination for Certified Public Accountants	Examination Yuan	3
General Examination for Bookkeepers	Examination Yuan	3
Stock Affairs Specialist	Securities and Futures Institute	5
Basic Proficiency Test for Corporate Internal Control	Securities and Futures Institute	3

D. The following is the training situation of managerial officers in 2020 and up to the printing date of the Annual Report:

Title	Name	Date	Organizer	Course	Hours
		2020/06/12	Taiwan Corporate Governance Association	Common Tax Disputes and Tax Governance Strategies for Group Companies	3
Group President	Fang-Chu, Liao	2020/12/28	Vision International Management Consulting (VIMC)	Business Opportunities and Challenges in the Economic Development after the COVID-19 Pandemic	3
		2020/3/25	Institute of Internal Auditors-Chi nese Taipei	Fraud Audit and Management	6
		2020/4/16	Institute of Internal Auditors-Chi nese Taipei	Drill in Cases under the Labor Incident Act	6
Executive	Cl. L. Cl.	Associatio		Common Tax Disputes and Tax Governance Strategies for Group Companies	3
Vice President	Chih-Cheng, Liao	2020/08/12	Institute of Internal Auditors-Chi nese Taipei	The Latest Corporate Governance Trends and Implementation of the Control Environment	6
		2020/09/10-11 Researd Develo	Accounting Research and Development Foundation	Continuing Training for Accounting Officers of Securities Firms and Stock Exchanges	12
		2020/10/26	Accounting Research and Development Foundation		6

Title	Name	Date	Organizer	Course	Hours
		2020/11/12	Taiwan Stock Exchange Corporation	2020 Seminar on Corporate Governance and Ethical Corporate Management for Directors and Supervisors	3
		2020/12/28	Vision International Management Consulting (VIMC)	Business Opportunities and Challenges in the	3
		2021/03/10	Securities and Futures Institute	Advanced Seminar on Corporate Governance 3.0 from the Perspective of Prosecution/Investiga tion Agency for (Independent) Directors and Supervisors and Corporate Governance Head	3
		2021/03/25	Securities and Futures Institute	Advanced Seminar on Corporate Governance 3.0 from the Perspective of Prosecution/Investiga tion Agency for (Independent) Directors and Supervisors and Corporate Governance Head	3
Group CFO	Chen-Hsiang, Fan	2020/09/10-11	Accounting Research and Development Foundation	Continuing Training for Accounting Officers of Securities Firms and Stock Exchanges	12
Group Audit	Chia-Jung, Shen	2020/05/27	Institute of Internal Auditors-Chi nese Taipei	Materials Audit Practice in Manufacturing	6
Associate Manager		2020/12/17	Institute of Internal Auditors-Chi nese Taipei	Self-evaluation Practice	6

#### (9) Implementation of Internal Control System

#### A. Statement of Internal Control System

Fulgent Sun International (Holding) Co., Ltd.

Statement of Internal Control System

Date: February 26, 2021

The Statement of Internal Control System is issued based on the self-assessment of the Company for 2020:

- The Company acknowledges that the establishment, implementation and conservation of the internal
  control system are the responsibilities of the Board of Directors and the managers of the Company. The
  Company has constructed such system. The objectives of the internal control system include achieving
  various objectives in business benefits and efficiency (including profitability, performance, and
  protection of assets and safety); ensuring the reliability, timeliness, transparency, and regulatory
  compliance of reporting; and providing reasonable assurance.
- 2. The internal control system has inherent constraints, and no matter how comprehensive its design may be, an effective internal control system is only capable of providing adequate assurance for achieving the above-mentioned objectives. Moreover, the effectiveness of the internal control system may be altered from changes in the environment and under different situations. Nevertheless, the Company's internal control system contains self-monitoring mechanisms, and the Company takes immediate remedial actions in response to any identified deficiencies.
- 3. The Company assesses for the effectiveness of the internal control system's design and practices through the effectiveness of internal control system, as stated in the Regulations Governing Establishment of Internal Control Systems by Public Companies (hereinafter referred to as "the Regulations"). The criteria adopted by the Regulations identify five key components of managerial internal control: (1) Control Environment; (2) Risk Assessment; (3) Control Activities; (4) Information and Communication; and (5) Monitoring Activities. Each constituent element includes a number of categories. Please refer to "the Regulations" for the aforementioned categories.
- 4. The Company has evaluated the design and operating effectiveness of its internal control system according to the aforesaid items of determination for internal control system.
- 5. Based on the above assessment results, the Company determined that the Company's internal control system on December 31, 2020 (covering monitoring and management of its subsidiaries) has been effectively designed and implemented and sufficient to ensure that the objectives below are achieved, including understanding the degree of achievement of operational effectiveness and efficiency objectives, reliable, timely and transparent reporting and compliance of applicable rules, laws, regulations and bylaws.
- 6. This Statement will form an integral part of the Annual Report and the Prospectus of the Company. If the aforementioned content contains illegal matters such as any fraudulent or hidden information, the Company will be in question of breaching Articles 20, 32, 171, and 174 in the Securities and Exchange Act and face legal consequences.
- 7. The Statement has been approved by the Board of Directors on February 26, 2021. Among eight directors present, no director raised any objection. All of them agreed with the contents of this statement and made this statement.

Fulgant	Cun	International	(Holding)	Co	I td
ruigeiii	Sull	mternational	(nolully)	CO.,	Llu.

Chairman:

President:

- B. Any CPA commissioned to conduct a project review of the internal control system shall disclose the CPA's evaluation report: N/A.
- (10) Lawful punishment inflicted on the company, and/or disciplinary action taken by the Company against its employees for violating the internal control system, material faults and improvements in the most recent year and as of the printing date of the Annual Report: In 2020, there was no lawful punishment inflicted on the Company, and/or disciplinary action taken by the Company against its employees for violating the internal control system.
- (11)Important resolutions made in/by the shareholders' meeting and the Board's meetings in the most recent year and as of the printing date of the Annual Report:
  - A. Important resolutions approved in the shareholders' meeting on June 12, 2020 and their implementation:
    - (A) Adoption of 2019 consolidated financial statements and business report. Implementation: The consolidated financial statements and business report for 2019 were adopted, with consolidated revenue of NT\$12,842,525 thousand, profit after tax of NT\$1,276,511 thousand, and earnings per share at NT\$7.81.
    - (B) Adoption of distribution of 2019 earnings.

      Implementation: With the ex-dividend date set on July 20, 2020, earnings for 2019 at the total amount of NT\$963,059 thousand were paid in full on August 19, 2020 in the form of cash dividends (NT\$5.52 per share).
    - (C) Passing of the amendments to the "Articles of Incorporation." Implementation: The amendments to the "Articles of Incorporation" were registered with the office in Cayman Islands on June 22, 2020 and also published on the company website.
    - (D) Passing of the amendments to the "Rules of Procedure for Shareholders' Meetings."
      Implementation: The amendments to the "Rules of Procedure for Shareholders' Meetings were published on the company website on June 12, 2020 and took effect thereon.
  - B. Important resolutions approved in the Board meeting on March 9, 2020:
    - (A) The Company's 2020 business plan.
    - (B) The Company's 2019 statement of internal control system.
    - (C) The Company's 2019 consolidated financial statements.
    - (D) The Company's 2019 business report.
    - (E) The Company's 2019 employee remuneration and director remuneration.
    - (F) The Company's 2019 earnings distribution.
    - (G) The Company's 2020 CPA independence assessment.
    - (H) Amendments to the Company's "Articles of Incorporation."
    - (I) Amendments to the "Rules of Procedure for Shareholders' Meetings."
    - (J) Amendment of documentation for internal control "Operating Management of Preparation of Financial Statements"
    - (K) The period, location, and matters in relation to shareholder proposals.
    - (L) The date and agenda of the Company's 2020 shareholders' meeting.
  - C. Important resolutions approved in the Board meeting on March 20, 2020:
    - (A) The 3rd buyback of the Company's shares (treasury shares)
  - D. Important resolutions approved in the Board meeting on April 30, 2020:
    - (A) The Company's consolidated financial statements for the first quarter of 2020.

- (B) Amendments to the Company's "Regulations for Buyback and Transfer of Shares to Employees."
- (C) Amendments to the Company's "Ethical Corporate Management Best Practice."
- (D) Amendments to the Company's "Corporate Social Responsibility Best Practice."
- (E) Amendments to the Company's "Rules of Procedure for Board of Directors Meetings" and "Operating Management of Board of Directors Meetings."
- (F) Amendments to the Company's "Audit Committee Charter."
- (G) Amendments to the Company's "Corporate Governance Best Practice."
- (H) Amendments to the Company's "Salary and Remuneration Committee Charter" and "Operating Management of Salary and Remuneration Committee."
- (I) Amendments to the Company's "Regulations for Performance Evaluation of the Board of Directors."
- (J) The Company's issuance of common stock for cash and the 5th issuance of domestic unsecured convertible bonds in 2020.

#### E. Important resolutions approved in the Board meeting on August 6, 2020:

- (A) The Company's consolidated financial statements for the second quarter of 2020.
- (B) Full authorization of Chairman Wen-Chih, Lin to decide on the distribution of 2019 earnings of Capital Concord Enterprises Limited
- (C) Distribution of 2019 director remuneration.
- (D) Distribution of executive performance bonuses.
- (E) Appointment of Chief Internal Auditor.
- (F) The 2020 employee stock option for the issuance of common stock for cash for executives.
- (G) Redemption and termination of trade on TPEx in relation to the 4th issuance of domestic unsecured convertible bonds (code: 98024).
- (H) Adjustment of the dedicated person in charge of inside material information.

#### F. Important resolutions approved in the Board meeting on November 6, 2020:

- (A) The Company's consolidated financial statements for the third quarter of 2020.
- (B) The Company's increase in investment in Capital Concord Enterprises Limited.
- (C) Adjustment of the dedicated person in charge of inside material information.
- (D) New regulations for different forms of financing in accordance with the amendments to the "Frequently Asked Questions about the Regulations Governing Loaning of Funds and Making of Endorsements/Guarantees by Public Companies" published by the FSC on May 27, 2020.

#### G. Important resolutions approved in the Board meeting on December 28, 2020:

- (A) The Company's audit plan for 2021.
- (B) The Company's budget for 2021.
- (C) Distribution of 2019 employee remuneration for executives.
- (D) Distribution of 2020 performance bonuses and year-end bonuses for executives.
- (E) The Company's business report and distribution of earnings for the first half of the year.
- (F) Formulation of the Company's "Risk Management Policies and Procedures."

- (G) Replacement of CPAs for 2021 in line with the internal adjustment of the accounting firm.
- (H) Amendment to the Company's "Guidelines for the Codes of Ethical Conduct."
- (I) Amendment to the Company's "Rules of Procedure for Board of Directors Meetings" and "Operating Management of Board of Directors Meetings."
- (J) Amendment to the "Procedures for the Acquisition or Disposal of Assets."
- (K) Amendment to the "Rules and Procedures of Shareholders Meeting."
- (L) Amendment to the "Procedures for Election of Directors."
- (M) Amendments to the Company's "Regulations for Performance Evaluation of the Board of Directors."
- (N) Amendment to the Company's "Audit Committee Charter."
- (O) Amendment to the Company's "Salary and Remuneration Committee Charter" and "Operating Management of Salary and Remuneration Committee."
- (P) Amendment to the Company's "Corporate Governance Best-Practice Principles."
- (Q) Formulation of the Company's "Rules Governing the Scope of Powers of Independent Directors."
- H. Important resolutions approved in the Board meeting on February 26, 2021:
  - (A) The Company's business plan for 2021.
  - (B) The Company' statement of internal control system in 2020
  - (C) Distribution of 2020 employee remuneration and director remuneration.
  - (D) The Company's consolidated financial statements for 2020.
  - (E) New regulations for different forms of financing in accordance with the amendments to the "Frequently Asked Questions about the Regulations Governing Loaning of Funds and Making of Endorsements/Guarantees by Public Companies" published by the FSC on May 27, 2020.
  - (F) The Company's 2020 business report.
  - (G) The Company's distribution of earnings for 2020.
  - (H) Amendment to the "Rules and Procedures of Shareholders Meeting."
  - (I) Amendment of documentation for internal control "Computer Cycle."
  - (J) Assessment of the Company's CPA independence for 2021.
  - (K) The period, location, and matters in relation to shareholder proposals.
  - (L) The date and agenda of the Company's 2021 shareholders' meeting.
- (11) Record or written statement of directors or supervisors holding different opinions on important resolutions approved by the Board of Directors in the most recent year and as of the printing date of the Annual Report: None.
- (12) Resignation or dismissal of the Company's chairman, president, heads of accounting, finance, internal audit head, corporate governance head, and R&D in the most recent year and as of the printing date of the Annual Report:

April 16, 2021

Title	Name	Date	Date	Reason for
		Appointed	Separated	Resignation or
				Dismissal
Group Audit	Yu-Fan,	2011/05/16	2020/06/30	Personal career plan
Officer	Chou			_

#### 5. Information on Certified Public Accountants' Fees

(1) Information on brackets for certified public accountants' fees

Accounting Firm	C	CPA Audit Period		Remark
PwC Taiwan	Shu-Hua, Hung	Yu-Chua, Wang	2020.1.1~2020.12.31	None

Unit: NT\$1,000

Inte	Category of Fee	Audit Fee	Non-audit Fee	Total
1	Less than NT\$2,000	-	-	-
2	NT\$2,000~NT\$4,000 (exclusive)	-	-	-
3	NT\$4,000~NT\$6,000 (exclusive)	4,800	-	4,800
4	NT\$6,000~NT\$8,000 (exclusive)	-	-	-
5	NT\$8,000~NT\$10,000			
	(exclusive)	ı	-	-
6	More than NT\$10,000	1	-	-

- (2) CPAs' fees shall be disclosed if one of the following takes place:
  - A. The non-audit fee paid to the CPAs, the accounting firm of the CPAs and its affiliated company's accounts for one fourth of the audit fee or more: None.
  - B. When the Company has changed the accounting firm, and in that particular fiscal year, the audit fee paid was less than that in the preceding fiscal year, the Company shall disclose the decreased amount and reason: None.
  - C. When the audit fee decreases by 10% or greater than that in the previous fiscal year, the Company shall disclose the decreased amount, ratio, and reason: None.
- 6. Information on Replacement of Certified Public Accountants: None.
- 7. Chairman, President, or Managerial Officer in Charge of Finance or Accounting Having, in the Most Recent Year, Held a Position at the Accounting Firm of CPAs or at an Affiliated Company: None.
- 8. Equity Transfer or Changes in Equity Pledge of Directors, Supervisors, Managerial Officers, or Shareholders Holding Greater than 10% of the Company's Shares in the Most recent Year and as of the Printing Date of the Annual Report

(1) Changes in shareholding of directors, supervisors, managerial officers and major shareholders:

March 30, 2021; Unit: Share

	1	1	101	iarch 30, 2021	, Offic. Bridge
		202	0	As of Boo	k Closure
		202		Da	ate
		Increase/Decr	Increase/D	Increase/D	Increase/D
Title	Name	ease in	ecrease in	ecrease in	ecrease in
		Number of	Number of		Number of
		Shares Held	Shares	Shares	Shares
		Shares field	Pledged	Held	Pledged
Chairman	Wen-Chih, Lin (Note 1)	2,020,531	2,342,000	640,000	-
Director and Group President	Fang-Chu, Liao (Note1)	1,452,783	-	113,000	-
Director and Executive Vice President	Chih-Cheng, Liao	61,361	-	-	-
Independent Director	Kun-Hsien, Chang	-	-	-	-
Independent Director	Ai-Chi, Hsu	-	-	-	-
Independent Director	Jing-Huang, Huang	-	-	-	-
Independent Director	Chun-An,Li	-	-	-	-
Independent Director	Jun-Ming, Wu	-	-	-	-
Group CFO	Chen-Hsiang, Fan	40,300	-	-	-
Group Audit Associate Manager	Chia-Jung, Shen (Note 2)	10,042	-	-	-
Group Audit Assistant Vice President	Yu-Fan Chou (Note 3)	-	-	-	-
Sales Vice President	Ming- Hsien, Chen	52,702	-	-	-
Production Vice	Xu-Ming,	3,927	_	_	_
President in China	Huang (Note 4)	(3,000)			
Executive Vice President in Cambodia	Wen-Kuang,Lin	112,073	-	-	-

Note 1: Directly or indirectly held by individuals and foreign financial holding company.

- (2) Information on equity transfer: The Company's directors, managerial officers, and shareholders with a shareholding ratio of 10% or more did not engage in equity transfer.
- (3) Information on equity pledge: The Company did not engage in equity pledge with a related party.

Note 2: Group Audit Associate Manager Chia-Jung, Shen was appointed as Chief Internal Auditor upon the Board of Directors' resolution on August 6, 2020.

Note 3: Group Audit Assistant Vice President Yu-Fan Chou left office on June 30, 2020.

Note 4: Shares directly held by Jimmy Huang through the custodial account used by CTBC Bank.

## 9. Relationship between Top Ten Shareholders who Is a Related Party, Spouse or Second Degree of Kinship

March 30, 2021; Unit: Share, %

	1		1		·		Wiaicii 50, 2021		•
Name	Shares Held Personally		Shares Currently Held by Spouse and Minor		Total Shares the Name of		Title or Name and Relationship of Top Ten Shareholders who Are Related Parties, Spouses, or Relatives within the Second Degree of Kinship		Re mar k
	Number of Shares	Percent age	Number of Shares	Perce ntage	Number of Shares	Percent age	Name	Relationship	
Custodial Account (LASPORTIVA INT'L CO., LTD.) Used by CTBC Bank (Note 1) Representative: Wen-Chih, Lin	23,846,151	12.81	23,218,801	12.47	-	_	Custodial account (MEINDL INT'L CO., LTD.) used by CTBC Bank	Spouse	-
			(Note 2)				Wen-Chih, Lin	Same as representative	-
							Xue-Qing, Lin	Within second degree of kinship	-
Custodial Account (MEINDLINT'L CO., LTD.) Used by CTBC	21,420,465	11.50	28,187,192 (Note 3)	15.14	-	-	Custodial account (LASPORTIV A INT'L CO., LTD.) used by CTBC Bank	Spouse	-
Bank (Note1) Representative:							Wen-Chih, Lin	Spouse	-
Fang-Chu, Liao							Xue-Qing, Lin	Within second degree of kinship	-
Fubon Life Insurance Co., Ltd.	15,473,964	8.31	-	-	-	-	-	-	-
							Custodial account (MEINDL INT'L CO., LTD.) used by CTBC	Spouse	-
Wen-Chih, Lin	4,341,041	2.33	23,218,801 (Note 2)	12.47	23,846,151	12.81	Custodial account (LASPORTIV A INT'L CO., LTD.) used by CTBC Bank	representative	-
							Xue-Qing, Lin	Within second degree of kinship	-
Wei-Chieh, Huang	4,290,894	2.30	-	-	-	-	-	-	-

Name	Shares Held Personally		Shares Currently Held by Spouse and Minor		Total Shares Held in the Name of Others		Title or Name and Relationship of Top Ten Shareholders who Are Related Parties, Spouses, or Relatives within the Second Degree of Kinship		Re mar k
	Number of Shares	Percent age	Number of Shares	Perce ntage	Number of Shares	Percent age	Name	Relationship	
Custodial Account (Morgan Stanley & Co. International Limited) Used by HSBC	4,088,442	2.20	-	-	-	-	-	-	-
Custodial Account Held through Man-Sang ,Yu Used by CTBC Bank (Note 4)	3,874,469	2.08	-	-	-	-	-	-	-
	3,576,787	' 1.92		-			Custodial account (LASPORTIV A INT'L CO., LTD.) used by CTBC Bank	Within second degree of kinship	-
Xue-Qing, Lin			-		-	-	Custodial account (MEINDL INT'L CO., LTD.) used by CTBC Bank	Within second degree of kinship	-
							Wen-Chih, Lin	Within second degree of kinship	-
Public Service Pension Fund Management Board	3,200,279	1.72	-	-	-	-	-	-	-
Custodial Account (Yong Yang International) Used by CTBC Bank	3,003,772	1.61	-	-	- d Fong Chu	-	-	-	-

Note 1: Shares are held indirectly through Wen-Chih, Lin and Fang-Chu, Liao.

Note 2: Personal shares held by the spouse Fang-Chu, Liao and those held indirectly through the custodial account (MEINDL INT'L CO., LTD.) used by CTBC Bank.

Note 3: Shares are indirectly held through spouse Wen-Chih, Lin and the custodial account (LASPORTIVA INT'L CO., LTD.) used by CTBC Bank.

Note 4: Shares are directly held through Man-Sang, Yu.

# 10. Number of Shares Held by the Company, Its Directors, Supervisors, Managerial Officers and Directly or Indirectly Controlled Undertakings in the Same Invested Companies, and the Consolidated Shareholding Ratio

December 31, 2020; Unit: Thousand shares, %

			1		; Unit: Thousan	i shares, 70	
			Investme				
			Direct	ors,			
			Supervi	sors,			
	Investmen	ts of the	Manager	rs and	Total Invo	tmanta	
Deinvested Commony (Note 1)	Comp	any	Directl	y or	Total Investments		
Reinvested Company (Note 1)	_		Indire	ctly			
			Contro	lled			
			Busine	sses			
	Number of	Percenta	Number of	Percent	Number of	Percenta	
	Shares	ge	Shares	age	Shares	ge	
Capital Concord Enterprises	1,733,000	100%	_	-	1,733,000	100%	
Limited							
Fujian Sunshine Footwear Co.,	_	_	_	_	_	100%	
Ltd. (Note 2)						10070	
Hubei Sunsmile Footwear Co.,	_	_	_	_	_	100%	
Ltd. (Note 2)						10070	
Sunny Footwear Co., Ltd.	_	_	_	_	_	100%	
(Note 2)		_	_			10070	
Fulgent Sun Footwear Co., Ltd.				_		100%	
(Note 2)	<u>-</u>	-	-		<u>-</u>	10070	
Fujian Laya Outdoor Products				_		100%	
Co., Ltd. (Note 2)	-	_	_	_	<u>-</u>	10070	
Laya Outdoor Products Co., Ltd.	-	-	10,618	100%	10,618	100%	
Laya Max Trading Co., Ltd.						1000/	
(Note 2)	-	-	-	-	-	100%	
Fujian La Sportiva Co., Ltd.						C00/	
(Note 2)	-	-	-	-	-	60%	
Lin Wen Chih Sunbow						1000/	
Enterprises Co., Ltd.(Note 2)	-	-	-	-	-	100%	
Lin Wen Chih Sunstone Garment						01.070/	
Enterprises Co., Ltd. (Note 2)	-	-	-	-	-	91.27%	
Lin Wen Chih Sunlit Enterprises							
Co., Ltd.	_	_	_	-	_	100%	
(Note 2)							
NGOC HUNG Footwear Co.,						1000/	
Ltd. (Note 2)	-	-	-	-	-	100%	
` /		l	1			1	

Note 1: Investments are accounted for using the equity method.

Note 2: No shares are issued.

## **IV. Fundraising Status**

## 1. Capital and Shares

(1) Source of share capital

A. Formation of share capital

Unit: Thousand shares; NT\$1,000

	Issue		ved Share pital	Paid-ii	n Capital	I	Remark	
Date	Price (NT\$)	Number of Shares	Amount	Number of Shares	Amount	Source of Share Capital	Capital Increased by Assets Other than Cash	Other s
2009.11	10	150	1,500	150	1,500	150 shares of incorporation	-	-
2009.12	10	58,651	586,509	58,651	586,509	Issuance of 58,501 shares for acquisition of Capital Concord Enterprises Limited	The consideration of the shares is the net value of Capital Concord Enterprises Limited Hong Kong	-
2011.03	69.04	100,000	1,000,000	78,651	786,509	Issuance of 20,000 shares for acquisition of BVI	The consideration of the shares is the net value of BVI.	-
2011.08	62	120,000	1,200,000	86,516	865,159	increase by cash	-	-
2011.08	10	120,000	1,200,000	95,168	951,675	Issuance of 8,652 shares for capital increase by retained earning	-	-
2012.07	10	120,000	1,200,000	104,684	1,046,843	Issuance of 9,516 shares for capital increase by retained earning	-	-
2012.10	10	200,000	2,000,000	104,684	1,046,843	Increase in authorized capital	-	-
2012.10	25	200,000	2,000,000	118,642	1,186,423	Issuance of 13,958 shares for capital increase by cash	-	Note 1
2014.03	0	200,000	2,000,000	119,842	1,198,423	Issuance of 1,200 restricted employee shares	-	Note 2
2014.09	10	200,000	2,000,000	127,088	1,270,880	Cancellation of 24 restricted employee shares; conversion of domestic corporate bonds into 7,270 ordinary shares	-	Note 3
2014.12	10	200,000	2,000,000	129,343	1,293,433	Cancellation of 20 restricted employee shares; conversion of domestic corporate bonds into 2,275 ordinary shares	-	Note 4

	Issue		ved Share	Paid-ir	n Capital	I	Remark	
Date		Number of Shares	Amount	Number of Shares	Amount	Source of Share Capital	Capital Increased by Assets Other than Cash	Other s
2015.03	10	200,000	2,000,000	130,875	1,308,747	Cancellation of 88 restricted employee shares; conversion of domestic corporate bonds into 1,620 ordinary shares	-	Note 5
2015.06	10	200,000	2,000,000	132,542	1,325,420	Conversion of domestic corporate bonds into 1,667 ordinary shares	-	Note 6
2015.09	10	200,000	2,000,000	132,957	1,329,574	Cancellation of 31 restricted employee shares; conversion of domestic corporate bonds into 446 ordinary shares	-	Note 7
2015.12	10	200,000	2,000,000	132,698	1,326,983	Cancellation of 511 treasury stocks; cancellation of 6 restricted employee shares; conversion of domestic corporate bonds into 258 ordinary shares	-	Note 8
2016.03	10	200,000	2,000,000	132,891	1,328,911	Cancellation of 9 restricted employee shares; conversion of domestic corporate bonds into 202 ordinary shares	-	Note 9
2016.06	10	200,000	2,000,000	133,365	1,333,654	Cancellation of 2 restricted employee shares; conversion of domestic corporate bonds into 476 ordinary shares	-	Note 10
2016.08	43	200,000	2,000,000	137,365	1,373,654	Issuance of 4,000 shares for capital increase by cash	-	Note 11
2016.09	10	200,000	2,000,000	137,471	1,374,718	Conversion of domestic corporate bonds into 106 ordinary shares	-	Note 12
2016.12	10	200,000	2,000,000	138,095	1,380,954	Cancellation of 6 restricted employee shares; conversion of domestic corporate bonds into 630 ordinary	-	Note 13

	Issue	^ ^	ved Share	Paid-ii	n Capital	I	Remark	
Date		Number of Shares	Amount	Number of Shares	Amount	Source of Share Capital	Capital Increased by Assets Other than Cash	Other s
2017.03	10	200,000	2,000,000	138,455	1,384,555	Conversion of domestic corporate bonds into 364 ordinary shares; cancellation of 4 restricted employee shares	-	Note 14
2017.06	10	200,000	2,000,000	143,492	1,434,929	Conversion of domestic corporate bonds into 5,038 ordinary shares	-	Note
2017.09	10	200,000	2,000,000	146,108	1,461,081	Conversion of domestic corporate bonds into 2,615 ordinary shares	-	Note 16
2017.12	10	200,000	2,000,000	146,197	1,461,973	Conversion of domestic corporate bonds into 89 ordinary shares	-	Note
2018.03	10	200,000	2,000,000	146,255	1,462,550	Conversion of domestic corporate bonds into 58 ordinary shares	-	Note 18
2018.06	10	200,000	2,000,000	146,274	1,462,735	Conversion of domestic corporate bonds into 19 ordinary shares	-	Note 19
2019.01	10	200,000	2,000,000	152,274	1,522,735	Issuance of 6,000 shares for capital increase by cash	-	Note 20
2019.03	10	200,000	2,000,000	158,992	1,589,915	Conversion of domestic corporate bonds into 6,718 ordinary shares	-	Note 21
2019.06	10	200,000	2,000,000	162,225	1,622,246	Conversion of domestic corporate bonds into 3,233 ordinary shares	-	Note 22
2019.09	10	200,000	2,000,000	171,339	1,713,395	Conversion of domestic corporate bonds into 9,115 ordinary shares	-	Note 23
2019.12	10	200,000	2,000,000	174,757	1,747,566	Conversion of domestic corporate bonds into 3,417 ordinary shares	-	Note 24
2020.03	10	200,000	2,000,000	175,111	1,751,113	Conversion of domestic corporate bonds into 354 ordinary shares	-	Note 25
2020.06	10	300,000	3,000,000	175,162	1,751,620	Conversion of domestic corporate	-	Note 26

Issue		Approved Share Capital		Paid-ii	n Capital	Remark			
Date	Price (NT\$)	Number of Shares	Amount	Number of Shares	Amount	Source of Share Capital	Capital Increased by Assets Other than Cash	Other s	
						bonds into 51 ordinary shares			
2020.09	10	300,000	3,000,000	176,185	1,761,846	Conversion of domestic corporate bonds into 1,023 ordinary shares	-	Note 27	
2020.10	10	300,000	3,000,000	186,185		Issuance of 10,000 shares for capital increase by cash	-	Note 28	
2020.12	10	300,000	3,000,000	186,195	1,861,950	Conversion of domestic corporate bonds into 10 ordinary shares	-	Note 29	

- Note 1: Approved by Jin-Guan-Zheng-Fa-Zi No. 1010039431 dated September 13, 2012.
- Note 2: Approved by Jin-Guan-Zheng-Fa-Zi No. 1020025982 dated July 4, 2013.
- Note 3: Cancellation of restricted employee shares: Approved by Tai-Zheng-Shang-Er-Zi No. 1030021486 dated October 16, 2014.

Conversion of domestic corporate bonds into ordinary shares: Approved by Tai-Zheng-Shang-Er-Zi No. 1030020911 dated October 8, 2014.

Note 4: Cancellation of restricted employee shares: Approved by Tai-Zheng-Shang-Er-Zi No. 1040000619 dated January 14, 2015.

Conversion of domestic corporate bonds into ordinary shares: Approved by Tai-Zheng-Shang-Er-Zi No. 1040000350 dated January 9, 2015.

Note 5: Cancellation of restricted employee shares: Approved by Tai-Zheng-Shang-Er-Zi No. 1040006969 dated April 17, 2015.

Conversion of domestic corporate bonds into ordinary shares: Approved by Tai-Zheng-Shang-Er-Zi No. 1040006071 dated April 8, 2015.

Note 6: Conversion of domestic corporate bonds into ordinary shares: Approved by Tai-Zheng-Shang-Er-Zi No. 10400134821 dated July 9, 2015.

Note 7: Cancellation of restricted employee shares: Approved by Tai-Zheng-Shang-Er-Zi No. 10400209671 dated October 14, 2015.

Conversion of domestic corporate bonds into ordinary shares: Approved by Tai-Zheng-Shang-Er-Zi No.10400206061 dated October 7, 2015.

Note 8: Cancellation of treasury stocks: Approved by Tai-Zheng-Shang-Er-Zi No. 10400235951 dated November 18, 2015.

Cancellation of restricted employee shares: Approved by Taiwan Stock Exchange Corporation on January 8, 2016.

Conversion of domestic corporate bonds into ordinary shares: Approved by Taiwan Stock Exchange Corporation on January 6, 2016.

Note 9: Cancellation of restricted employee shares: Approved by Taiwan Stock Exchange Corporation on April 12, 2016.

Conversion of domestic corporate bonds into ordinary shares: Approved by Taiwan Stock Exchange Corporation on April 7, 2016.

Note 10: Cancellation of restricted employee shares: Approved by Taiwan Stock Exchange Corporation on July 7, 2016.

Conversion of domestic corporate bonds into ordinary shares: Approved by Taiwan Stock Exchange Corporation on July 1, 2016.

- Note 11: Approved by Jin-Guan-Zheng-Fa-Zi No. 1050009991 dated April 12, 2016.
- Note 12: Conversion of domestic corporate bonds into ordinary shares: Approved by Taiwan Stock Exchange Corporation on October 4, 2016.
- Note 13: Cancellation of restricted employee shares: Approved by Taiwan Stock Exchange Corporation on January 13, 2017.

Conversion of domestic corporate bonds into ordinary shares: Approved by Taiwan Stock Exchange Corporation on January 6, 2017.

- First conversion of the third domestic corporate bonds into ordinary shares: Approved by Taiwan Stock Exchange Corporation on December 30, 2016.
- Note 14: Conversion of domestic corporate bonds into ordinary shares: Approved by Taiwan Stock Exchange Corporation on April 6, 2017.

  Cancellation of restricted employee shares: Approved by Taiwan Stock Exchange Corporation on April 14, 2017.
- Note 15: Conversion of domestic corporate bonds into ordinary shares: Approved by Taiwan Stock Exchange Corporation on July 7, 2017.
- Note 16: Conversion of domestic corporate bonds into ordinary shares: Approved by Taiwan Stock Exchange Corporation on October 6, 2017.
- Note 17: Conversion of domestic corporate bonds into ordinary shares: Approved by Taiwan Stock Exchange Corporation on January 5, 2018.
- Note 18: Conversion of domestic corporate bonds into ordinary shares: Approved by Taiwan Stock Exchange Corporation on April 12, 2018.
- Note 19: Conversion of domestic corporate bonds into ordinary shares: Approved by Taiwan Stock Exchange Corporation on July 5, 2018.
- Note 20: Approved by Jin-Guan-Zheng-Fa-Zi No. 1070332916 dated September 7, 2018.
- Note 21: Conversion of domestic corporate bonds into ordinary shares: Approved by Taiwan Stock Exchange Corporation on April 8, 2019.
- Note 22: Conversion of domestic corporate bonds into ordinary shares: Approved by Taiwan Stock Exchange Corporation on July 2, 2019.
- Note 23: Conversion of domestic corporate bonds into ordinary shares: Approved by Taiwan Stock Exchange Corporation on October 8, 2019.
- Note 24: Conversion of domestic corporate bonds into ordinary shares: Approved by Taiwan Stock Exchange Corporation on January 7, 2020.
- Note 25: Conversion of domestic corporate bonds into ordinary shares: Approved by Taiwan Stock Exchange Corporation on April 8, 2020.
- Note 26: Conversion of domestic corporate bonds into ordinary shares: Approved by Taiwan Stock Exchange Corporation on July 8, 2020.
- Note 27: Conversion of domestic corporate bonds into ordinary shares: Approved by Taiwan Stock Exchange Corporation on October 8, 2020.
- Note 28: Approved by Jin-Guan-Zheng-Fa-Zi No. 1090345473 dated June 9, 2020.
- Note 29: Conversion of domestic corporate bonds into ordinary shares: Approved by Taiwan Stock Exchange Corporation on January 7, 2021.

#### B. Type of shares

As of March 30, 2021; Unit: Thousand shares

Type of		Approved Sha	re Capital			
Type of Shares	Outstanding Shares	Treasury Shares	Unissued Shares	Total	Remark	
Ordinary Shares	185,535	660	113,805	300,000	-	

#### (2) Shareholder structure

As of March 30, 2021

Shareholder Structure Quantity		Financial Institutions	Other Corporations	Foreign Institutions and Natural Persons	Individuals	Treasury Shares	Mainland China Investme nts	Total
Number of Persons	-	18	74	101	5,584	1	2	5,780
Number of Shares	-	20,526,640	20,751,766	72,835,175	71,292,542	660,000	128,915	186,195,038
Shareholding Ratio (%)	-	11.02	11.15	39.12	38.29	0.35	0.07	100.00

#### (3) Dispersion of equity ownership

As of March 30, 2021; Unit: Share, %, NT\$10/share

Class of Sharahalding	Number of	Number of Shares   Shareholdi	
Class of Shareholding	Shareholders	Held	Ratio
1~999	1,379	182,171	0.10
1,000~5,000	3,337	6,093,494	3.27
5,001~10,000	409	3,001,668	1.61
10,001~15,000	165	2,008,452	1.08
15,001~20,000	82	1,453,542	0.78
20,001~30,000	91	2,270,603	1.22
30,001~40,000	58	2,010,800	1.08
40,001~50,000	35	1,569,622	0.84
50,001~100,000	79	5,262,017	2.83
100,001~200,000	51	7,442,361	4.00
200,001~400,000	33	9,848,677	5.29
400,001~600,000	13	6,358,411	3.41
600,001~800,000	8	5,420,411	2.91
800,001~1,000,000	7	6,165,209	3.31
More than 1,000,001	33	127,107,600	68.27
Total	5,780	186,195,038	100.00

(4) List of major shareholders: name of top ten shareholders or those with shareholding ratio of 5% or more, number of shares held, and shareholding ratio

March 30, 2021; Unit: Share, %

Name of Major Shareholder	Number of Shares Held	Shareholding Ratio
Custodial Account (LASPORTIVA INT'L CO., LTD.) Used by CTBC Bank (Note 1)	23,846,151	12.81
Custodial Account (MEINDL INT'L CO., LTD.) Used by CTBC Bank (Note 1)	21,420,465	11.50
Fubon Life Insurance Co., Ltd.	15,473,964	8.31
Wen Chih, Lin	4,341,041	2.33
Wei-Chieh, Huang	4,290,894	2.30
Custodial Account (Morgan Stanley & Co. International Limited) Used by HSBC	4,088,442	2.20
Custodial Account Held through Man-Sang Yu Used by CTBC Bank (Note 2)	3,874,469	2.08
Xue-Qing, Lin	3,576,787	1.92
Public Service Pension Fund Management Board	3,200,279	1.72
Custodial Account (Yong Yang International) Used by CTBC Bank	3,003,772	1.61
Total	87,116,264	46.78

Note 1: Shares are held indirectly through Wen-Chih, Lin and Fang-Chu, Liao.

Note 2: Shares are directly held through Man-Sang Yu.

(5) Market price per share, net value per share, earnings per share, dividends per share, and related information over the past two years

Item		Year	2019	2020	As of March 31, 2021
Market	Highest		139.50	154.50	122.50
Price per	Lowest		46.15	63.50	101.00
Share	Average		84.30	110.51	112.56
Net Value	Before Dis	stribution	47.09	45.67	-
per Share	After Dist	ribution	41.58	43.97 (Note)	-
	Weighted Average Shares (in Thousands)		163,819	177,369	-
Earnings per Share	Earnings per Share	Before Adjustment	7.81	5.06	-
		After Adjustment	7.81	5.06	-
	Cash Dividends		5.52	3.80 (Note)	-
	Stock Dividends	1	-	1	-
Dividends per Share	Dividends	-	-	-	-
per snare	Accumulated Undistributed Dividends		-	1.70	-
D - 4	Price/Earn	ings Ratio	10.79	21.84	-
Return on	Price/Divi	dend Ratio	15.27	29.08 (Note)	
Investment	Cash Divid	dend Yield	6.55%	3.44% (Note)	-

Note: Dividends for the second half of 2020 as resolved by the Board of Directors on February 26, 2021 are included.

#### (6) Dividend policy and its implementation

#### A. Dividend policy stipulated in the Articles of Incorporation

According to Article 34.1 of the Company's Articles of Incorporation, the Company shall distribute dividends as follows: According to the Company Act of Cayman Islands and the Articles of Incorporation, the Company may distribute dividends of shares issued or other dividends based on the distribution of earnings resolved by the Board of Directors and in the shareholders' meeting unless rights attached to shares are otherwise stipulated; the Company may pay such dividends or other dividends using legally available funds. As the industry is deeply affected by the consumer market and economy, it is impossible to distinguish the Company's growth stage; thus, at the end of the accounting period, the Board of Directors shall draw up a proposal for the distribution of earnings as follows: (i) The Company shall first set aside net income for offsets, and shall set aside 10% of the remainder for legal capital reserve until the accumulated legal capital reserve is equivalent to the Company's total capital; (ii) the Company shall appropriate special capital reserve according to the regulations of publicly listed companies or the regulator's requirements; (iii) the Company may appropriate up to 3% of the remainder for directors' remuneration and up to 3% of the remainder for bonuses of employees of the Company and its affiliated companies; (iv) the Company may

distribute the remainder to shareholders in the form of cash or stock dividends, in a combination of cash and stock dividends, or in the form of bonuses (the representative shareholder will pay the unissued shares for distribution using the remainder; such shares will be recognized paid and distributed to shareholders according to the shareholding ratio) according to the Company Act of Cayman Islands and the regulations of publicly listed companies after considering financial, business, and operational factors. The dividends distributed to shareholders shall not be less than 20% of the remainder after deducting the preceding two items; in particular, cash dividends shall not be less than 20% of all dividends in the year. Cash dividends are distributed to a round number. A sum of cash dividends less than NT\$1 shall be recognized as other revenue. When the Company distributes earnings in the form of stock in accordance with this article, it shall be subject to a supermajority resolution in the shareholders' meeting; for the distribution of cash dividends, it shall be resolved by the Board of Directors.

According to Article 34.1.1 of the Articles of Incorporation, the Company may distribute earnings after the end of each semi-fiscal year. The earnings distribution proposal for the first half of the year, together with the business report and financial statements, shall be submitted to the Audit Committee for review and then to the Board of Directors for a resolution. When the Company distributes earnings in accordance with the provisions of the preceding paragraph, it shall first withdraw taxes to make up for previous years' losses first, and shall then set aside legal reserve unless legal reserve has reached the Company's paid-in capital. When the Company distributes earnings in the form of stock in accordance with this article, it shall be subject to a supermajority resolution in the shareholders' meeting; for the distribution of cash dividends, it shall be resolved by the Board of Directors. Such earnings to be distributed by the Company shall be based on the financial statements audited or reviewed by the CPAs.

#### B. Proposed distribution of dividend at the shareholders' meeting:

Unit: NT\$

Period	Date of Approval	Date of Distribution	Cash Dividends/ Share	Total Earnings Distributed
1st Half of 2020	December 28, 2020	April 8, 2021	2.10	389,623,580
2nd Half of 2020	February 26, 2021	(Note)	1.70	315,409,565

Note: The date of distribution shall be determined by the Chairman authorized by the Board of Directors and will be announced separately.

- (7) Effect of stock dividend distribution proposed at the shareholders' meeting on the Company's business performance and earnings per share: Not applicable.
- (8) Remuneration to employees and directors and supervisors: (The Company has no supervisor)
  - A.Percentage or scope of remuneration to employees, directors and supervisors specified in the Company's Articles of Incorporation: Please refer to (6) A. Dividend policy stipulated in the Articles of Incorporation.
  - B.The basis for estimating the amount of employees, directors, and supervisors' remuneration, for calculating the number of shares to be distributed as employees'

remuneration, and the accounting treatment of the discrepancy, if any, between the actual distributed amount and the estimated figure, for the current period:

- (A) In case of major changes in the amount of distribution resolved by the Board of Directors at the end of a year, the annual expense estimated shall be adjusted according to such changes. In case of changes in the amount at the date of resolution at the shareholders' meeting, the amount shall be adjusted in the year of resolution according to the changes in accounting estimates.
- (B) If the shareholders' meeting resolves to distribute employees' bonuses in the form of stock, the number of share bonuses is determined based on the amount of bonuses divided by the stock market value; the stock market value is determined based on the closing price a day prior to the shareholders' meeting (after considering the impact of ex-dividend and ex-rights).
- C. Status of remuneration distribution as approved by the Board of Directors:
  - (A) Remuneration distributed to employees, directors, and supervisors in the form of cash or stock:
    - On February 26, 2021, the Board of Directors proposed distributing NT\$10,000,000 to employees and directors for 2020, respectively, which were the same as the estimates in the financial statements for 2020.
  - (B) Ratio of employees' remuneration in the form of stock to the sum of net profit in the consolidated financial statements and total employees' remuneration: Not applicable.
- D. Actual distribution of remuneration for employees, directors, and supervisors (including the number, sum, and price of shares distributed), and where there were discrepancies with the recognized remuneration for employees, directors, and supervisors, the sum, cause, and treatment of the discrepancy shall be described:

On March 9, 2020, the shareholder's meeting resolved to distribute NT\$10,000,000 to employees and directors for 2019, respectively. Employees' remuneration and directors' remuneration distributed based on the resolution at the shareholders' meeting were the same as the amounts recognized in the financial statements for 2019.

#### (9) Repurchase of the Company's shares:

Shares repurchased by the Company in 2020 are as follows:

April 22, 2020

Item	3rd Repurchase of Treasury Shares
Purpose of Repurchase	Transfer to employees
Period of Shares Repurchased	March 30, 2020 ~ April 22, 2020
Range of Price	NT\$55~NT\$150
Average Price per Buyback Share	NT\$87.25
Type and Quality of Shares Already Bought Back	Common stock, 660,000 shares
Total Amount of Shares Purchased	NT\$57,583,000
Quantity Purchased to Scheduled Buyback Quantity (%)	66%
Number of Shares	
Voided/Transferred	-

Item	3rd Repurchase of Treasury Shares
Accumulated Number of Company Shares Held	660,000 Shares
Ratio of Total Accumulated	
Company Shares Held to Total	0.38%
Shares Issued (%)	

## 2. Issuance of Corporate Bonds

### (1) Outstanding or pending corporate bonds

Type of Corporate Bond	5th Unsecured Convertible Corporate Bonds within the Republic of China
Date of Issuance (Placement)	August 17, 2020
Par Value	NT\$100,000
Place of Issuance and Transaction	Taipei Exchange
Issuing Price	NT\$106,550
Sum	NT\$500,000,000
Interest	Coupon rate: 0%
Term	3 years, mature on August 17, 2023
Guarantor	Not applicable
Trustee	Trust Department, Taipei Fubon Commercial Bank Co., Ltd.
Underwriter	IBF Securities
Certified Attorney	Attorney Yo-Liang Chen, Jheding International Law Offices
Certified Public	PwC Taiwan
Accountant	CPAs Shu-Hua Hung and Yu-Chuan Wang
Repayment Method	The corporate bonds shall be redeemed by cash at the face value upon maturity except they are converted into ordinary shares of the Company according to Article 14 of these Regulations, put according to Article 23 of these Regulations, recalled in advance according to Article 22 of these Regulations, or repurchased for cancellation by the securities dealer.
Unredeemed Capital	NT\$500,000,000 (as of April 16, 2021)
Provisions for	According to Article 22 of the Regulations Governing Issuance and Conversion of Corporate Bonds, from the day following 3 months after issuance to the 40th day prior to maturity, if (1) the closing price of the Company's ordinary shares exceeds the conversion price of the Company's convertible corporate bonds by 30%, the Company may redeem the bonds within 30 business days after the above period, or (2) if the balance of convertible corporate bonds outstanding is less than 10% of the original total face value, the Company may redeem the bonds by cash at any time after the above period.

Type of Corporate Bond		5th Unsecured Convertible Corporate Bonds within the Republic of China
Limiting Provisions		None
Name Agency	of Credit Rating y, Rating Date and rate Bond Ratings	Not applicable
Other Rights	Amount of Common Shares Already Converted (Swapped or Warranted) and Overseas Depository Receipts or Other Securities as of the Printing Date of the Annual Report	
	Issuance and Conversion (Swap or Subscription) Methods	Please refer to the Company's Regulations Governing the Issuance and Conversion of the 5th Unsecured Convertible Corporate Bonds within the Republic of China.
Effects That the Measures for Issuance and Conversion, Trade, or Warrants May Have on the Potential Dilution of Equity and Current Shareholders' Equity.		Currently, 186,195,000 shares have been issued at the conversion price of NT\$107.80 per share. A total of 5,000 copies were unconverted as of April 16, 2021. If the balance of the convertible corporate bonds outstanding is converted into ordinary shares in full, 4,638,000 shares will increase with a dilution ratio of 2.50%, showing a limited effect on current shareholders' equity.
Name of the Commissioned Custodian of Exchangeable Underlying		None

#### (2) Information on convertible bonds

Unit: NT\$

Type of Corporate Bond			e Corporate Bonds within the c of China
Year Item		2020	As of April 16, 2021
	Highest	130.00	130.00
Market Price	Lowest	113.70	129.20
	Average	125.72	129.97
		2020.08.17~10.04:112.00	2021.01.01~03.10:109.90
		2020.10.05~12.31:109.90	2021.03.11~04.16:107.80
		(Note 1)	(Note 2)

Conversion Price at the	
Date of Issuance	Issued on August 17, 2020, with the conversion price of
(Placement) and During	NT\$112.0 at the time of issuance.
Issuance	
Method For Exercising	Issuance of new shares
Conversion Obligations	issuance of new snares

Note 1: The conversion price was adjusted due to ex-dividends.

Note 2: The conversion price was adjusted due to capital increase by cash.

- 3. Preferred Stocks: None.
- 4. Overseas Depository Receipts: None.
- 5. Employee Stock Warrants: None.
- 6. New Restricted Employee Shares: None.
- 7. Issuance of New Shares in Connection with the Merger or Acquisition of Other Companies: None.
- 8. Implementation of Fund Application Plans: The Company has no uncompleted public issue or private placement of securities or corporate bonds, or such issues and placements that were completed in the most recent three fiscal years but have not yet fully yielded the planned benefits.

#### V. Operational Highlights

#### 1. Business Activities

#### (1) Scope of business

#### A. Main content of the business

The Company mainly specializes in the OEM production, sale, and distribution of shoes.

#### B. Proportion of business of main product (service) items

Unit: NT\$1,000, %

Main	2019		2020	
Product	Amount	%	Amount	%
Shoes	12,723,406	99.07	11,241,355	99.08
Others (Note)	119,119	0.93	104,286	0.92
Total	12,842,525	100.00	11,345,641	100.00

Note: Others include the agent sale of shoe materials, garment, and sports/leisure outdoor supplies.

#### C. Current product (service) items

The Company produces products suitable for jogging, hiking, mountain climbing, and sports activities.

#### D. New products (services) to be developed

The Company's product development team serves more than 40 world-renowned brands. Our shoe materials combine customers' design concept and are functional, such as water-proof, breathable, anti-slip, wear-resistant, and conductive and heat storage. Our development department develops outsoles and finds the best structure to offer high value-added shoes that meet various consumers' needs. Our functional shoes, such as GORE-TEX shoes, anti-slip boots, conductive work shoes, heat storage shoes, and iron work shoes, have delivered outstanding results, and the products developed with our customers have been awarded the best outdoor shoes in Europe.

The Company will keep track of changes in the shoe market, continue to learn and innovate, and develop a variety of recycled, reusable shoe materials as well as maintain good relationship with suppliers, so as to offer new products every year in the future. The Company's product development team has set up the technology research and development task force, the automated and semi-automated machine development task force, and the sole research and development task force to continuously improve the Company's competitiveness in the footwear industry.

#### (2) Industry status

The footwear industry is labor intensive. The global shoe manufacturing center has gone through many transfers with the cost of manufacture. The shoe manufacturing center has shifted from Italy and Spain to Japan, Taiwan, and South Korea in 1980s. In 1990s, the global OEM center for sports shoes has shifted to China, Indonesia, and Vietnam. Starting from 1996, China has become the world's largest producer and exporter of footwear products. Taiwanese manufacturers have transformed themselves into a design and development center of shoe types and materials and a raw material/material procurement center that produces high value-added shoe types and supports overseas production. As of today, Asian countries, including China, Vietnam, India, Indonesia, and Thailand, provide more

than 90% of global footwear products, making them the main production center of the footwear industry.

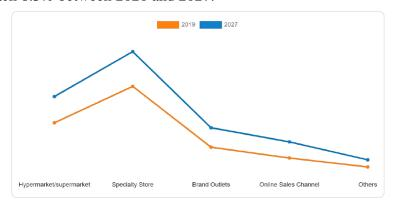
On the contrary, taking advantage of international trends and branding capacity, European and American shoe manufacturers focus on product design and development and commission Chinese manufacturers to produce shoes as OEMs and sell the shoes through their marketing network. European and American shoe manufacturers prioritize brand management and focus on value addition and marketing, so as to control the market and economic benefits.

#### A. Current situation and development

#### (A) Overview of global shoe market

Shoes are one of the necessities in livelihood, which consumption quantity and amount show upward growing trend as population grows as well as fluctuates with the global fashion trends and macroeconomic environment. According to Statista, the total consumption for global shoe market in 2018 reached US\$416 billion and it is estimated that the global shoe market will present 10% growth rate between 2018 and 2023. Particularly among the various shoe categories, sportswear is becoming the category with most potential growth. It is estimated that the total consumption will reach US\$89 billion by 2023, with a growth rate of 46%. It is mainly because of the popular trend in sports and health concepts, which drives sports related shoe products to grow in consumers of all ages.

Additionally according to the global shoe report released by Transparency Market Research, the primary shoe consumer market is divided into five regions, including North America, Latin America, Middle East and Africa, Asia Pacific, and Europe. Asia Pacific becomes the main consumer market, due to the consumption capacity boosted by urbanization and the influence from fashion trends in Europe and America. Moreover, advantage of vast population in China and India contribute to the accessing portal for brand shoe industries. With regards to marketing channel, apart from the existing physical store channel, the rise of e-commerce also changes the consumer habits for shopping. It is estimated that the online sales compound annual growth rate for shoes will reach 8.3% between 2020 and 2027.



Source: Allied Market Research (Foot Wear Market by Type: Global Opportunity Analysis and Industry Forecast, 2020-2027)

#### (B) Development of the shoe market in China

As mentioned above, China has become the world's largest shoe manufacturer. With the increase in the population and average income per person,

the consumer market in China has expanded rapidly over the past few years. The changing population structure and increasing disposable income per person mean the increase in spending power of Chinese consumers, which promotes the development of the retail industry; this has turned export-oriented economy into consumer-oriented economy and increased the footwear consumption and demand for high-end shoes. According to Euromonitor's market survey, Chinese footwear sales reached RMB435.2 billion in 2019. By 2024, the scale is expected to reach RMB563.2 billion, as shown in the table below.

Footwear Sales in China, 2015-2019 (RMB million)

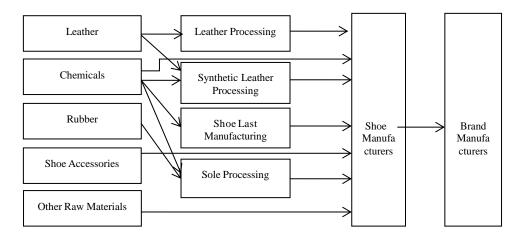
	2015	2016	2017	2018	2019
Children's shoes	43,978.4	48,244.3	53,165.2	58,356.3	63,024.8
Men's shoes	131,081.5	136,586.9	144,195.0	156,062.3	165,426.0
Women's shoes	178,954.6	177,165.1	184,503.6	196,877.2	206,721.1
Total	354,014.5	361,996.2	381,863.7	411,295.8	435,171.9

Source: Euromonitor International

The shoe manufacturers in China are currently concentrated in the following four areas: (1) Guangzhou and Dongguan, which produce mid-end and high-end sports shoes and outdoor shoes; (2) Wenzhou and Taizhou, which produce affordable shoes; (3) Chongqing and Chengdu, which produce women's shoes; (4) Fujian, Quanzhou, and Jinjiang, which produce sports shoes. In recent years, demand for sports shoes, outdoor shoes, trendy shoes, and affordable shoes have increased. Many shoe manufacturers have started to improve their capacity for technological innovation and apply flexible manufacturing technology and 3D design to personalized products. This will promote the development of trendy, quality, and affordable shoes in China. As the footwear industry is cost-sensitive, the production base is located at places with low cost instead of major consumer markets. Currently, Chinese show manufacturers have encountered difficulties, such as increases in wages under the Labor Contract Law, rental, and living standards, resulting in less room for profit. In view of this, Chinese shoe manufacturers have moved their production lines to countries with advantageous labor cost, local government's support, and preferential duty, such as Vietnam, Indonesia, Cambodia, and India.

#### B. Correlation between upstream, midstream and downstream industries

As an OEM supplier of professional shoes, the Company's upstream industries supply raw materials (e.g., rubber and leather), chemicals (e.g., adipic acid), and accessories (e.g., shoelaces). Midstream industries, such as OEMs and ODMs, make products and deliver them to downstream industries, such as brand manufacturers, for sale. The correlation between upstream, midstream, and downstream industries is as follows:



Correlation between Upstream, Midstream and Downstream Source: Industrial Development Bureau, Ministry of Economic Affairs

#### C. Various product trends

#### (A) Green industry and production of environmentally friendly technology

For global shoe manufacturers, the most important issue is how to use materials and make shoes in line with the concept of environmental protection. Many countries have started to legislate against new environmental issues. Recycling and reuse of industrial waste and restriction against production and use of chemicals are also included in legislation. To comply with regulations pertaining to environmental protection, shoe manufacturers must take countermeasures to develop new technologies and skills, such as using new or more expensive materials for chemicals. The Company will reconfigure the manufacturing process to meet the limit of solvents, especially sole bonding and synthetic coating. Surface treatment technology will improve the performance of adhesives, further solving surface bonding issues.

#### (B) Application of high performance shoe materials

In addition to environmentally-friendly shoe materials that comply with regulations pertaining to environmental protection, the shoe market also requires high-performance materials to meet consumers' requirements for quality, comfort, and health care. Genetic engineering will make animals more consistent and predictable. With the development of bioengineering, authentic artificial leather may be developed. It is expected that synthetic materials will increasingly replace natural leather. At present, the focus of leather development is to make greater use of leather materials and to facilitate closer cooperation between tanneries and shoe manufacturers.

#### (C) Development of product aiming at intelligent shoe type

As living standards continue to increase, the demand for quality and functionality of shoes continues to increase. As high-tech products of new generation, smart shoes provide basic protection, safety, and comfort. The world's sports population has increased year by year. People exercise more in the early morning and at night, leading to the increasing demand for safety shoes. The global footwear industry is actively seeking breakthroughs in improving nighttime identification of shoes to increase safety. It is necessary to establish a technology that develops efficient, safe and smart shoes.

According to the research of KingNet, a national online hospital, in an environment below 5°C, it can easily cause skin frostbite if there is no thermal measure. For cold region activists and diabetics who are not sensitive to temperature, the development of temperature-controlled smart shoes is very important. In addition, the introduction of a comfortable structure and functional materials improves the comfort, safety, and competitiveness of smart shoes, making sporting goods and consumers' life closely connected.

#### (D) Process aiming at fully automated progress

With the increasing efficiency and scale of the footwear industry, shoe manufacturers have introduced advanced technologies and scaled production lines. Due to the increasingly intense competition worldwide, manufacturers are urged to integrate all aspects of production operations and various resources, so as to increase their competitiveness. As the labor-intensive footwear industry encounters increasing labor cost and decreasing human resources, automation in the manufacturing process has become of great importance. Robotic arms and automation control systems are applied to highly repetitive, action-critical processes to stabilize the quality of shoes, improve productivity and production management, and reduce cost of manufacture.

#### D. Competitive situations

The brand shoes produced by the Company are world-renowned brands with high technology and added value. The Company remains competitive by working with world-renowned brands to develop and produce shoes. The Company maintains its competitiveness thanks to the following:

- (A) The Company has extended production lines of renowned sports shoes and functional outdoor shoes.
- (B) Different from the "mass production fewer types" and "popularity" of sports shoes, the "less production more types" and "functionality" of outdoor shoes remain the Company's niches in the stable growth of production and sales for many years. The Company distinguishes itself by mobility, flexibility, innovation, and speed.
- (C) With the vertically integrated business model, the Company responds to customers' requirements quickly and immediately develops a diversity of products with a small quantity.

The Company believes that, although the footwear market competition continues to be intense, the production advantages and business strategy will enable the Company to stand out in the industry.

#### (3) Overview of technologies and research and development

A. Research and development (R&D) expenses in the most recent fiscal year and as of the printing date of the Annual Report

Unit: NT\$1,000

Year Item	2019	2020
R&D Expenses	144,821	166,560
Consolidated Net Revenue	12,842,525	11,345,641
Ratio of R&D Expenses to Consolidated Net Revenue (%)	1.13	1.47

The important results of the Company's research and development of this year are as follows:

Process	Technology	Description
	Double-head wire drawing machine	Featuring visual recognition, automatic feeding, and constant temperature drying, the dual-head non-synchronous wire drawing machine increases efficiency by 1.5 times.
	PU filling machine	By controlling the parameters such as ISO and POLY material quantity and temperature, the PU filling machine enables quick mixing and pouring into the mold to complete the PU outsole. The shoe and outsole can be fitted at one time without multi-processing and gluing processes.
Modern Process	Energy-saving wrinkle remover	In response to the energy-saving trends, the induction wrinkle remover and hot air loop will not operate when there is no object in standby to save power and create a safe operating environment.
Technology	Automatic seamless fusing machine	There is no need to manually transport the high temperature mold to the cold-pressing shaping site. Cold and hot shaping is completed at one time without manual switch to deliver stable quality.
	Sew lock machine	Used for shoe upper seaming, the sew lock machine makes sewing denser, faster, and more effective.
	3D leather shaping machine	The 3D leather shaping machine is suitable for boots of any degree of warpage and size, with a better shaping effect, infrared positioning, handiness, quick heating and cooling, and improved efficiency.
	3D printing alignment along the strip	The natural rubber strips of vulcanized shoes are 3D printed and align the design lines of the upper to enhance the texture of the overall shoe.
	3D embroidery	3D embroidery creates a 3D effect on the overall upper design to enhance the vision of the shoes.
	Golf shoes	The upper is water-repellent with an ultra-light and durable midsole and a strong grip sole to reduce the risk and improve the comfort of the golf shoes.
Product Craft	TNF Summit SA/FA	Summit is the most professional and high-end series of TNF. It is optimized for its waterproof, lightweight and warmth-keeping functions. Self-made Light Bound is lightweight, combined with a Futurelight waterproof structure and 3D hot melt.
	Multi-layer computer sewing machine	The multi-layer segmented computer sewing machine replaces the manual sewing machine. It is easy to operate and delivers stable quality.
	Independent research and development	The Company participated in the Decathlon limited edition design competition and won awards for three styles and colors of snow boots, which have been put into production.
	EVA coarse hole foam full insertion	Good elasticity, EVA translucency, and visible coarse particles.
	Rubber injection	The anti-slip formula and the rubber injection process are adopted to make soles in one piece. It is used for rock climbing shoes to prevent slip and wear.
Solo Croft	Translucent vulcanized outsole	Patterned cloth is hot press formed into the transluscent rubber material to make the sole reveal the pattern of the cloth.
Sole Craft	PU full injection	Finished shoes are made with one-time perfusion and full insertion combined with the upper to streamline the production process for a better combination.
	Granite injection IP	The injection material is added with black carbon and stirred, weighed and poured into the mold for foaming to form a granite texture.
	Anti-puncture EVA fully insertion	Full insertion is added with carbon slabs to prevent hard objects from being pierced in a harsh work environment.

Process	Technology	Description
	Outsole full insertion self-made film, one piece	The outsole and full insertion are molded together with self-made plastic film to reduce the workflow, labor work, and glue.
	RG kraft first layer	Traditional cattle feeding is changed to a free-ranging method to improve the efficiency of land recycling.
Material	3D touch printing (HAPTIC)	Similar to offset printing, 3D touch printing has stronger adhesion, high abrasion resistance, strong 3D effect, and various colors.
	Convex printing PU leather	This one-piece (e.g., 3D printing), non-layer printing can be produced according to the given pictures and specifications.

#### (4) Long-term and short-term business development plans

#### A. Short-term business development plans

(A) Continuous expanding the Group's capacity and diversify production centers

As outdoor sports activities grow popular worldwide and industry trends remain growing, the Company will continue to expand its capacity in areas outside China in 2021. Most of our factories have been GORE-TEX certified with success, which creates more flexible room for the new orders and marketing in the coming year, thereby upgrading and improving quality and quantity. In 2020, revenue in China and outside China accounted for 30% and 70%, respectively; the percentage of the production capacity outside China increased from 60% in 2018 to 66% in 2019, and then to 70% in 2020. The Company will continue expanding its production centers in various countries to ensure the sound and solid business operations.

(B) Strengthening core technologies and accelerating upgrade for better business management

The Company has been in the footwear industry for 26 years old and over the years has accumulated shoe-making technologies. Fujian Sunshine Footwear Co., Ltd., Fulgent Sun Footwear Co., Ltd., Hubei Sunsmile Footwear Co., Ltd., Lin Wen Chih Sunbow Enterprises Co., Ltd., and NGOC HUNG Footwear Co., Ltd. have been GORE-TEX certified with a capacity for producing waterproof outdoor shoes. The Company has been a member of SATRA, HIGG, ISO, and others. Our products have long been recognized by customers and consumers. The Group's development team has set up the technology research and development task force, the automated and semi-automated machine development task force, the sole research and development task force, and the big data and artificial intelligence analytics task force, which are responsible for continuously improving core technologies, accelerating automated production and shoe development, and improving productivity, in order to bring in better business management across the Group.

#### B. Long-term business development plans

(A) Continuing software/hardware equipment upgrade and moving toward smart production

The Company launches replacement and gradual upgrade for all hardware/software while consolidating and optimizing production lines. The Company continuously works with the academia to improve the capacity for innovation and research and development. School platforms have been built to recruit and develop talent in each field. With continuous improvements in

hardware and software, the Company aims to move toward smart production through human-machine collaboration, further building smart plants that feature adaption, efficiency, and human factors engineering.

(B) Consolidating the relationship with existing clients and developing potentially good clients

The Company's products include sports shoes, outdoor shoes, hiking shoes, casual shoes and functional shoes from world-renowned brands. Our products are sold across Europe, America, and Asia. Upholding the core values of integrity, innovation, speed, and quality and the spirit of ethics, intelligence, diligence, and sustainability, the Company will continue to develop new shoes with world-renowned brands and reinforce strategic cooperation under the principle of reciprocity and dependence.

(C) Improving corporate governance and investor relations, fulfilling corporate social responsibility, and pursuing sustainable and innovative growth

By fulfilling its objectives in corporate social responsibility, the Company pursues the power to improve the society and creates cycles of excellent performance through the involvement in corporate social responsibility. The Company has strived to implement corporate governance. The Company was ranked between the top 6%~20% of the 2019 corporate governance evaluation, and was for the first time selected as a constituent of the TWSE Corporate Governance 100 Index in July 2020. Performance is a top priority, while corporate governance is fundamental. In addition to emphasizing the development of business, the management will continuously improve regulations pertaining to corporate governance in a stricter manner to ensure the rights and interests of stakeholders. The Company will pay close attention to issues and trends such as ESG at home and abroad and make practical adjustments; the Company will also improve the implementation of its corporate social responsibility and advance corporate governance and internal controls, so as to create value for all stakeholders and protect their rights and share operating results with all shareholders.

#### 2. Market, Production, and Sales

(1) Market analysis

A. Sales (providing) regions of the main products (services)

Unit: NT\$1,000, %

	Year	20	19	20	20
Sales Ro	egion	Amount	Percentage	Amount	Percentage
Domestic Sales (Note)		729,760	5.68	654,778	5.77
	Asia	1,260,870	9.82	855,981	7.55
	America	4,620,981	35.98	4,145,501	36.54
Export	Europe	5,974,999	46.52	5,505,054	48.52
Export	Africa	81,884	0.64	58,255	0.51
	Australia	174,031	1.36	126,072	1.11
	Sub-Total	12,112,765	94.32	10,690,863	94.23
Τ	Cotal	12,842,525	100.00	11,345,641	100.00

Note: Domestic sales refer to sales in China.

#### B. Market share

Major customers, such as The North Face, DKL, Meindl, Salewa, La Sportiva, Vans, UNDER ARMOUR, and MERRELL are the leading brands of outdoor shoes. In 2020, the total output of shoes made by the Company was approximately 20,384,000. The Company produces a wide array of shoes and as one of the few shoes manufacturers that have skills to produce a wide array of shoes, the Company maintains a certain percentage of market shares among the shoe manufacturers worldwide.

#### C. Supply and demand and growth of the future market

According to Statistas estimation, the annual growth rate of global footwear output is 10%, and the global output is expected to reach US\$416 billion between 2018 and 2023 with stable and positive growth. At present, major shoe manufacturers in the world are China, India, Vietnam, Brazil, and Indonesia. Having a large population, China and India provide a wealth of human resources in the footwear industry and also have huge demand for shoes; with foreign investments and economies of scale, China and India remain the world's top shoe manufacturers. As global demand for shoes and production technology continue to grow, the global footwear output is expected to increase year by year.

#### D. Competitive niches

#### (A) A wealth of production lines, market diversification, and low idle rate

The Company's products include sports shoes, outdoor shoes, hiking shoes, casual shoes and functional shoes from world-renowned brands, and we serve as OEM for more than 40 brands. Our products are sold across Europe, America, and Asia. Orders are evenly distributed throughout the year.

#### (B) Economies of scale and control of production process

Our customers are Chinese and international brands of sports shoes and outdoor shoes. Compared with regional brands, they have higher requirements for the quantity, delivery, and quality of products. Having been in the industry for more than a decade, the Company has production bases in China, Vietnam, and Cambodia. In 2020, the Company produced 20,384,000 shoes. Our manufacturing process has been approved by ISO 9001, GB/T 19001, SATRA, GORE-TEX and SURROUND. Based on the policy of lean production, the Company reduces inventories to improve productivity in line with the international standards.

#### (C) Customers of the group OEM being the first brands at home and abroad

Our customers are the leading brands of sports shoes and outdoor shoes in terms of market share and technology, making our sports shoes and outdoor shoes competitive and grow significantly. This further reinforces the Company' strength among OEMs in the footwear industry.

#### (D) The Group's cost-competitive advantage

As the footwear industry is labor intensive, labor cost is one of the important aspects in the cost structure. The production bases of the Company are located in China and Vietnam, which have a wealth of human resources and low labor cost. In view of increasing wages in China and Vietnam in recent years, the Company established Lin Wen Chih Sunbow Enterprises Co., Ltd. in Cambodia, which has a wealth of human resources and low labor cost, in 2013 to reduce cost of manufacture.

# E. Favorable and unfavorable factors of the development prospect and the corresponding measures

#### (A) Favorable factors of the development prospect

#### ①Rise of China and other emerging markets

In recent years, China, India, and Russia have shown the rapid economic development and increasing population and income. According to the statistics provided by National Bureau of Statistics of People's Republic of China, the growth rate of GDP was 2.3% in 2020. With economic recovery in Europe and America and increasingly growing economy of China and other emerging markets, future consumption is expected to grow. According to the "Opinions on Accelerating the Development of the Sports Industry and Promoting Sports Consumption" published by the State Council of the People's Republic of China in May 2014, by 2025, the total scale of China's sports industry will exceed RMB trillion, contributing greatly to the sustainable development of the economy and society.

#### ②Increasing awareness and population of sports activities worldwide

In recent years, people's consumption patterns and ideas have changed with improved living standards. More and more people have started to value sports activities and tourism. The increasing awareness of sports activities worldwide further promotes the expansion of the global sports industry. Demand for fitness and entertainment, competitive sports watching, and sporting goods is growing. In the U.S., the sports industry accounts for 3% to 7% of its GDP. Recently, the annual output value is close to US\$450 billion to US\$500 billion. Industries featuring fitness and entertainment are ranked top 3 in terms of output value in the U.S. The output value of the sports industry in other countries, such as the U.K., France, Germany, and Japan, also accounts for 1% to 3% of GDP. The output value of the sports industry in Switzerland even accounts for 3.37% of its GDP. The sports industry has also become the main growth point of the national economy in major Western countries.

#### 3Government support for the sports industry

In recent years, governments of various countries has formulated relevant support policies for the sports industry. The U.S., the U.K., Japan, Spain, and Russia have provided athletes and professional groups or companies building sports facilities considerable tax preferences. As to China, which has gradually become the world's leading consumer of shoes, according to the "Opinions on Accelerating the Development of the Sports Industry and Promoting Sports Consumption" published by the State Council of the People's Republic of China in May 2014, by 2025, the total scale of China's sports industry will exceed RMB5 trillion. China expects to drive economy through the sports industry by continuously improving the scale and quality of the sports industry and increasing sports spending.

#### (B) Unfavorable factors of the development prospect

#### ①Continuous increase in labor cost

In the labor-intensive footwear industry, the Company requires a lot of human resources during production. In recent years, the increase in wages has caused the significant increase in cost of manufacture, especially for coastal cities in China; in addition, as China enforces the Labor Contract Law, labor cost, along with wages, has increased significantly, such as benefits and pensions, therefore offsetting revenue and profit.

#### Response measures:

- a. The Company has gradually moved production bases to places with low labor cost. For example, the Company has expanded the production line and capacity of factory in Vietnam and factory in Cambodia with lower labor costs, and implemented lean production to improve productivity and reduced cost of manufacture.
- b. Fujian Sunshine Footwear Co., Ltd. and Sunny Footwear Co., Ltd. with higher labor cost have undertaken to produce mid-end and high-end, value-added shoes with higher prices and increase the unit prices, so as to maintain a certain percentage of gross margin and profit with increases in labor cost and cost of manufacture.
- c. The Company has modified its manufacturing process by introducing semi-automated machines, such as Orile, high-frequency hot cutting machines, RB hot press, 360 degree UV machines, automatic weighing machines, EVA automatic grinding machines, roughing robots, gluing robots, applying robots, and outsole rubber spraying robots, to reduce labor cost and cost of manufacture.
- d. The Company pursues the agency of world-renowned brands of sports shoes and clothes using its existing resources and advantages, which drives revenue and profit and reinforces the growth and diversity of the Company's future operation.
- e. The Company implements the policy of lean production to reduce unnecessary waste of raw materials during production and integrate production points on the production line, so as to align productivity and reduce unnecessary work-in-process inventories. The Company also arranges or adjusts workers at production points appropriately to reduce waste of human resources. The aforementioned measures can improve the Company's productivity and reduce cost of manufacture.

#### ②Intensive competition and fast elimination in the footwear industry

With the expansion of sporting goods, competition has become increasingly intense. In addition to world-renowned brands, Chinese sporting goods manufacturers have emerged in recent years, offering a variety of new products in line with consumers' ever-changing preferences. A manufacturer only can produces hundreds of or thousands of shoe types. If manufacturers fail to respond immediately to market changes or develop leading products, they are highly likely to be eliminated.

#### Response measures:

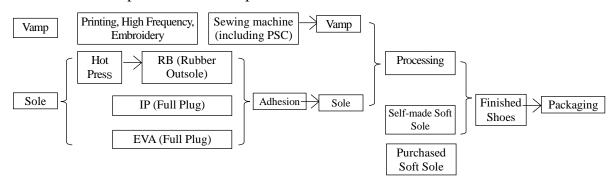
a. The Company increases the number and type of high-end, high value-added brand shoes and develops world-renowned brands at home and abroad to maintain its market share and reduce the significant influence of a single brand on the Company's operation. b. With improved manufacturing process and production technology and innovation, the Company adjusts the manufacturing process quickly according to customers' requirements. The Company also adopts the policy of lean production to improve productivity and reduce waste, offering the output sufficient for new customers and existing orders.

#### (2) Major uses and production process of main products

#### A. Major uses of main products

Main Product	Main Functions and Uses
Nnoes	Mountain climbing, snow walking, medical correction, jogging, hiking, and other casual activities

#### B. Production processes of main products



(3) Supply of main raw materials

Main Raw Material	Main Source of Supply	Ratio of Main Raw Material to Total Purchases (%)	Supply Condition
Textiles and Foam	Europe and Asia	21.97	Stable
Sole Materials and Semi-finished Products	Asia	19.89	Stable
Leather and Leatherette	Europe and Asia	16.35	Stable
Shoelaces, Eyelets, and Accessories	Asia	10.93	Stable

Note: Data for 2020.

#### (4) List of major customers

A. List of vendors that accounted for more than 10% of total purchases within any one of the last two years, their purchase amount and ratio, and reasons for changes in this amount and ratio:

The Company's vendors disperse. There was no vendor that accounted for more than 10% of total purchases within any one of the last two years.

B. List of customers that accounted for more than 10% of total sales within any one of the last two years, their purchase amount and ratio, and reasons for changes in this amount and ration:

Unit: NT\$1,000

		20	019		2020			
No.	Customer	Amount	Ratio of Sales to Net Sales through the Year (%)	Relationshi p with the Issuer	Customer	Amount	Ratio of Sales to Net Sales through the Year (%)	Relationsh ip with the Issuer
1	A	2,125,398	16.55	None	A	2,630,162	23.18	None
2	В	1,683,681	13.11	None	В	1,156,757	10.20	None
3	С	1,656,552	12.90	None	С	1,143,930	10.08	None
4	D	1,472,038	11.46	None	-	-	-	-
	Others	5,904,856	45.98	-	Others	6,414,792	56.54	-
	Net Sales	12,842,525	100.00	-	Net Sales	11,345,641	100.00	-

#### Explanation for any changes:

The Company's major customers are world-renowned brands. In recent years, the Company has actively developed more outdoor brands in addition to maintaining cooperation with existing European and American brands. Except for few customers that changed their needs or strategies, the Company has maintained good cooperation with most customers. The changes in customers are described as follows:

- (A) Customer A: The products produced by the Company are widely recognized in the market. The Company also maintains excellent cooperation with Customer and is highly trusted by the customer. Revenue in 2020 increased from 2019.
- (B) Customer B: The relationship with the customer is stable and normal. Revenue in 2020 decreased slightly from 2019 due to the COVID-19 pandemic.
- (C) Customer C: The relationship with the customer is stable and normal. Revenue in 2020 decreased slightly from 2019 due to the COVID-19 pandemic.
- (D) Customer D: The relationship with the customer is stable and normal. Revenue in 2020 decreased slightly from 2019 due to the COVID-19 pandemic, and the sales ratio accounted for less than 10%.

#### (5) Production in the last two years

Unit: NT\$1,000, 1,000 pairs

Year	2019				2020		
Main Product	Capacity	Yield	Value	Capacity	Yield	Value	
Shoes	20,000	19,669	10,156,243	22,000	20,384	8,945,267	
Others (Note)	-	-	89,161	-	1	72,673	
Total	20,000	19,669	10,245,404	22,000	20,384	9,017,940	

Note: Other refers to the agent sale of shoe materials, garment and sports/leisure outdoor supplies (For unpaired semi-finished products, quantity is not listed and only amount listed).

#### (6) Production in the last two years

Unit: NT\$1,000, 1,000 pairs

Year	2019				2020			
		ic Sales te 2)	Export		Domestic Sales (Note 2)		Export	
Main Product	Volume	Value	Volume	Value	Volume	Value	Volume	Value
Shoes	1,296	791,606	17,690	11,931,800	1,015	587,891	18,595	10,653,464
Others								
(Note1)	-	64,232	-	54,887	-	66,887	-	37,399
Total	1,296	855,838	17,690	11,986,687	1,015	654,778	18,595	10,690,863

Note 1: Other refers to the agent sale of shoe materials, garment and sports/leisure outdoor supplies (For unpaired semi-finished products, quantity is not listed and only amount listed).

#### 3. Human Resources

The number of employees, average service age, average age and academic distribution ratio in the last two years and as of the annual report date:

Unit: Person, year

Y	ear	2019	2020	As of March 31, 2021	
	Management	437	529	559	
Number of	Production Line	20,320	22,417	25,302	
Employees	General Employees	4,078	4,240	4,277	
	Total	24,835	27,186	30,138	
Aver	age Age	33.69	33.95	34.35	
Average Ye	ear of Services	3.26	3.53	3.38	
	PhD	1	ı	-	
	Master	24	19	21	
Education	Bachelor or Equivalent	510	555	568	
Ratio	Senior High School	8,346	10,292	10,057	
	Below Senior High School	15,954	16,320	19,492	

#### 4. Disbursements for Environmental Protection

For losses incurred from environmental pollution (including compensation and environmental protection audit results violating environmental protection should be listed with the date of discipline, discipline number, violation of provision and clauses, violation of regulation content, and content of discipline), in addition to disclose the estimated amount and response measures for current and in the future possibly. Failure make reasonable evaluation should explain the factors that could not be reasonably estimated: None.

#### 5. Labor Relations

(1) Employee benefits, continuing education, training, retirement system and its implementation, agreements between the employer and employees, and protection of

Note 2: Domestic sales refer to the sales in mainland China.

employees' rights and interests:

#### A. Employee benefits

- (A) The Company develops and promotes employees in a timely manner.
- (B) Employees have annual leaves every year.
- (C) Employees' performance is evaluated and awarded every year.
- (D) During employment, employees are eligible to annual health examinations.
- (E) Employees with outstanding performance in production are awarded.
- (F) The Company pays social insurance for employees according to local laws and regulations on a regular basis.
- (G) Dormitories, sports venues, and cultural activity centers are built inside the production base to provide employees a comfortable and pleasant environment for both work and life.

#### B. Continuing education and training

The Company offers new employees orientation on plant regulations, safety rules, environmental protection, and 5S (Sort, Set In Order, Shine, Standardize, Sustain) twice every week. Training programs on skills and safety management are also provided for existing employees and supervisors. Personal development plans are also made to improve employees' overall competency on a regular basis. Lecturers from consulting firms and professors are also engaged to teach supervisors and employees lean production; in addition, internal or external training courses are also provided for full-time employees as needed. The Company also assigns supervisors to participate in training courses on a regular basis to improve their personal quality and work skills. Results of training in 2020 are as follows:

Course	Number of Sessions	Number of Trainees	Total Hours
H-five Training (Managerial Level)	3	126	1,008
New Employee Orientation (Plant Regulations, 5S, HSE, and 3-level Safety Education)	10	923	3,692
Head Office's New Employee Orientation (Corporate Cultures and Products)	6	165	165
General Administration Office Internal Training	73	984	1,476
Total	92	4,618	6,341

#### C. Retirement system and its implementation

For the subsidiary of the Company in China, and according to the laws thereof, a monthly amount will be set aside and forwarded to the local bureau of labor and social security to pay for five funds related to employee retirement and insurance. Once an employee reaches the legal age of retirement, he/she may apply to the bureau of labor and social security for retirement pension. The Company also refers to local government regulations to provide retirement benefits for employees who reach the legal age of retirement.

The subsidiaries of the Company registered as subsidiaries according to the law of Vietnam. According to relevant laws of Vietnam, the Company has set aside 21.5% of an employee's base pay monthly and forwarded it to the local bureau of labor and social security to pay for social security, medical insurance, and unemployment insurance. Once an employee reaches the legal age of retirement, he/she may apply to the bureau of labor and social security for retirement pension.

Capital Concord Enterprises Limited Taiwan Branch (HK) is a branch of Capital Concord Enterprises Limited established in Taiwan. The Company has set up the retirement system according to the Labor Standards Act and appropriated 6% of an employee's monthly wage to the employee's personal pension account.

D. Agreements between the employer and employees, and protection of employees' rights and interests

The Company always values the rights and interests of employees and communicates with employees at any time to achieve people-oriented management. Employees are welcome to give feedback in meetings or by E-mail or mail at any time to facilitate labor communication. The Company maintains good labor communication and takes measures according to related laws and regulations. Since incorporation, the Company has not been punished by the regulator in charge of labor.

E. Protective measures for work environment and employees' personal safety

The Company provides employees health examinations on a regular basis to improve their awareness of health status. In the operating environment, all new employees are required to receive safety and health training; those operating special machines and equipment are required to receive special safety training. In special workplaces, employees shall wear personal protective equipment correctly. In the operating environment which may generate dust or organic solvent steam, employees shall wear a mask. In a noisy environment, employees shall wear earplugs. Other preventive measures taken in production bases included the installation of speed bumps, ventilation systems, silencers, and mechanical safety devices.

(A) Unit or person in charge of environmental, health, and safety management:

The occupational health management department monitors the warnings and notices of occupational diseases and hazards regularly or from time to time, and examines whether warning signs are clean and legible every six months. If warning signs are found damaged, deformed, or faded, they should be repaired or replaced immediately. Each workshop shall identify occupational diseases and hazards based on the requirements of the Warning Signs for Occupational Hazards in the Workplace (GBZ158) and report warning signs required for the operation to the authority in charge of occupational health management; after reviewing and approving the warning signs reported by each workshop, the authority in charge of occupational health management will purchase the qualified warning signs to ensure the implementation of the warning and notification system.

- (B) Safety and health management systems and measures:
  - a. Occupational health training system

The occupational health management department shall work with the employee training department to ask for opinions on occupational health training according to laws and regulations and needs of positions, make and implement the occupational health training plan, and ensure the provision of training resources. The department shall also keep records of training and create training files, classify training, and evaluate the results of training for future improvement.

- b. Maintenance system for occupational disease and hazard protective facilities
  - (a) The occupational health management department shall examine the occupational disease and hazard protective facilities every month;

- departments of use shall examine the protective facilities every week; workers on duty shall record the operation of the facilities every day.
- (b) The occupational health management department shall work with the equipment management department to make and implement the maintenance plan for occupational disease and hazard protective facilities based on the needs of departments, frequently examine the daily use, maintenance, and repair of the protective facilities, and keep related records.
- (c) The equipment management department is responsible to repair the occupational disease and hazard protective facilities. When finding any malfunction, departments of use shall cut off the power and report to the equipment management department immediately. They are not allowed to repair the facilities or proceed with production without permission.
- (d) After the occupational disease and hazard protective facilities are repaired, the repair department shall clean up the site and confirm that the facilities are up to scratch before handing them over to the departments of use with both parties' signatures affixed.
- (e) The occupational disease and hazard protective facilities at each workshop or department shall be maintained by a designated person, and a related record shall be kept every day.
- (2) For losses arising from labor disputes in the most recent year and as of the printing date of the Annual Report (including labor inspection results in violation of Labor Standard Acts, which should describe the date of discipline, discipline number, provisions violated, regulation violated, and content of discipline), disclose the estimated amount and response measures likely to occur now and in the future. If such estimation could not be reasonably made, state the facts that prevent reasonable estimation: None.

## **6. Important Contracts**

Existing important contracts of the Group at main places of operation are as follows:

Nature of Contract	Contracting Party	Contract Start/End Date	Main Content	Restrictive Provision
Medium-term Loan Contract	CTBC Bank - Taiwan Branch	2020/07/31~2021/07/30	Line of credit NT\$100,000,000	None
Short-term Loan Contract	CTBC Bank - Taiwan Branch	2020/07/31~2021/07/30	Line of credit NT\$550,000,000 (NT\$15 million performance guarantee amount included)	Combined with USD
Short-term Loan Contract	Taipei Fubon Bank - Taiwan Branch	2020/05/19~2021/05/03	Line of credit NT\$200,000,000	None
Short-term Loan Contract	First Commercial Bank - Taiwan Branch	2020/05/20~2021/05/19	Line of credit NT\$300,000,000	None
Short-term Loan Contract	Bank of Taiwan - Taiwan Branch	2020/04/30~2021/04/29	Line of credit NT\$150,000,000	None
Short-term Loan Contract	KGI Bank - Taiwan Branch	2020/08/14~2021/08/13	Line of credit NT\$300,000,000	None
Short-term Loan Contract	KGI Bank - Taiwan Branch	2020/08/14~2021/08/13	Line of credit NT\$200,000,000	Real estate pledged
Short-term Loan Contract	HSBC Bank - Taiwan Branch	2020/05/01-2021/04/30	Line of credit NT\$270,000,000	Combined with US\$9.50 million
Short-term Loan Contract	Cathay United Bank - Taiwan Branch	2020/06/30-2021/06/29	Line of credit NT\$150,000,000	None
Short-term Loan Contract	Citibank - Taiwan Branch	2021/03/22-2022/03/21	Line of credit NT\$300,000,000	Combined with US\$27.5 million
Short-term Loan Contract	Mega Bills - Taiwan Branch	2020/08/21-2021/08/20	Line of credit NT\$200,000,000	None
Bills of Exchange Contract	CTBC Bank - Capital Concord Enterprises Limited (HK)	2020/07/31~2021/07/30	Line of credit US\$5,000,000	None
Bills of Exchange Contract	Taipei Fubon Bank - Capital Concord Enterprises Limited (HK)	2020/05/19~2021/05/03	Line of credit US\$3,000,000	None
Short-term Loan Contract	Citibank - Capital Concord Enterprises Limited (HK)	2021/03/22-2022/03/21	Line of credit US\$27,500,000	Combined with NTD short-term loans
Bills of Exchange Contract	First Commercial Bank - Capital Concord Enterprises Limited (HK)	2021/02/20~2022/02/19	Line of credit US\$8,000,000	None
Bills of Exchange Contract	Cathay United Bank - Concord Enterprises Limited (HK)	2020/06/30~2021/06/29	Line of credit US\$3,000,000	None
Short-term Loan Contract	First Commercial Bank - Concord Enterprises Limited (HK)	2020/11/27~2021/11/26	Line of credit US\$30,000,000	None
Short-term Loan Contract	CTBC Bank - Concord Enterprises Limited (HK)	2020/07/31~2021/07/30	Line of credit US\$3,000,000	Combined with NTD short-term loans
Short-term Loan Contract	Taipei Fubon Bank - Concord Enterprises Limited (HK)	2020/05/19~2021/05/03	Line of credit US\$5,000,000	None

Nature of Contract	Contracting Party	Contract Start/End Date	Main Content	Restrictive Provision
Short-term Loan Contract	HSBC Bank - Concord Enterprises Limited (HK)	2020/05/01~2021/04/30	Line of credit US\$9,500,000	Combined with NTD
	Cathay United Bank - Concord Enterprises Limited (HK)	2020/06/30~2021/06/29	Line of credit US\$5,000,000	None
Short-term Loan Contract	KGI Bank - Concord Enterprises Limited (HK)	2020/08/14~2021/08/13	Line of credit US\$10,000,000	None

## VI. Financial Highlights

#### 1. Condensed Balance Sheets and Statements of Comprehensive Income for the Most Recent Five Years

(1) Condensed balance sheets

Unit: NT\$1,000

	Year					
	1 5 11	Fina	ncial Information	on for the Most F	Recent Five Year	rs (Note 1)
Item		2016	2017	2018	2019	2020
Current Ass	ets	4,326,740	4,673,674	5,603,994	6,269,517	7,046,740
Property, Plant and Equipment		4,279,201	4,319,269	4,930,269	5,727,356	5,920,768
Intangible A	ssets	25,094	18,581	16,970	16,242	13,637
Other Assets	S	429,317	405,757	572,435	976,052	1,368,912
Total Assets		9,060,352	9,417,281	11,123,668	12,989,167	14,350,057
Current	Before Distribution	2,366,791	2,835,410	3,374,578	4,098,166	4,650,984
Liabilities	After Distribution	2,823,620	3,434,964	3,962,756	5,061,225	4,966,394 (Note 2)
Non-curren	t Liabilities	989,902	338,238	1,211,474	617,291	1,183,756
Total	Before Distribution	3,356,693	3,173,648	4,586,052	4,715,457	5,834,740
Liabilities After Distribution		3,813,522	3,773,202	5,174,230	5,678,516	6,150,150 (Note 2)
Equity Attri Owners of I Company		5,667,696	6,199,873	6,499,340	8,229,220	8,473,574
Share Capit	al	1,380,954	1,461,973	1,528,621	1,747,566	1,861,950
Capital Surp	plus	2,990,516	3,336,445	3,377,120	4,459,672	5,256,344
Retained	Before Distribution	1,541,325	1,880,413	2,014,140	2,705,157	2,250,050
Earnings	After Distribution	1,084,496	1,280,859	1,425,962	1,742,098	1,934,640 (Note 2)
Other Equit	y	(245,099)	(446,134)	(420,541)	(683,175)	(837,187)
Treasury Sto	ocks	-	(32,824)	-	-	(57,583)
Non-control Interests	lling	35,963	43,760	38,276	44,490	41,743
Total	Before Distribution	5,703,659	6,243,633	6,537,616	8,273,710	8,515,317
Equity	After Distribution	5,246,830	5,644,079	5,949,438	7,310,651	8,199,907 (Note 2)

Note 1: Financial information above has been audited by the CPAs.

Note 2: Dividends for the second half of 2020 as resolved by the Board of Directors on February 26, 2021 are included.

## (2) Condensed statements of comprehensive income

Unit: NT\$1,000

Year	Financial Information for the Most Recent Five Years (Note)										
Item	2016	2017	2018	2019	2020						
Operating Revenue	9,079,845	10,388,151	10,070,151	12,842,525	11,345,641						
Gross Profit from Operations	1,633,320	2,055,143	1,813,019	2,528,606	2,382,004						
Operating Income	697,979	1,130,850	834,388	1,456,975	1,273,087						
Non-operating Income and Expenses	202,036	(111,027)	95,434	55,194	(224,101)						
Income before Tax	900,015	1,019,823	929,822	1,512,169	1,048,986						
Income from Continuing Operations	693,476	796,003	737,286	1,276,511	895,514						
Net Income (Loss)	693,476	796,003	737,286	1,276,511	895,514						
Other Comprehensive Income (Income after Tax)	(503,650)	(203,185)	26,246	(264,473)	(154,698)						
Total Comprehensive Income	189,826	592,818	763,532	1,012,038	740,816						
Net Income Attributable to Owners of Parent Company	702,262	803,113	743,001	1,279,195	897,575						
Net Income Attributable to Non-controlling Interests	(8,786)	(7,110)	(5,715)	(2,684)	(2,061)						
Total Comprehensive Income Attributable to Owners of Parent Company	200,455	601,347	769,016	1,016,560	743,563						
Total Comprehensive Income Attributable to Non-controlling Interests	(10,629)	(8,529)	(5,484)	(4,522)	(2,747)						
Earnings per Share (NT\$)	5.23	5.65	5.1	7.81	5.06						

Note: Financial information above by year has been audited by the CPAs.

## (3) Names of CPAs and audit opinion for the most recent five years

Year	СРА	Accounting Firm	Audit Opinion
2016	Shu-Hua, Hung and Yu-Chuan, Wang	PwC Taiwan	Unqualified
2017	Shu-Hua, Hung and Yu-Chuan, Wang	PwC Taiwan	Unqualified
2018	Shu-Hua, Hung and Yu-Chuan ,Wang	PwC Taiwan	Unqualified
2019	Shu-Hua, Hung and Yu-Chuan, Wang	PwC Taiwan	Unqualified
2020	Shu-Hua, Hung and Yu-Chuan, Wang	PwC Taiwan	Unqualified

## 2. Financial Analysis for the Most Recent Five Years

	Year	Financial Information for the Most Recent Five Years (Note 1)								
Item (Note 2		2016	2017	2018	2019	2020				
	Debt-asset Ratio	37.05	33.70	41.23	36.30	40.66				
Financial Structure (%)	Ratio of Long-term Capital to Property, Plant and Equipment	156.42	152.38	157.17	155.24	163.81				
	Current Ratio	182.81	164.83	166.07	152.98	151.51				
Solvency	Quick Ratio	108.50	108.74	108.54	98.17	90.04				
(%)	(%) Interest Coverage Ratio		6,713.21	4,160.71	4,447.81	4,303.68				
	Average Collection Days	7.22	6.36	5.01	5.73	4.92				
	Inventory Turnover Rate (Times)	51	57	73	64	74				
	Payables Turnover Rate (Times)	4.02	4.92	4.66	4.94	3.55				
Operating	Average Days for Sale	9.89	10.04	8.61	8.58	5.86				
Ability	Property, Plant and Equipment Turnover Rate (Times)	91	74	78	74	103				
	Total Asset Turnover Rate (Times)	2.07	2.42	2.18	2.41	1.95				
	Average Collection Days	1.01	1.12	0.98	1.07	0.83				

	Year	Financial Information for the Most Recent Five Years (Note 1)								
Item (Note 2	)	2016	2017	2018	2019	2020				
	Return on Assets (%)	7.90	8.75	7.36	10.82	6.70				
Profitability	Return on Equity (%)	12.36	13.33	11.54	17.24	10.67				
	Ratio of Income before Tax to Paid-in Capital (%)	65.17	69.76	63.57	86.53	56.34				
	Net Profit Margin (%)	7.64	7.66	7.32	9.94	7.89				
	Earnings per Share (NT\$)	5.23	5.65	5.10	7.81	5.06				
	Cash Flow Ratio (%)	52.11	33.78	25.86	41.56	29.78				
Cash Flow	Cash Flow Adequacy Ratio (%)	75.72	70.62	72.56	75.38	66.36				
	Cash Flow Reinvestment Ratio (%)	10.81	5.50	2.58	9.87	3.42				
Lavaraca	Operating Leverage	2.59	1.95	2.32	2.17	2.09				
Leverage	Financial Leverage	1.03	1.01	1.03	1.02	1.02				

The reasons why the financial ratios have changed more than 20% in the last two years are as follows:

- 1. Inventory turnover rate (times) and average days for sale: The decrease in the inventory turnover rate and the increase in average days for sale resulted from an increase in inventories caused by deferred shipments due to lack of containers in the fourth quarter of 2020.
- 2. Payables turnover rate and total asset turnover rate: The decreases in the payables turnover rate and the total asset turnover rate resulted from a decrease in revenue due to the outbreak of the COVID-19 pandemic in 2020.
- 3. Return on assets, return on equity, ratio of income before tax to paid-in capital, net profit margin, and earnings per share: The decreases in the operating profit and the net profit before tax resulted from the outbreak of the COVID-19 pandemic, deferred shipments due to lack of containers, and one-time recognition of employee stock options.
- 4. Cash flow ratio and cash flow reinvestment ratio: The decrease in net cash flows generated from operating activities resulted from the outbreak of the COVID-19 pandemic and deferred shipments due to lack of containers.

- Note 1: Financial information above has been audited by the CPAs.
- Note 2: The calculation formulas are as follows:
  - 1. Financial structure
    - (1) Debt-asset Ratio = Total Liabilities / Total Assets.
    - (2) Ratio of Long-term Capital to Property, Plant and Equipment = (Total Equity + Non-current Liabilities) / Net Property, Plant and Equipment.
  - 2. Solvency
    - (1) Current Ratio = Current Assets / Current Liabilities.
    - (2) Quick Ratio = (Current Assets Inventories Prepaid Expenses) / Current Liabilities.
    - (3) Interest Coverage Ratio = Net Profit before Tax and Interest / Interest Expenses.
  - 3. Operating ability
    - (1) Receivables (including Accounts Receivable and Notes Receivable Arising from Operations) Turnover Rate = Net Sales / Average Receivables (including Accounts Receivable and Notes Receivable Arising from Operations) for Each Period.
    - (2) Average Collection Days = 365 / Receivables Turnover Rate.
    - (3) Inventory Turnover Rate = Cost of Sales / Average Inventory.
    - (4) Payables (including Accounts Payable and Notes Payable Arising from Operations) Turnover Rate = Net Sales / Average Payables (including Accounts Payable and Notes Payable Arising from Operations) for Each Period.
    - (5) Average Days for Sale = 365 / Inventory Turnover Rate.
    - (6) Property, Plant and Equipment Turnover Rate = Net Sales / Average Net Property, Plant and Equipment.
    - (7) Total Asset Turnover Rate = Net Sales / Average Total Assets.
  - 4. Profitability
    - (1) Return on Assets = [Net Income + Interest Expenses (1- Tax Rate)] / Average Total Assets.
    - (2) Return on Equity = Net Income / Average Total Equity.
    - (3) Net Profit Margin = Net Income / Net Sales.
    - (4) Earnings per Share = (Income Attributable to Owners of Parent Company Dividends on Preferred Stock) / Weighted Average Number of Shares Issued.
  - 5. Cash Flow
    - (1) Cash Flow Ratio = Net Cash Flow from Operating Activities / Current Liabilities.
    - (2) Net Cash Flow Adequacy Ratio = Net Cash Flow from Operating Activities for the Most Recent Five Years / (Capital Expenditures + Inventory Additions + Cash Dividends) for the Most Recent Five Years.
    - (3) Cash Flow Reinvestment Ratio = (Net Cash Flow from Operating Activities Cash Dividends) / (Gross Property, Plant and Equipment + Long-term Investments + Other Non-current Assets + Working Capital).
  - 6. Leverage
    - (1) Operating Leverage = (Net Operating Revenue Variable Operating Costs and Expenses) / Operating Income.
    - (2) Financial Leverage = Operating Income / (Operating Income Interest Expenses).

### 3. Audit Committee's Review Report for the Most Recent Year

## **Audit Committee's Review Report**

In the Company's Business Report, Consolidated Financial Statements, and Proposal for Distribution of Earnings for 2020, the Consolidated Financial Statements have been audited by CPAs Shu-Hua Hung, and Yu-Chuan Wang of PwC Taiwan, with an unqualified report issued.

The aforesaid Business Report, Consolidated Financial Statements, and Proposal for Distribution of Earnings have been reviewed by the Audit Committee with no discrepancy found. A review report is presented herein.

To Shareholders' Meeting in 2021 Fulgent Sun International (Holding) Co., Ltd

Convener of the Audit Committee: Kun-Hsien Chang Date: February 26, 2021

#### 4. Financial Statements for the Most Recent Year

Independent Auditor's Report

To the Board of Fulgent Sun International (Holding) Co., Ltd.:

#### **Opinion**

We have audited the consolidated balance sheets of Fulgent Sun International (Holding) Co., Ltd. and its subsidiaries (the "Group") as of December 31,2020 and 2019, and the consolidated statements of comprehensive income, changes in equity, and cash flows for the years then ended, as well as the notes to the consolidated financial statements, including a summary of significant accounting policies.

In our opinion, the consolidated financial statements present fairly, in all material respects, the consolidated financial position of the Group as of the year ended December 31, 2020, and 2019, and its consolidated financial performance and consolidated cash flows for the years then ended in accordance with the Regulations Governing the Preparation of Financial Reports by Securities Issuers and the International Financial Reporting Standards (IFRS), International Accounting Standards (IAS), IFRIC Interpretations (IFRIC), and SIC Interpretations (SIC) endorsed by the Financial Supervisory Commission of the Republic of China.

#### **Basis of Opinion**

We have conducted our audit in accordance with the Regulations Governing Auditing and Attestation of Financial Statements by Certified Public Accountants and the auditing standards generally accepted in the Republic of China. Our responsibilities under those standards are further described in the "Auditor's Responsibilities for the Audit of the Consolidated Financial Statements" section below. We are independent of the Group in accordance with the Norms of Professional Ethics for Certified Public Accountants in the Republic of China, and we have fulfilled our other ethical responsibilities in accordance with these requirements. We believe that the audit evidence we have obtained is sufficient and appropriate to provide a basis for our opinion.

#### **Key Audit Matters**

Key audit matters are those matters that, in our professional judgment, were of most significance in our audit of the consolidated financial statements for the year ended December 31, 2020. These matters were addressed in the content of our audit of the consolidated financial statements as a whole, and in forming our opinion thereon. We do not provide a separate opinion on those matters.

Key audit matters for the Group's consolidated financial statements for the year ended December 31, 2020, are stated as follows:

#### **Sales Revenue Recognition**

#### Description

Please refer to the consolidated financial statements (Note 4 (29)) for the accounting policy on sales revenue. The revenue of the Group the year ended December 31, 2020, was NT\$11,345,641 thousand.

The Group is engaged in the production and sale of sports and leisure outdoor shoes. In

terms of the trading conditions of sales revenue, control over the goods is transferred when the exporting goods are delivered to the forwarders designated by the customers, and the sales revenue is recognized on the day the goods are delivered.

Since the Group is based on the product delivery day as the sales revenue recognition date, the revenue recognition process involves manual control and may not properly recognize revenue in the correct period; therefore, we believe that the cut-off point for recognizing sales revenue is one of this year's key audit matters.

#### Corresponding Audit Procedures

Our audit procedures for the specific aspects described in the key audit matter above are summarized as follows:

- 1. We understood and evaluated the operating procedures and internal controls for the sale of goods, so as to evaluate the effectiveness of management's control over the recognition of sales revenue.
- 2. We verified whether the sales revenue in a certain period before and after the balance sheet date were recognized in the correct period and the changes in the inventory quantity and carry-over of cost of goods sold were recorded in an appropriate period, so as to evaluate the rationality of the revenue recognition time.

#### **Allowance for Inventory Valuation Losses**

#### Description

Please refer to the consolidated financial statements for the accounting policy on inventory evaluation (Note 4(12)), the uncertainty of accounting estimates and assumptions on inventory evaluation (Note 5(2)), and the description of the allowance for inventory valuation losses (Note 6(4)). As of December 31, 2020, the inventory balance of the Group was NT\$2,730,221 thousand, and the allowance for inventory valuation losses was NT\$93,924 thousand.

The Group measures inventories that are aged over a certain period of time and individually identified with impairment at the lower of cost or net realizable value. The net realizable value used in the evaluation of such inventories often involves subjective judgment. Considering that the Group's allowance for inventory valuation losses has a significant impact on the financial statements, we classify the allowance for inventory valuation losses as one of this year's key audit matters.

#### **Corresponding Audit Procedures**

Our audit procedures for the specific aspects described in the key audit matter above are summarized as follows:

- 1. We understood and evaluated the reasonableness of the Group's subsequent inventory evaluation and provision of obsolescence losses.
- 2. We reviewed the Group's annual inventory plans and participated in the annual inventory checks to assess the effectiveness of management's differentiation and control over obsolete inventory.
- 3. We obtained the inventory aging report and checked it against the relevant supporting documents of the inventory change date, and verified whether the aging range of the inventory was correctly classified and consistent with the accounting policy.
- 4. We obtained the net realizable value report of various inventories to verify whether the calculation logic was used consistently; we also tested the reference data of the estimated net realizable value of the inventory, including checking the supporting documents such

as sales prices and purchase prices, and recalculated and evaluated the rationality of the allowance for inventory valuation losses.

#### Responsibilities of Management and Those Charged with Governance for the Consolidated Financial Statements

Management is responsible for the preparation and fair presentation of the consolidated financial statements in accordance with the Regulations Governing the Preparation of Financial Reports by Securities Issuers, and applicable IFRS, IAS, IFRIC, and SIC endorsed by the Financial Supervisory Commission of the Republic of China, and for such internal control as management deems necessary to enable the preparation of the consolidated financial statements to be free from material misstatement, whether due to fraud or error.

In preparing the consolidated financial statements, management is responsible for assessing the ability of the Group as a going concern, disclosing, as applicable, matters related to the going concern, and using the going concern basis of accounting unless management either intends to liquidate or to suspend the business of the Group if there are no other practical options.

Those in charge of governance (including the Audit Committee) are responsible for overseeing the Group's financial reporting process.

# Auditor's Responsibilities for the Audit of the Consolidated Financial Statements

Our objectives are to obtain reasonable assurance about whether the consolidated financial statements as a whole are free from material misstatement, whether due to fraud or error, and to issue an auditor's report. Reasonable assurance means a high degree of assurance, but it is not a guarantee that an audit conducted in accordance with the auditing standards generally accepted in the Republic of China will always detect a material misstatement when it exists. Misstatements can arise from fraud or error and are considered material if, individually or in the aggregate, they could reasonably be expected to influence the economic decisions of users taken on the basis of the consolidated financial statements.

When conducting the audit work per the auditing standards generally accepted in the Republic of China, we exercised professional judgment and maintained professional skepticism. We also:

- 1. Identified and assessed the risks of material misstatements of the consolidated financial statements, whether due to fraud or error, designed and performed audit procedures in response to the risks, and obtained evidence sufficient and appropriate to provide a basis of our opinion. The risk of not detecting a material misstatement resulting from fraud is higher than one resulting from error as fraud may involve collusion, forgery, intentional omissions, misrepresentations, or the override of internal control.
- 2. Understood the internal control related to the audit in order to design the appropriate audit procedures in the circumstances, but not to express an opinion on the effectiveness of the Group's internal control.
- 3. Evaluated the appropriateness of accounting policies used and the reasonability of accounting estimates and related disclosures made by management.
- 4. Concluded, based on the audit evidence obtained, whether management's use of the going concern basis of accounting was appropriate and whether there were significant uncertainties in the events or circumstances that could cast significant doubt on the Group's ability to continue as a going concern. If we conclude that material uncertainty exists, we are required to draw attention in our auditor's report to the related disclosures

in the consolidated financial statements or, if such disclosure is inappropriate, to modify our opinion. Our conclusions were based on the audit evidence obtained up to the date of the auditor's report. However, future events or conditions may cause the Group to cease to continue as a going concern.

- 5. Evaluated the overall presentation, structure, and content of the consolidated statements, including related notes, and whether the consolidated statements represented the underlying transactions and events in a matter that achieved fair presentation.
- 6. Obtained sufficient and appropriate audit evidence on the financial information of business entities within the Group in order to express an opinion on the consolidated financial statements. We are responsible for guiding, supervising, and implementing the audit of the Group, and for expressing an opinion on the audit of the Group.

We communicated with those in charge of governance regarding, among other matters, the planned scope and timing of the audit and significant audit findings (including any significant deficiencies in internal control that we identified during our audit).

We provided those in charge of governance a statement that we have complied with relevant ethical requirements for independence under the Norms of Professional Ethics for Certified Public Accountants in the Republic of China. We also communicated with them regarding all relationships and other matters (including relevant protection measures) that could reasonably be thought to bear on our independence.

From the matters communicated with those in charge of governance, we determined those matters that were of most significance in the audit of the consolidated financial statements for the year ended December 31, 2020, and were therefore the key audit matters. We described these matters in our auditor's report unless law or regulation precludes public disclosure about the matter or when, in extremely rare circumstances, we determine that a matter should not be communicated in our report because the adverse consequences of doing so would reasonably be expected to outweigh the public interest benefits of such communication.

The engagement partners on the audit resulting in this independent auditors' report are Shu-Hua Hung and Yu-Chuan Wang.

**PricewaterhouseCoopers**Taipei, Taiwan
Republic of China

February 26, 2021

#### **Notes to Readers**

The accompanying consolidated financial statements are intended only to present the consolidated statement of financial position, financial performance and cash flows in accordance with the accounting principles and practices generally accepted in the Republic of China and not those of any other jurisdictions. The standards, procedures and practices to audit such consolidated financial statements are those generally accepted and applied in the Republic of China.

The independent auditors' report and the accompanying consolidated financial statements are the English translation of the Chinese version prepared and used in the Republic of China. If there is any conflict between, or any difference in the interpretation of the English and Chinese language independent auditors' report and consolidated financial statements, the Chinese version shall prevail.

# (English Translation of Consolidated Financial Statements Originally Issued in Chinese) <u>Fulgent Sun International (Holding) Co., Ltd. and Subsidiaries</u> <u>Consolidated Balance Sheets</u> <u>December 31, 2020 and 2019</u> (Expressed in thousands of New Taiwan dollars)

Z			<u> </u>	December 31, 2020	December 31, 201	9	
	Assets	Note		Amount	%	Amount	%
	Current assets						
1100	Cash and cash equivalents	6(1)	\$	1,567,828	11	\$ 1,373,474	10
1170	Accounts receivable, net	6(3)		2,270,550	16	2,329,423	18
1200	Other receivables			184,911	1	222,416	2
130X	Inventories	6(4)		2,730,221	19	2,142,441	16
1410	Prepayments			128,846	1	103,763	1
1470	Other current assets	6(7) and 8		164,384	1	98,000	1
11XX	Total current assets			7,046,740	49	6,269,517	48
	Non-current assets						
1510	Non-current financial assets at fair	6(2)					
	value through profit or loss			9,289	-	4,654	-
1600	Property, plant, and equipment	6(5) and 8		5,920,768	41	5,727,356	44
1755	Right-of-use assets	6(6)		946,346	7	775,909	6
1780	Intangible assets			13,637	-	16,242	-
1840	Deferred tax assets	6(23)		69,738	1	55,020	1
1900	Other non-current assets	6(7) and 8		343,539	2	140,469	1
15XX	Total non-current assets			7,303,317	51	6,719,650	52
1XXX	Total assets		\$	14,350,057	100	\$ 12,989,167	100

(Continued)

#### (English Translation of Consolidated Financial Statements Originally Issued in Chinese)

# Fulgent Sun International (Holding) Co., Ltd. and Subsidiaries Consolidated Balance Sheets December 31, 2020 and 2019 (Expressed in thousands of New Taiwan dollars)

		December 31, 2020				December 31, 2019		
	Liabilities and Equity	Note	<u> </u>	Amount	%		Amount	<u>%</u>
	Current liabilities							
2100	Current borrowings	6(8) and 8	\$	1,322,960	9	\$	1,669,050	13
2130	Current contract liabilities	6(17)		52,618	1		28,538	-
2170	Accounts payable			1,666,662	12		1,393,220	11
2200	Other payables	6(9)		1,391,483	10		880,558	7
2230	Current tax liabilities			160,141	1		85,281	-
2280	Current lease liabilities			40,864	-		29,073	-
2300	Other current liabilities			16,256			12,446	
21XX	Total current liabilities			4,650,984	33		4,098,166	31
	Non-current liabilities							
2500	Non-current financial liabilities at fai	r 6(2)						
	value through profit or loss			250	-		-	-
2530	Bonds payable	6(10)		483,820	3		69,780	-
2570	Deferred tax liabilities	6(23)		786	-		1,981	-
2580	Non-current lease liabilities			486,855	3		333,188	3
2600	Other non-current liabilities	6(11)		212,045	2		212,342	2
25XX	Total non-current liabilities			1,183,756	8		617,291	5
2XXX	Total liabilities			5,834,740	41		4,715,457	36
	Equity attributable to owners of the							
	parent company							
	Share capital	6(14)						
3110	Ordinary share			1,861,950	13		1,747,566	14
	Capital surplus	6(15)						
3200	Capital surplus			5,256,344	36		4,459,672	34
	Retained earnings	6(16)						
3310	Legal reserve			601,681	4		421,155	3
3320	Special reserve			852,629	6		420,541	3
3350	Unappropriated retained earnings			795,740	6		1,863,461	15
	Other equity							
3400	Other equity interest		(	837,187) (	6)	(	683,175) (	5)
3500	Treasury shares	6(14)	(	57,583)			<u>-</u>	
31XX	Total equity attributable to							
	owners of the parent company			8,473,574	59		8,229,220	64
36XX	Non-controlling interests			41,743	-		44,490	-
3XXX	Total equity			8,515,317	59		8,273,710	64
	Significant Contingent Liabilities and	9						
	Unrecognized Contractual							
	Commitments							
3X2X	Liabilities and total equity		\$	14,350,057	100	\$	12,989,167	100

### (English Translation of Consolidated Financial Statements Originally Issued in Chinese)

# Fulgent Sun International (Holding) Co., Ltd. and Subsidiaries Consolidated Statements of Comprehensive Income For the Years Ended December 31, 2020 and 2019 (Expressed in Thousands of New Taiwan Dollars, except for Earnings Per Common Share)

				2020			2019	
	Item	Note		Amount	%		Amount	%
4000	Operating revenue	6(17)	\$	11,345,641	100	\$	12,842,525	100
5000	Operating costs	6(4)	(	8,963,637) (	79)	(	10,313,919) (	80)
5950	Gross profit from operations			2,382,004	21		2,528,606	20
	Operating expenses	6(22)						
6100	Selling expenses		(	196,991) (	2)	(	215,464) (	2)
6200	Administrative expenses		(	745,366) (	7)	(	711,346) (	6)
6300	Research and development							
	expenses		(	166,560) (	1)	(	144,821) (	1)
6000	Total operating expenses		(	1,108,917) (	10)	(	1,071,631) (	9)
6900	Net operating income			1,273,087	11		1,456,975	11
	Non-operating income and							
	expenses							
7100	Interest income	6(18)		9,727	-		10,529	-
7010	Other income	6(19)		64,486	-		63,036	1
7020	Other gains and losses	6(20)	(	273,360) (	2)		16,409	-
7050	Finance costs	6(21)	(	24,954)		(	34,780)	_
7000	Total non-operating income							
	and expenses		(	224,101) (	2)		55,194	1
7900	Profit from continuing							
	operations before tax			1,048,986	9		1,512,169	12
7950	Tax expenses	6(23)	(	153,472) (	1)	(	235,658) (	2)
8200	Profit		\$	895,514	8	\$	1,276,511	10
	Other comprehensive income,							
	net							
	Items that may be subsequently							
	reclassified to profit or loss							
8361	Exchange differences on							
	translation		(\$	154,698) (	1)	(\$	264,473) (	2)
8300	Other comprehensive income,							
	net		(\$	154,698) (	1)	(\$	264,473) (	2)
8500	Total comprehensive income		\$	740,816	7	\$	1,012,038	8
	Profit attributable to:			-				
8610	Owners of the parent company		\$	897,575	8	\$	1,279,195	10
8620	Non-controlling interests		(\$	2,061)	-	(\$	2,684)	_
	Comprehensive income		-	-				
	attributable to:							
8710	Owners of the parent		\$	743,563	7	\$	1,016,560	8
8720	Non-controlling interests		(\$	2,747)	_	(\$	4,522)	_
			\			(+	.,	
	Basic earnings per share	6(24)						
9750	Total basic earnings per share	J(21)	\$		5.06	\$		7.81
,,50	Diluted earnings per share		Ψ		2.00	4		,,,,,,
9850	Total diluted earnings per share		<b>\$</b>		5.00	\$		7.31
70JU	Total unuted carmings per share		φ		5.00	φ		1.31

## (English Translation of Consolidated Financial Statements Originally Issued in Chinese) Fulgent Sun International (Holding) Co., Ltd. and Subsidiaries

Consolidated Statements of Changes in Equity
For the Years Ended December 31, 2020 and 2019

Equity Attributable to Owners of Parent

(Expressed in thousands of New Taiwan dollars)

		Share	Capital			Equity Attrit	Retained Earnin		arent								
	Note	Ordinary share	Advar	ce Receipts	Capital Surplus	Legal Reserve	Special Reserve	Un	appropriated Retained Earnings	Diff Tra Forei	exchange ferences on nslation of gn Financial eatements	Treasury shares		Total	Non-controlli ng Interests	Tot	tal Equity
Balance, January 1, 2019		\$ 1,462,735	\$	65,886	\$ 3,377,120	\$ 346,855	\$ 446,134	\$	1,221,151	(\$	420,541 )	\$	_	\$ 6,499,340	\$ 38,276	\$	6,537,616
Profit for the year				_				_	1,279,195				<del>-</del> -	1,279,195	( 2,684 )		1,276,511
Other comprehensive income		-		_	_	-	_		-	(	262,634 )		_	( 262,634 )	( 1,839 )	(	264,473 )
Total comprehensive income		-		_				_	1,279,195	(	262,634 )		-	1,016,561	( 4,523 )		1,012,038
Distribution of earnings for 2018	6(16)							_					_				
Legal reserve appropriated		-		-	_	74,300	-	(	74,300 )		-		-	-	-		-
Reversal of special reserve		-		-	-	-	( 25,593 )		25,593		-		-	-	-		-
Cash dividends of ordinary shares		-		-	-	-	-	(	588,178 )		-		-	( 588,178 )	-	(	588,178 )
Issue of shares	6(14)(15)	60,000	(	65,886 )	168,427	-	-		-		-		-	162,541	-		162,541
Conversion of convertible bonds	6(15)(25)	224,831		-	914,125	-	-		-		-		-	1,138,956	-		1,138,956
Changes in non-controlling interests								_	-	_	-		_		10,737		10,737
Balance, December 31, 2019		\$ 1,747,566	\$		\$ 4,459,672	\$ 421,155	\$ 420,541	\$	1,863,461	(\$	683,175 )	\$	-	\$ 8,229,220	\$ 44,490	\$	8,273,710
Balance, January 1, 2020		\$ 1,747,566	\$	<u>-</u>	\$ 4,459,672	\$ 421,155	\$ 420,541	\$	1,863,461	(\$	683,175 )	\$	_	\$ 8,229,220	\$ 44,490	\$	8,273,710
Profit for the year		-		-	-	-	-		897,575		-		-	897,575	( 2,061 )		895,514
Other comprehensive income		<u>-</u>			<u> </u>		<u>-</u>		<u>-</u>	(	154,012 )		-	(154,012_)	(686_)	(	154,698 )
Total comprehensive income		-		_	-				897,575	(	154,012 )		-	743,563	( 2,747 )		740,816
Distribution of earnings for 2019	6(16)	·	·			· · · · · · · · · · · · · · · · · · ·						·-	_				
Legal reserve appropriated		-		-	-	127,920	-	(	127,920 )		-		-	-	-		-
Special reserve appropriated		-		-	-	-	262,634	(	262,634 )		-		-	-	-		-
Cash dividends of ordinary shares		-		-	-	-	-	(	963,059 )		-		-	( 963,059 )	-	(	963,059 )
Distribution of earnings for the six-month period ended June 30, $2020$	6(16)																
Legal reserve appropriated		-		-	-	52,606	-	(	52,606 )		-		-	-	-		-
Special reserve appropriated		-		-	-	-	169,454	(	169,454 )		-		-	-	-		-
Cash dividends of ordinary shares		-		-	-	-	-	(	389,623 )		-		-	( 389,623 )	-	(	389,623 )
Issue of shares	6(14)(15)	100,000		-	692,844	-	-		-		-		-	792,844	-		792,844
Due to recognition of equity component of	6(10)(15)																
convertible bonds issued		-		-	48,201	-	-		-		-		-	48,201	-		48,201
	6(15)(25)																
Conversion of convertible bonds		14,384		-	55,627	-	-		-		-		-	70,011	-		70,011
Purchase of treasury shares	6(14)							_		_		(57,583	-	(57,583_)		(	57,583 )
Balance, December 31, 2020		\$ 1,861,950	\$		\$ 5,256,344	\$ 601,681	\$ 852,629	\$	795,740	(\$	837,187 )	(\$ 57,583	3)	\$ 8,473,574	\$ 41,743	\$	8,515,317

# (English Translation of Consolidated Financial Statements Originally Issued in Chinese) Fulgent Sun International (Holding) Co., Ltd. and Subsidiaries Consolidated Statements of Cash Flows For the Years Ended December 31, 2020 and 2019 (Expressed in thousands of New Taiwan dollars)

	Note		2020	2019		
Cash flows from operating activities						
Profit before tax		\$	1,048,986	\$	1,512,169	
Adjustments						
Adjustments to reconcile profit or loss						
Net gain on financial assets or liabilities at fair	6(2)(20)					
value through profit or loss		(	4,785)	(	8,871)	
Depreciation expense	6(5)(6)(22)		699,969		616,174	
Amortization expenses	6(22)		33,104		39,051	
Expected credit losses (gain)	12(2)	(	3,770)		5,383	
Loss on disposal of property, plant, and equipment	6(20)		8,041		8,861	
Interest income	6(18)	(	9,727)	(	10,529)	
Interest expenses	6(21)		24,954		34,780	
Share-based payment	6(13)		45,570		-	
Changes in operating assets and liabilities						
Net changes in operating assets						
Accounts receivable		(	40,922)	(	249,196)	
Other receivables			33,762	(	35,377)	
Inventories		(	703,443)	(	332,026)	
Prepayments		(	31,257)	(	30,452)	
Other current assets		(	15,083)	(	16,982)	
Changes in operating liabilities						
Contract liabilities			26,354		1,618	
Accounts payable			298,638		415,296	
Other payables			108,690	(	12,832)	
Other current liabilities			4,010	(	802)	
Other non-current liabilities		(	3,037)	(	3,306)	
Cash flows generated from operating			1,520,054		1,932,959	
Interest received			9,588		9,873	
Interest paid		(	17,967)	(	23,991)	
Income tax paid		(	126,413)	(	215,445)	
Net cash flows from operating activities			1,385,262		1,703,396	

(Continued)

# (English Translation of Consolidated Financial Statements Originally Issued in Chinese) Fulgent Sun International (Holding) Co., Ltd. and Subsidiaries

# Consolidated Statements of Cash Flows For the Years Ended December 31, 2020 and 2019 (Expressed in thousands of New Taiwan dollars)

	Note		2020		2019
Cash flows from investing activities					
Acquisition of financial assets at amortized cost		(\$	23,865)	(\$	61,428)
Acquisition of property, plant, and equipment	6(25)	(	1,240,894)	(	1,506,853)
Proceeds from disposal of property, plant and					
equipment			4,044		8,091
Acquisition of use-of-right assets	6(6)	(	1,428)	(	23,227)
Acquisition of intangible assets		(	1,180)	(	3,271)
Decrease (increase) in other non-current assets			3,523	(	82,062)
Decrease in refundable deposits			1,805		312
Net cash flows used in investing activities		(	1,257,995)	(	1,668,438 )
Cash flows from financing activities					
(Decrease) Increase in short-term loans	6(26)	(	272,559)		618,597
Proceeds from long-term debt	6(26)		-		204,411
Repayment of long-term debt	6(26)		-	(	214,171)
Payments of lease liabilities	6(6)(26)	(	61,461)	(	50,729)
Proceeds from issuing convertible bonds	6(26)		532,744		-
Repayments of convertible bonds	6(26)		-	(	5,300)
Cash dividends paid	6(16)	(	963,059)	(	588,178)
Proceeds from issuing shares	6(14)		750,000		165,114
Payments to acquire treasury shares	6(14)	(	57,583)		-
Changes in non-controlling interests					10,737
Net cash flows (used in) generated from financing					
activities		(	71,918)		140,481
Effects of exchange rate changes			139,005	(	115,038)
Net increase in cash and cash equivalents			194,354		60,401
Cash and cash equivalents at beginning of period			1,373,474		1,313,073
Cash and cash equivalents at end of period		\$	1,567,828	\$	1,373,474

#### (English Translation of Consolidated Financial Statements Originally Issued in Chinese)

Fulgent Sun International (Holding) Co., Ltd. and Subsidiaries

Notes to the Consolidated Financial Statements

For the Years Ended December 31, 2020 and 2019

(Expressed in thousands of New Taiwan dollars, Unless otherwise specified)

#### 1. Company History

Fulgent Sun International (Holding) Co., Ltd. (the "Company") was established in November 2009 in British Cayman Islands. The office is located at No. 76, Section 3, Yunlin Road, Douliu City, Yunlin County. The main business activities of the Company and its subsidiaries (the "Group") are the production and sale of sports and leisure outdoor footwear.

## 2. The Date of Authorisation for Issuance of the Financial Statements and Procedures for Authorisation

The consolidated financial statements were approved by the Board of Directors and published on February 26, 2021.

#### 3. Application of New Standards, Amendments and Interpretations

# (1) Effect of the adoption of new issuances of or amendments to International Financial Reporting Standards ("IFRS") as endorsed by the Financial Supervisory Commission ("FSC")

New standards, interpretations and amendments endorsed by FSC effective from 2020 are as follows:

Effective Date Cat by

New Standards, Interpretations and Amendments	the IASB
Amendments to IAS 1 and IAS 8, 'Disclosure initiative-definition of	
material'	January 1, 2020
Amendments to IFRS 3, 'Definition of a business'	January 1, 2020
Amendments to IFRS 9, IAS 39, and IFRS 7, 'Interest rate benchmark	
reform'	January 1, 2020
Amendments to IFRS 16, 'Covid-19-related rent concessions'	June 1, 2020 (Note)
Note: Earlier application from January 1, 2020 is allowed by FSC.	

The above standards and interpretations have no significant impact to the Group's financial condition and financial performance based on the Group's assessment.

# (2) Effect of new issuances of or amendments to IFRSs as endorsed by the FSC but not yet adopted by the Group

New standards, interpretations and amendments endorsed by the FSC effective from 2021 are as follows:

New/Revised/Amended Standards and Interpretations	Effective Date Set by the IASB
Amendments to IFRS 4, 'Extension of the temporary exemption from	
applying IFRS 9	January 1, 2021
Amendments to IFRS 9, IAS 39, IFRS 7, IFRS 4 and IFRS 16, 'Interest	
Rate Benchmark Reform—Phase 2'	January 1, 2021

The above standards and interpretations have no significant impact to the Group's financial condition and financial performance based on the Group's assessment.

#### (3) IFRSs issued by IASB but not yet endorsed by the FSC

New standards, interpretations and amendments issued by IASB but not yet included in the IFRSs as endorsed by the FSC are as follows:

New Standards, Interpretations and Amendments	Effective Date Set by the IASB	
Amendments to IFRS 3, 'Reference to the conceptual framework'	January 1, 2022	
Amendments to IFRS 10 and IAS 28, 'Sale or contribution of assets between an investor and its associate or joint venture'	To be determined by IASB	
IFRS 17, 'Insurance contracts'	January 1, 2023	
Amendments to IFRS 17, 'Insurance contracts'	January 1, 2023	
Amendments to IAS 1, 'Classification of liabilities as current or non-current'	January 1, 2023	
Amendments to IAS 1, 'Disclosure of accounting policies'	January 1, 2023	
Amendments to IAS 8, 'Definition of accounting estimates'	January 1, 2023	
Amendments to IAS 16, 'Property, plant and equipment: proceeds before intended use'	January 1, 2022	
Amendments to IAS 37, 'Onerous contracts— cost of fulfilling a contract'	January 1, 2022	
Annual improvements to IFRS Standards 2018–2020	January 1, 2022	

The above standards and interpretations have no significant impact to the Group's financial condition and financial performance based on the Group's assessment.

#### 4. Summary of Significant Accounting Policies

The principal accounting policies applied in the preparation of these consolidated financial statements are set out below. These policies have been consistently applied to all the periods presented, unless otherwise stated.

#### (1) Compliance statement

The consolidated financial statements of the Group have been prepared in accordance with the "Regulations Governing the Preparation of Financial Reports by Securities Issuers", International Financial Reporting Standards, International Accounting Standards, IFRIC Interpretations, and SIC Interpretations as endorsed by the FSC (collectively referred herein as the "IFRSs").

#### (2) Basis of preparation

A. Except for the following items, the consolidated financial statements have been prepared under the historical cost convention:

Financial assets and liabilities at fair value through profit or loss.

B.The preparation of financial statements in conformity with IFRSs requires the use of certain critical accounting estimates. It also requires management to exercise its judgement in the process of applying the Group's accounting policies. The areas involving a higher degree of judgement or complexity, or areas where assumptions and estimates are significant to the consolidated financial statements are disclosed in Note 5.

#### (3) Basis of consolidation

- A. Basis for preparation of consolidated financial statements:
  - (a) All subsidiaries are included in the Group's consolidated financial statements. Subsidiaries are all entities (including structured entities) controlled by the Group. The Group controls an entity when the Group is exposed, or has rights, to variable returns from its involvement with the entity and has the ability to affect those returns through its power over the entity.
    - Consolidation of subsidiaries begins from the date the Group obtains control of the subsidiaries and ceases when the Group loses control of the subsidiaries.
  - (b) Inter-company transactions, balances and unrealised gains or losses on transactions between companies within the Group are eliminated. Accounting policies of subsidiaries have been adjusted where necessary to ensure consistency with the policies adopted by the Group.
  - (c) Profit or loss and each component of other comprehensive income are attributed to the owners of the parent and to the non-controlling interests. Total comprehensive income is attributed to the owners of the parent and to the non-controlling interests even if this results in the non- controlling interests having a deficit balance.
  - (d) Changes in a parent's ownership interest in a subsidiary that do not result in the parent losing control of the subsidiary (transactions with non-controlling interests) are accounted for as equity transactions, i.e. transactions with owners in their capacity as owners. Any difference between the amount by which the non-controlling interests are adjusted and the fair value of the consideration paid or received is recognised directly in equity.
  - (e) When the Group loses control of a subsidiary, the Group remeasures any investment retained in the former subsidiary at its fair value. That fair value is regarded as the fair value on initial recognition of a financial asset or the cost on initial recognition of the associate or joint venture. Any difference between fair value and carrying amount is recognised in profit or loss. All amounts previously recognised in other comprehensive income in relation to the subsidiary are reclassified to profit or loss on the same basis as would be required if the related assets or liabilities were disposed of. That is, when the Group loses control of a subsidiary, all gains or losses previously recognised in other comprehensive income in relation to the subsidiary should be reclassified from equity to profit or loss, if such gains or losses would be reclassified to profit or loss when the related assets or liabilities are disposed of.

### B. Subsidiaries included in the consolidated financial statements:

				tage of ership
Name of Investor	Name of Subsidiary	Nature of business	December 31, 2020	
The Company	Capital Concord Enterprises Limited (Capital Concord Enterprises Limited H.K.)	Holding company; Sports Leisure Outdoor Footwear Production and Sales	100	100
Capital Concord Enterprises Limited H.K.	Fujian Laya Outdoor Products Co., Ltd. (Fujian Laya Co., Ltd.)	Distribution Agent and Import and Export Trade	100	100
Capital Concord Enterprises Limited H.K.	Laya Max Trading Co., Ltd. (Taiwan Laya)	Distribution Agent and Import and Export Trade	100	100
Capital Concord Enterprises Limited H.K.	Hong Kong Laya Outdoor Products (Hong Kong Laya)	Holding company	100	100
Capital Concord Enterprises Limited H.K.	Fujian Sunshine Footwear Co., Ltd. (Sunshine)	Sports Leisure Outdoor Footwear Production and Sales	100	100
Capital Concord Enterprises Limited H.K.	Sunny Footwear Co., Ltd. (Sunny)	Sports Leisure Outdoor Footwear Production and Sales	100	100
Capital Concord Enterprises Limited H.K.	Hubei Sunsmile Footwear Co., Ltd. (Sunsmile)	Sports Leisure Outdoor Footwear Production and Sales	100	100
Capital Concord Enterprises Limited H.K.	Fulgent Sun Footwear Co., Ltd. (Fulgent Sun)	Sports Leisure Outdoor Footwear Production	100	100
Capital Concord Enterprises Limited H.K. Capital Concord	Lin Wen Chih Sunbow Enterprises Co., Ltd. (Sunbow) Lin Wen Chih	Sports Leisure Outdoor Footwear Production and Sales	100	100
Enterprises Limited H.K.	Sunstone Garment Enterprises Co., Ltd. (Sunstone)	Processing and Sale of Clothing	91.27	91.27
Capital Concord Enterprises Limited H.K.	NGOC Hung Footwear Co., Ltd. (NGOC HUNG)	Sports Leisure Outdoor Footwear Production	100	100
Lin Wen Chih Sunbow Enterprises Co., Ltd.	Lin Wen Chih Sunlit Enterprises Co., Ltd. (Sunlit)	Land lease	100	100
Hong Kong Laya Outdoor Products	Fujian La Sportiva Co., Ltd. (La Sportiva)	Distribution Agent and Import and Export Trade	60	60

- C. Subsidiaries not included in the consolidated financial statements: None.
- D. Adjustment for subsidiaries with different balance sheet dates: None.
- E. Significant restrictions: None.
- F. Subsidiaries that have non-controlling interests that are material to the Group: None.

### (4) Foreign currency translation

The functional currencies of the Group's subsidiaries in the Republic of China, the People's Republic of China, and Southeast Asia are NTD, RMB, and VND and USD, respectively. The consolidated financial statements are presented using "New Taiwan dollars(NTD)" as the reporting currency.

### A. Foreign currency transactions and balances

- (a) Foreign currency transactions are translated into the functional currency using the exchange rates prevailing at the dates of the transactions or valuation where items are remeasured. Foreign exchange gains and losses resulting from the settlement of such transactions are recognised in profit or loss in the period in which they arise.
- (b) Monetary assets and liabilities denominated in foreign currencies at the period end are re-translated at the exchange rates prevailing at the balance sheet date. Exchange differences arising upon re-translation at the balance sheet date are recognised in profit or loss..
- (c) Non-monetary assets and liabilities denominated in foreign currencies held at fair value through profit or loss are re-translated at the exchange rates prevailing at the balance sheet date; their translation differences are recognised in profit or loss. Non-monetary assets and liabilities denominated in foreign currencies held at fair value through other comprehensive income are re-translated at the exchange rates prevailing at the balance sheet date; their translation differences are recognised in other comprehensive income. However, non- monetary assets and liabilities denominated in foreign currencies that are not measured at fair value are translated using the historical exchange rates at the dates of the initial transactions..
- (d) All other foreign exchange gains and losses based on the nature of those transactions are presented in the statement of comprehensive income within other income and expenses net or other gains and losses.

#### B. Translation of foreign operations

The operating results and financial position of all the group entities, associates and joint arrangements that have a functional currency different from the presentation currency are translated into the presentation currency as follows:

- (a) Assets and liabilities for each balance sheet presented are translated at the closing exchange rate at the date of that balance sheet;
- (b) Income and expenses for each statement of comprehensive income are translated at average exchange rates of that period; and
- (c) All resulting exchange differences are recognised in other comprehensive income.

### (5) Classification of current and non-current items

- A. Assets that meet one of the following criteria are classified as current assets; otherwise they are classified as non-current assets:
  - (a) Assets arising from operating activities that are expected to be realised, or are intended to be sold or consumed within the normal operating cycle;
  - (b) Assets held mainly for trading purposes;
  - (c) Assets that are expected to be realised within twelve months from the balance sheet date;

(d) Cash and cash equivalents, excluding restricted cash and cash equivalents and those that are to be exchanged or used to settle liabilities more than twelve months after the balance sheet date.

The Group classifies assets that do not meet any of the above criteria as non-current assets.

- B. Liabilities that meet one of the following criteria are classified as current liabilities; otherwise they are classified as non-current liabilities:
  - (a) Liabilities that are expected to be settled within the normal operating cycle;
  - (b) Liabilities arising mainly from trading activities;
  - (c) Liabilities that are to be settled within twelve months from the balance sheet date;
  - (d) Liabilities for which the repayment date cannot be extended unconditionally to more than twelve months after the balance sheet date. Terms of a liability that could, at the option of the counterparty, result in its settlement by the issue of equity instruments do not affect its classification.

The Group classifies liabilities that do not meet any of the above criteria as non-current liabilities.

### (6) Cash and cash equivalents

Cash equivalents refer to short-term, highly liquid investments that are readily convertible to known amounts of cash and which are subject to an insignificant risk of changes in value.

Time deposits that meet the definition above and are held for the purpose of meeting short-term cash commitments in operations are classified as cash equivalents.

### (7) Financial assets at fair value through profit or loss

- A. Financial assets at fair value through profit or loss are financial assets that are not measured at amortised cost or fair value through other comprehensive income.
- B. On a regular way purchase or sale basis, financial assets at fair value through profit or loss are recognised and derecognised using trade date accounting.
- C. At initial recognition, the Group measures the financial assets at fair value and recognises the transaction costs in profit or loss. The Group subsequently measures the financial assets at fair value, and recognises the gain or loss in profit or loss.
- D. The Group recognises the dividend income when the right to receive payment is established, future economic benefits associated with the dividend will flow to the Group and the amount of the dividend can be measured reliably.

#### (8) Financial assets at amortized cost

- A. Financial assets at amortized cost are those that meet all of the following criteria:
  - (a) The objective of the Group's business model is achieved by collecting contractual cash flows.
  - (b) The assets' contractual cash flows represent solely payments of principal and interest.
- B. On a regular way purchase or sale basis, financial assets at amortized cost are recognized and derecognized using trade date accounting.
- C. At initial recognition, the Group measures the financial assets at fair value plus transaction costs. Interest income from these financial assets is included in finance income using the effective interest method. A gain or loss is recognised in profit or loss when the asset is derecognised or impaired.

D. The Group's time deposits which do not fall under cash equivalents are those with a short maturity period and are measured at initial investment amount as the effect of discounting is immaterial.

#### (9) Accounts and notes receivable

- A. Accounts and notes receivable entitle the Group a legal right to receive consideration in exchange for transferred goods or rendered services.
- B. Accounts receivable and notes receivable refer to short-term accounts receivable and notes receivable without interest accrued; because the effect of discounting is insignificant, the Group has it measured by the original invoice amount.

### (10) <u>Impairment of financial assets</u>

For debt instruments measured at fair value through other comprehensive income and financial assets at amortised cost (including forward-looking information), at each reporting date, the Group recognises the impairment provision for 12 months expected credit losses if there has not been a significant increase in credit risk since initial recognition or recognises the impairment provision for the lifetime expected credit losses (ECLs) if such credit risk has increased since initial recognition after taking into consideration all reasonable and verifiable information that includes forecasts. On the other hand, for accounts receivable or contract assets that do not contain a significant financing component, the Group recognises the impairment provision for lifetime ECLs.

### (11) <u>De-recognition of financial assets</u>

The Group derecognises a financial asset when the contractual rights to receive the cash flows from the financial asset expire.

#### (12) Inventories

Inventories are stated at the lower of cost and net realisable value. Cost is determined using theweighted-average method. The cost of finished goods and work in progress comprises raw materials, direct labour, other direct costs and related production overheads (allocated based on normal operating capacity). It excludes borrowing costs. The item by item approach is used in applying the lower of cost and net realisable value. Net realisable value is the estimated selling price in the ordinary course of business, less the estimated cost of completion and applicable variable selling expenses.

#### (13) Property, plant, and equipment

- A.Property, plant, and equipment are initially recorded at cost. Borrowing costs incurred during the construction period are capitalized.
- B. Subsequent costs are included in the asset's carrying amount or recognized as a separate asset, as appropriate, only when it is probable that future economic benefits associated with the item will flow to the Group and the cost of the item can be measured reliably. The carrying amount of the replaced part is derecognized. All other repairs and maintenance are charged to profit or loss during the period in which they are incurred.
- C. Property, plant, and equipment are subsequently measured in cost mode with depreciation amortized using the straight-line method based on the period of depreciation except land for which no depreciation is to be amortized. If each component of property, plant, and equipment is significant, it is depreciated separately.
- D. The assets' residual values, useful lives and depreciation methods are reviewed, and

adjusted if appropriate, at each financial year-end. If expectations for the assets' residual values and useful lives differ from previous estimates or the patterns of consumption of the assets' future economic benefits embodied in the assets have changed significantly, any change is accounted for as a change in estimate under IAS 8, 'Accounting Policies, Changes in Accounting Estimates and Errors', from the date of the change. The estimated useful lives of property, plant and equipment are as follows:

Buildings and structures	2 to 50 years
Machinery and equipment	3 to 20 years
Transport equipment	3 to 20 years
Office equipment	3 to 11 years
Other equipment	1 to 21 years

#### (14) Leasing arrangements (lessee)—right-of-use assets/ lease liabilities

- A. Leases are recognised as a right-of-use asset and a corresponding lease liability at the date at which the leased asset is available for use by the Group. For short-term leases or leases of low- value assets, lease payments are recognised as an expense on a straight-line basis over the lease term..
- B. Lease liabilities include the net present value of the remaining lease payments at the commencement date, discounted using the incremental borrowing interest rate.

Lease payments are comprised of the following:

- (a) Fixed payments, less any lease incentives receivable;
- (b) Variable lease payments that depend on an index or a rate.

The Group subsequently measures the lease liability at amortised cost using the interest method and recognises interest expense over the lease term. The lease liability is remeasured and the amount of remeasurement is recognised as an adjustment to the right-of-use asset when there are changes in the lease term or lease payments and such changes do not arise from contract modifications.

- C. At the commencement date, the right-of-use asset is stated at cost comprising the following:
  - (a) The amount of the initial measurement of lease liability;
  - (b) Any lease payments made at or before the commencement date.

The right-of-use asset is measured subsequently using the cost model and is depreciated from the commencement date to the earlier of the end of the asset's useful life or the end of the lease term. When the lease liability is remeasured, the amount of remeasurement is recognised as an adjustment to the right-of-use asset.

#### (15) Intangible assets

Computer software is stated at cost and amortised on a straight-line basis over its estimated useful life of 3 to 15 years

### (16) Impairment of non-financial assets

The Group assesses at each balance sheet date the recoverable amounts of those assets where there is an indication that they are impaired. An impairment loss is recognised for the amount by which the asset's carrying amount exceeds its recoverable amount. The recoverable amount is the higher of an asset's fair value less costs to sell or value in use. When the circumstances or reasons for recognising impairment loss for an asset in prior

years no longer exist or diminish, the impairment loss is reversed. The increased carrying amount due to reversal should not be more than what the depreciated or amortised historical cost would have been if the impairment had not been recognised.

### (17) Borrowings

Borrowings comprise long-term and short-term bank borrowings.Borrowings are recognised initially at fair value, net of transaction costs incurred. Borrowings are subsequently stated at amortised cost; any difference between the proceeds (net of transaction costs) and the redemption value is recognised in profit or loss over the period of the borrowings using the effective interest method.

#### (18) Notes and accounts payable

- A.Accounts payable are liabilities for purchases of raw materials, goods or services and note payable are those resulting from operating and non-operating activities
- B.The short-term notes and accounts payable without bearing interest are subsequently measured at initial invoice amount as the effect of discounting is immaterial.

### (19) Financial liabilities at fair value through profit or loss

- A.Financial liabilities are classified in this category of held for trading if acquired principally for the purpose of repurchasing in the short-term
- B.At initial recognition, the Group measures the financial liabilities at fair value. All related transaction costs are recognised in profit or loss. The Group subsequently measures these financial liabilities at fair value with any gain or loss recognised in profit or loss.

### (20) Convertible bonds payable

Convertible bonds issued by the Group contain conversion options (that is, the bondholders have the right to convert the bonds into the Group's common shares by exchanging a fixed amount of cash for a fixed number of common shares), call options and put options. The Group classifies the bonds payable upon issuance as a financial asset, a financial liability or an equity instrument in accordance with the contract terms. They are accounted for as follows:

- 1. The embedded conversion options, call options and put options are recognised initially at net fair value as 'financial assets or financial liabilities at fair value through profit or loss'. They are subsequently remeasured and stated at fair value on each balance sheet date; the gain or loss is recognised as 'gain or loss on valuation of financial assets or financial liabilities at fair value through profit or loss'
- 2. The host contracts of bonds are initially recognised at the residual value of total issue price less the amount of 'inancial assets or financial liabilities at fair value through profit or loss'as stated above. Any difference between the initial recognition and the redemption value is accounted for as the premium or discount on bonds payable and subsequently is amortised in profit or loss as an adjustment to the 'finance costs' over the period of circulation using the effective interest method.
- 3. The conversion right embedded in the convertible corporate bonds payable issued by the Group is in line with the definition of equity. When it is originally recognized, it is recognized and booked in the "capital surplus stock options" for the issuance amount net of the aforementioned "financial assets or liabilities at fair value through profit or loss" and "net corporate bonds payable." Also, it will not be re-measured in the future.
- 4. Any transaction costs directly attributable to the issuance are allocated to each liability

component in proportion to the initial carrying amount of each abovementioned item.

- 5. When bondholders exercise conversion options, the liability component of the bonds (including bonds payable and financial assets or financial liabilities at fair value through profit or loss') shall be remeasured on the conversion date. The issuance cost of converted common shares is the total book value of the abovementioned liability component and 'capital surplus—share options.
- 6. When the holders of corporate bonds can execute the right of puts within the next year, the corporate bonds payable should be classified as current liabilities. The corporate bonds payable that are without the right of put exercised after the deadline for exercising the right of puts should be reversed to non-current liabilities.

### (21) <u>Derecognition of financial liabilities</u>

A financial liability is derecognised when the obligation specified in the contract is either discharged or cancelled or expires.

### (22) Offsetting financial instruments

Financial assets and liabilities are offset and reported in the net amount in the balance sheet when there is a legally enforceable right to offset the recognised amounts and there is an intention to settle on a net basis or realise the asset and settle the liability simultaneously.

### (23) Non-hedging derivatives

Non-hedging derivatives are initially recognised at fair value on the date a derivative contract is entered into and recorded as financial assets or financial liabilities at fair value through profit or loss. They are subsequently remeasured at fair value and the gains or losses are recognised in profit or loss..

#### (24) Employee benefits

#### A. Short-term employee benefits

Short-term employee benefits are measured at the undiscounted amount of the benefits expected to be paid in respect of service rendered by employees in a period and should be recognised as expense in that period when the employees render service.

#### B. Pension

For defined contribution plans, the contributions are recognised as pension expense when they are due on an accrual basis. Prepaid contributions are recognised as an asset to the extent of a cash refund or a reduction in the future payments.

### C. Employees' bonuses and directors' remuneration

Employees' bonuses and directors' remuneration are recognized as expenses and liabilities, provided that such recognition is required under legal or constructive obligation and those amounts can be reliably estimated. Any difference between the resolved amounts and the subsequently actual distributed amounts is accounted for as changes in estimates. If employee compensation is paid by shares, the Group calculates the number of shares based on the closing price at the previous day of the board meeting resolution.

#### (25) Employee share-based payment

For the equity-settled share-based payment arrangements, the employee services received are measured at the fair value of the equity instruments granted at the grant

date, and are recognised as compensation cost over the vesting period, with a corresponding adjustment to equity. The fair value of the equity instruments granted shall reflect the impact of market vesting conditions and non-vesting conditions. Compensation cost is subject to adjustment based on the service conditions that are expected to be satisfied and the estimates of the number of equity instruments. that are expected to vest under the non-market vesting conditions at each balance sheet date. Ultimately, the amount of compensation cost recognised is based on the number of equity instruments that eventually vest.

#### (26) Income tax

- A.The tax expense for the period comprises current and deferred tax. Tax is recognized in profit or loss, except to the extent that it relates to items recognized in other comprehensive income or items recognized directly in equity, in which cases the tax is recognized in other comprehensive income or equity.
- B.The current income tax expense is calculated on the basis of the tax laws enacted or substantively enacted at the balance sheet date in the countries where the Company and its subsidiaries operate and generate taxable income. Management periodically evaluates positions taken in tax returns with respect to situations in accordance with applicable tax regulations. It establishes provisions where appropriate based on the amounts expected to be paid to the tax authorities. An additional tax is levied on the unappropriated retained earnings and is recorded as income tax expense in the year the stockholders resolve to retain the earnings.
- C.Deferred tax is recognised, using the balance sheet liability method, on temporary differences arising between the tax bases of assets and liabilities and their carrying amounts in the consolidated balance sheet. However, the deferred tax is not accounted for if it arises from initial recognition of goodwill or of an asset or liability in a transaction other than a business combination that at the time of the transaction affects neither accounting nor taxable profit or loss. Deferred tax is provided on temporary differences arising on investments in subsidiaries, except where the timing of the reversal of the temporary difference is controlled by the Group and it is probable that the temporary difference will not reverse in the foreseeable future. Deferred tax is determined using tax rates (and laws) that have been enacted or substantially enacted by the balance sheet date and are expected to apply when the related deferred tax asset is realised or the deferred tax liability is settled.
- D. Deferred tax assets are recognised only to the extent that it is probable that future taxable profitwill be available against which the temporary differences can be utilised. At each balance sheet date, unrecognised and recognised deferred tax assets are reassessed.
- E. Current income tax assets and liabilities are offset and the net amount reported in the balance sheet when there is a legally enforceable right to offset the recognised amounts and there is an intention to settle on a net basis or realise the asset and settle the liability simultaneously. Deferred tax assets and liabilities are offset on the balance sheet when the entity has the legally enforceable right to offset current tax assets against current tax liabilities and they are levied by the same taxation authority on either the same entity or different entities that intend to settle on a net basis or realise the asset and settle the liability simultaneously..

### (27) Share capital

- A. Ordinary shares are classified as equity. Incremental costs directly attributable to the issue of new shares or stock options are shown in equity as a deduction, net of tax, from the proceeds.
- B. When the Company repurchases the Company's equity share capital that has been issued, the consideration paid, including any directly attributable incremental costs (net of income taxes) is deducted from equity attributable to the Company's equity holders. When such shares are subsequently reissued, the difference between their book value and any consideration received, net of any directly attributable incremental transaction costs and the related income tax effects, is included in equity attributable to the Company's equity holders.

#### (28) Dividends

Dividends are recorded in the Company's financial statements in the period in which they are resolved by the Company's shareholders. Cash dividends are recorded as liabilities; stock dividends are recorded as stock dividends to be distributed and are reclassified to ordinary shares on the effective date of new shares issuance.

#### (29) Recognition of revenue

#### A. Product sales

- (a) The Group is engaged in the production and sale of sports and leisure outdoor shoes. Sales are recognised when control of the products has transferred, being when the products are delivered to the wholesaler, the wholesaler has full discretion over the channel and price to sell the products, and there is no unfulfilled obligation that could affect the wholesaler's acceptance of the products. Delivery occurs when the products have been shipped to the specific location, the risks of obsolescence and loss have been transferred to the wholesaler, and either the wholesaler has accepted the products in accordance with the sales contract, or the Group has objective evidence that all criteria for acceptance have been satisfied.
- (b) Part of the Group's sales income from the sale of sports and leisure outdoor shoes is recognized at the contract price net of the estimated sales discount. The sales discount offered to customers is usually calculated on the basis of cumulative sales over 12 months. The Group estimates the sales discount based on historical experience. The income recognition amount is limited to the part that is most unlikely to undergo a significant reverse in the future and the amount is to be updated on each balance sheet date. The estimated sales discount payable to customers as of the balance sheet date is recognized as a refund liability. The payment terms for sales transactions are due within 30~120 days after the shipment date, which is consistent with market practice. Therefore, it is concluded that the contract does not include significant financial components.
- (c) A receivable is recognised when the goods are delivered as this is the point in time that the consideration is unconditional because only the passage of time is required before the payment is due.

### B. Financial components

The Group has contracts signed with customers to have the promised commodity or service delivered and the payment made within one year or shorter; therefore, the Group has not adjusted the transaction price to reflect the time value of money.

### (30) Government grants

Government grants will be recognized at fair value when it can be reasonably assured that the enterprise will comply with the conditions attached to the government grant and that the grant will be received. If the nature of the government grant is to compensate the Group for expenses incurred, the government grant will be recognized in profit and loss on a systematic basis during the period when the related expenses are incurred. Government grants related to property, plant, and equipment are recognized as non-current liabilities and are recognized in profit and loss on a straight-line basis based on the estimated useful lives of the relevant assets.

### (31) Operating segment

Operating segments are reported in a manner consistent with the internal reporting provided to the chief operating decision maker. The Group's chief operating decision maker, who is responsible for allocating resources and assessing performance of the operating segments, has been identified as the Board of Directors that makes strategic decisions.

### 5. <u>Critical Accounting Judgements, Estimates and Key Sources of Assumption Uncertainty</u>

The preparation of these consolidated financial statements requires management to make critical judgements in applying the Group's accounting policies and make critical assumptions and estimates concerning future events. Assumptions and estimates may differ from the actual results and are continually evaluated and adjusted based on historical experience and other factors. Such assumptions and estimates have a significant risk of causing a material adjustment to the carrying amounts of assets and liabilities within the next financial year; and the related information is addressed below:

### (1) Critical judgements in applying the Group's accounting policies

None.

#### (2) Critical accounting estimates and assumptions

#### Evaluation of inventories

As inventories are stated at the lower of cost and net realisable value, the Group must determine the net realisable value of inventories on balance sheet date using judgements and estimates. Due to the rapid technology innovation, the Group evaluates the amounts of normal inventory consumption, obsolete inventories or inventories without market selling value on balance sheet date, and writes down the cost of inventories to the net realisable value. Such an evaluation of inventories is principally based on the demand for the products within the specified period in the future. Therefore, there might be material changes to the evaluation.

### 6. Explanation of Significant Accounts

### (1) Cash and cash equivalents

	I	December 31, 2020	De	cember 31, 2019
Cash on hand and revolving funds	\$	4,906	\$	6,644
Checking deposits & demand deposits		1,117,222		1,055,034
Time deposits		445,700		311,796
Total	\$	1,567,828	\$	1,373,474

- A. The financial institutions of the Group have good credit quality, and the Group has dealings with several financial institutions to distract credit risk; therefore, the default is almost unlikely.
- B. The Group classifies time deposits with an original maturity of more than 3 months and not meeting short-term cash commitments as financial assets at amortized cost and presents them under "other current assets". The amounts as of December 31, 2020, and 2019 were NT\$43,617 and NT\$43,050 respectively.
- C. For restricted bank deposits of the Group, refer to Note 6(7).

### (2) Financial assets (liabilities) at fair value through profit or loss

Item	Decemb	er 31, 2020	Decemb	er 31, 2019
Non-current items:				
Financial assets mandatorily				
measured at fair value through				
profit or loss				
<ul> <li>Listed company stock</li> </ul>	\$	9,289	\$	4,626
<ul> <li>Convertible corporate bond</li> </ul>				
redemption and sale rights		_		28
Total	\$	9,289	\$	4,654
Item	Decemb	er 31, 2020	Decemb	er 31, 2019
Non-current items:				
Financial liabilities mandatorily				
measured at fair value through				
profit or loss				
<ul> <li>Convertible corporate bond redemption and sale rights</li> </ul>				
Financial liabilities mandatorily measured at fair value through				

- A. The convertible corporate bonds the Group held the right to redeem and sell in the year ended December 31, 2020 and 2019, with recognized gains, were NT\$122 and NT\$6,099 respectively.
- B. The shares of listed companies the Group held in the year ended December 31, 2020 and 2019, with recognized gains, were NT\$4,663 and NT\$2,772 respectively.
- C. The Group has not pledged any financial assets at fair value through profit or loss.

### (3) Accounts receivable, net

	Decen	nber 31, 2020	Decen	nber 31, 2019
Accounts receivable	\$	2,275,370	\$	2,338,138
Less: Allowance for impairment	(	4,820)	(	8,715)
	\$	2,270,550	\$	2,329,423

A.The age analysis of accounts receivable is as follows:

	December 31, 2020		Decen	nber 31, 2019
Current	\$	2,209,713	\$	2,265,039
Overdue 0 to 90 days		55,215		63,904
Overdue 91 to 180 days		3,632		553
Overdue 181 to 365 days		3,650		1,805
Over 365 days past due		3,160		6,837
	\$	2,275,370	\$	2,338,138

The above information is based on the number of overdue days for the aging analysis.

- B.The balances of accounts receivable as of December 31, 2020 and 2019 were generated by the customer contracts. The balance of accounts receivable from the customer contracts as of January 1, 2019 was NT\$2,140,291.
- C.The amount of the maximum credit risk of the Group's accounts receivables as of December 31, 2020 and 2019, regardless of the collateral or other credit enhancements held, was the book value of each type of accounts receivables.
- D. For relevant credit risk information, refer to Note 12(2).

#### (4) <u>Inventories</u>

			Dece	ember 31, 2020							
		Allowance for									
	inventory market										
			de	ecline and							
		Cost	obs	solescence	Carryi	ng amounts					
Merchandise inventory	\$	9,152	(\$	2,192)	\$	6,960					
Raw material		503,558	(	38,320)		465,238					
Work in process		673,418	(	11,234)		662,184					
Finished goods		1,086,168	(	42,178)		1,043,990					
Inventory in-transit		551,849		-		551,849					
Total	\$	2,824,145	(\$	93,924)	\$	2,730,221					
		_	Dece	ember 31, 2019	•						
			All	owance for							
			inve	ntory market							
			de	ecline and							
		Cost	obs	solescence	Carryi	ng amounts					
Merchandise inventory	\$	59,700	(\$	12,717)	\$	46,983					
Raw material		575,075	(	46,524)		528,551					
Work in process		520,857	(	5,357)		515,500					
Finished goods		719,118	(	20,073)		699,045					
Inventory in-transit		352,362		<u>-</u>		352,362					
Total	\$	2,227,112	(\$	84,671)	\$	2,142,441					

The cost of inventories recognized by the Group as expenses in the current period is as follows:

	Y	ear Ended	Year Ended		
	Dece	mber 31,2020	Dece	mber 31,2019	
Cost of inventories sold	\$	8,954,895	\$	10,303,289	
Inventory valuation losses (gain from					
price recovery)		9,253	(	81)	
Inventory scrap loss		2,957		988	
Stock (gain)loss	(	3,421)		10,158	
Recognized as expenses	(	3,053)	(	3,129)	
Effect of exchange rate changes		3,006		2,694	
	\$	8,963,637	\$	10,313,919	

The Group recognized a reduction in the cost of goods sold due to a rebound in the net realizable value of inventory that had been listed as loss of price for the year ended December 31, 2019.

# (5) Property, plant, and equipment

						2	020					
									Е	ffect of		
Cost			Inc	crease in the	Dec	rease in the	Trai	nsfer in the	excl	nange rate		
	Ope	ening Balance		period		period	-	period	c	hanges	En	ding Balance
Land	\$	294,826	\$	620	\$	-	\$	3,051	(\$	14,882)	\$	283,615
Buildings		3,536,434		165,147	(	19,323)		462,477	(	93,622)		4,051,113
Machinery equipment		3,066,318		332,159	(	128,073)		82,938	(	49,171)		3,304,171
Transport equipment		98,181		14,908	(	4,241)	(	30,018)	(	2,054)		76,776
Office equipment		41,732		3,213	(	4,740)		240		1,409		41,854
Others		1,315,524		168,784	(	104,593)		44,490		16,957		1,441,162
Construction in												
progress		630,715		318,491			(	529,789)	(	22,787)		396,630
	\$	8,983,730	\$	1,003,322	(\$	260,970)	\$	33,389	(\$	164,150)	\$	9,595,321
									Е	ffect of		
Accumulated			Inc	crease in the	Dec	rease in the	Trai	nsfer in the	excl	nange rate		
depreciation	Ope	ening Balance		period		period		period	c	hanges	En	ding Balance
Buildings	(\$	1,002,398)	(\$	170,429)	\$	15,681	\$	_	\$	4,919	(\$	1,152,227)
Machinery equipment	(	1,328,739)	(	252,006)		121,908		-	(	3,327)	(	1,462,164)
Transport equipment	(	59,332)	(	7,500)		4,241		10,394		907	(	51,290)
Office equipment	(	35,106)	(	3,184)		4,720		-	(	1,085)	(	34,655)
Others	(	830,799)	(	223,347)		102,335 (		10,394)	(	12,012)	(	974,217)
	(\$	3,256,374)	(\$	656,466)	\$	248,885	\$	_	(\$	10,598)	(\$	3,674,553)
	\$	5,727,356									\$	5,920,768

									Е	ffect of		
Cost			Inc	rease in the	Dec	rease in the	Trai	nsfer in the	excl	nange rate		
	Ope	ening Balance		period		period		period	c	hanges		ing Balance
Land	\$	302,054	\$	-	\$	-	\$	-	(\$	7,228)	\$	294,826
Buildings		3,214,325		234,964	(	425)		185,614	(	98,044)		3,536,434
Machinery equipment		2,483,953		578,218	(	97,565)		178,793	(	77,081)		3,066,318
Transport equipment		92,163		9,346	(	668)	(	120)	(	2,540)		98,181
Office equipment		40,590		2,553	(	611)		519	(	1,319)		41,732
Others		1,188,306		143,554	(	30,861)		49,250	(	34,725)		1,315,524
Construction in												
progress		521,341		504,688		<u>-</u>	(	382,612)	(	12,702)		630,715
	\$	7,842,732	\$	1,473,323	(\$	130,130)	\$	31,444	(\$	233,639)	\$	8,983,730
					<u> </u>						<u> </u>	
									Е	ffect of		
Accumulated			Inc	rease in the	Dec	rease in the	Trai	nsfer in the	excl	nange rate		
depreciation	Ope	ening Balance		period		period		period		hanges	End	ing Balance
Buildings	(\$	887,467)	(\$	150,389)	\$	403	\$	-	\$	35,055	(\$	1,002,398)
Machinery equipment	(	1,232,709)	(	225,742)		80,656		26		49,030	(	1,328,739)
Transport equipment	(	55,023)	(	6,777)		668		14		1,786	(	59,332)
Office equipment	(	34,599)	(	2,332)		611 (		26)		1,240	(	35,106)
Others	(	702,665)	(	186,719)		30,840 (		14)		27,759	(	830,799)
	(\$	2,912,463)	(\$	571,959)	\$	113,178	\$	_	\$	114,870	(\$	3,256,374)
	\$	4,930,269									\$	5,727,356
												, ,

For property, plant, and equipment provided by the Group as collateral as of December 31, 2020 and 2019, refer to Note 8.

### (6) Lease arrangements - Lessee

- A. The Group's leased assets include land, buildings, and official vehicles. The lease contract usually lasts from 1 to 50 years. The lease contract is negotiated individually and contains various terms and conditions. There are no restrictions except that the leased assets may not be used as loan guarantees.
- B. The carrying amount of the right-of-use assets and the depreciation expense recognized were as follows:

Item	-	ember 31, 2020	 December 31, 2019
	Car	rying amount	Carrying amount
Land	\$	595,584	\$ 576,970
Buildings		350,762	198,912
Transportation Equipment			
(official vehicles)		<u>-</u>	 27
	\$	946,346	\$ 775,909
	-	Year Ended ember 31,2020	 Year Ended December 31,2019
	D	epreciation	Depreciation
Land	\$	22,851	\$ 34,568
Buildings		20,613	9,482
Transportation Equipment (official vehicles)		39	165
	\$	43,503	\$ 44,215

C. The Group's right-of-use assets increased NT\$\$280,243 and NT\$\$178,087 in year ended December 31, 2020 and 2019 respectively.

D. The profit and loss item related to the lease contract is as follows:

	 ear Ended nber 31,2020	Year Ended December 31,2019		
Items affecting current profit and loss:				
Interest expense on lease				
liability	\$ 4,483	\$	3,048	
Cost relates to short-term lease contract	1,739		1,575	

E. The Group's cash flows used in leases totaled NT\$64,628 and NT\$75,531 in year ended December 31, 2020 and 2019 respectively.

### (7) Other current assets and other non-current assets

Item	Decem	aber 31, 2020	December 31, 2019		
Current:		_			
Financial assets at amortized cost -	\$				
Restricted bank deposits		39,106	\$	19,805	
Financial assets at amortized cost -					
Time deposits		43,617		43,050	
Others		81,661		35,145	
Total	\$	164,384	\$	98,000	
Item	Decem	ber 31, 2020	Decemb	per 31, 2019	
Non-current:		_		_	
Prepaid land and equipment	\$	328,604	\$	57,686	
Refundable deposits		2,884		4,821	
Others		12,051		77,962	
Total	\$	343,539	\$	140,469	

Note: For other current assets and other non-current assets provided by the Group as collateral as of December 31, 2020 and 2019, refer to Note 8.

## (8) Current Borrowings

Loan Type	Dec	ember 31, 2020	Interest rate range	Collateral	
Credit loans	\$	1,322,960	0.597%~0.736%	Note	
Loan Type	Dec	cember 31, 2019	Interest rate range	Collateral	
Credit loans	\$	1,669,050	0.730%~2.260%	Note	

Note: For property, plant, and equipment provided by the Group as collateral, refer to Note 8. (9) <u>Other payables</u>

	Decem	ber 31, 2020	December 31, 2019	
Accrued salaries	\$	523,900	\$	493,937
Dividends		389,623		-
Payables on equipment		337,623		270,888
Others		140,337		115,733
Total	\$	1,391,483	\$	880,558

### (10) Bonds payable

Domestic fourth unsecured
convertible corporate bonds
Domestic fifth unsecured convertible
corporate bonds
Less: Discount on corporate bonds
payable
Total

	December 31, 2020	December 31, 2019			
\$	-	\$	71,100		
	500,000		-		
(	16,180) 483,820	(	1,320) 69,780		

- A. The fourth unsecured convertible corporate bonds in the Republic of China, issued by the Board of Directors of the Company on August 6, 2018, were as follows:
  - (A) The conditions for issuing the fourth unsecured convertible corporate bonds of the Company were as follows:
    - a. With the approval of the competent authority, the Company raised and issued the 4th unsecured convertible corporate bonds in Taiwan, totaling NT\$1,000,000, with a par value of NT\$100,000 and a coupon interest rate of 0%. The convertible corporate bond was issued for 3 years and circulated from October 2, 2018 to October 2, 2021. When the convertible corporate bond matures, it will be repaid in cash at the face value of the bond. The convertible corporate bond was listed at Gre Tai Securities Market Exchange on October 2, 2018.
    - b. The convertible corporate bondholder may at any time request the Company for conversion to its common stock from the next 3 months after the issuance of the bond to the expiration date, except for the period of suspension of the transfer according to the regulations or decrees. The rights and obligations of the convertible corporate bondholder are the same as those of the original common stock.
    - c. The conversion price of the convertible corporate bond is set at NT\$54.5 per share at the time of issue, and the conversion price of the convertible corporate bond is determined according to the prescribed model stipulated in the conversion method, and the conversion price will be in case of the Company's anti-dilution clause. It will be adjusted according to the model set out in the conversion method.
    - d. Within 40 days before the convertible corporate bond is issued 2 full years, the bondholder may require the Company to redeem the convertible corporate bond in cash at 101.0025% of the face value of the bond.
    - e. When the convertible corporate bond is issued 3 months from the next day to the first 40 days after the expiration of the issuance period, the 30 consecutive business days of the closing price of the common stock of the Company will exceed 30% of the conversion price at that time; the Company will notify the creditors within 30 business days thereafter and withdraw the outstanding bonds in cash on the basis of the day of recovery based on the bond value. When the convertible corporate bond is issued 3 months, When the balance of the convertible corporate bond is less than 10% of the total issued in the first 40 days before the expiration of the issuance period, the Company will have to withdraw all its bonds in cash at any time thereafter based on the denomination of the bonds.
    - f. As per the conversion method, all of the Company's recovered (including purchased from the Securities Merchants Business Offices), repaid or converted convertible corporate bond will be revoked, no longer be sold or issued, and the attached conversion rights will be revoked accordingly.

- (B) As of December 31, 2020, the convertible corporate bond of NT\$100,000 was fully converted to 19,257 thousand shares of common stock. After the issuance of the convertible corporate bond, when the common stock issued by the Company has increased or the Company distributes cash dividends on the common stock, the Company should adjust the conversion price of this bond based on the ratio of current price per share on the ex-dividend date according to the prescribed formula. The convertible corporate bond was fully converted on October 6, 2020 and delisted on October 14, 2020.
- (C) When issuing the convertible corporate bond, the Company will, in accordance with the International Accounting Standards No.32, separate the conversion rights of equity from the constituent elements of the liabilities, and account for the "capital surplus stock options." The balance on December 31, 2020 was NT\$0. The other is the right to buy back and sell back. According to the International Financial Reporting Standard No. 9, because of the economic characteristics of the goods that are in debt with the principal contract, the relationship between economic characteristics and risk is not closely related, so it is separated and list as the net account of "financial assets or financial liabilities at fair value through profit or loss." The effective interest rate of the principal contract obligation after separation is 1.066%.
- B.The fifth unsecured convertible corporate bonds in the Republic of China, issued by the Board of Directors of the Company on April 30, 2020, were as follows:
- (A) The conditions for issuing the fifth unsecured convertible corporate bonds of the Company were as follows:
  - a. With the approval of the competent authority, the Company raised and issued the 5th unsecured convertible corporate bonds in Taiwan, totaling NT\$500,000, with a par value of NT\$100,000 and a coupon interest rate of 0%. The convertible corporate bond was issued for 3 years and circulated from August 17, 2020 to August 17, 2023. When the convertible corporate bond matures, it will be repaid in cash at the face value of the bond. The convertible corporate bond was listed at Gre Tai Securities Market Exchange on August 17, 2020.
  - b. The convertible corporate bondholder may at any time request the Company for conversion to its common stock from the next 3 months after the issuance of the bond to the expiration date, except for the period of suspension of the transfer according to the regulations or decrees. The rights and obligations of the convertible corporate bondholder are the same as those of the original common stock.
  - c. The conversion price of the convertible corporate bond is set at NT\$112 per share at the time of issue, and the conversion price of the convertible corporate bond is determined according to the prescribed model stipulated in the conversion method, and the conversion price will be in case of the Company's anti-dilution clause. It will be adjusted according to the model set out in the conversion method.
  - d. Within 40 days before the convertible corporate bond is issued 2 full years, the bondholder may require the Company to redeem the convertible corporate bond in cash at 101.0025% of the face value of the bond.
  - e. When the convertible corporate bond is issued 3 months from the next day to the first 40 days after the expiration of the issuance period, the 30 consecutive business days of the closing price of the common stock of the Company will exceed 30% of the conversion price at that time; the Company will notify the creditors within 30 business days thereafter and withdraw the outstanding bonds in cash on the basis of the day of recovery based on the bond value. When the convertible corporate bond is issued 3 months, When the balance of the convertible corporate bond is less than

- 10% of the total issued in the first 40 days before the expiration of the issuance period, the Company will have to withdraw all its bonds in cash at any time thereafter based on the denomination of the bonds.
- f. As per the conversion method, all of the Company's recovered (including purchased from the Securities Merchants Business Offices), repaid or converted convertible corporate bond will be revoked, no longer be sold or issued, and the attached conversion rights will be revoked accordingly.
- (B) As of December 31, 2020, the convertible corporate bond of NT\$500,000 was not yet converted to the common stock. After the issuance of the convertible corporate bond, when the common stock issued by the Company has increased or the Company distributes cash dividends on the common stock, the Company should adjust the conversion price of this bond based on the ratio of current price per share on the ex-dividend date according to the prescribed formula. At present, the conversion price for the convertible corporate bond is NT\$109.9 per share.
- (C) When issuing the convertible corporate bond, the Company will, in accordance with the International Accounting Standards No.32, separate the conversion rights of equity from the constituent elements of the liabilities, and account for the "capital surplusstock options." The balance on December 31, 2020 was NT\$48,201. The other is the right to buy back and sell back. According to the International Financial Reporting Standard No. 9, because of the economic characteristics of the goods that are in debt with the principal contract, the relationship between economic characteristics and risk is not closely related, so it is separated and list as the net account of "financial assets or financial liabilities at fair value through profit or loss." The effective interest rate of the principal contract obligation after separation is 1.066%.

#### (11) Other non-current liabilities

Item	Decei	mber 31, 2020	Decem	ber 31, 2019
Non-current:				
Deferred government grants	\$	120,529	\$	122,016
Other non-current liabilities - others		91,516		90,326
Total	\$	212,045	\$	212,342

#### (12) Pension

- A. Since July 1, 2005, the Group's subsidiary Capital Concord Enterprises Limited H.K., Taiwan Branch, and Taiwan Laya have set up a defined retirement scheme according to the "Labor Pension Act," which is applicable to employees of this nationality. The Group has paid the labor pension to 6% of the monthly salary of the labor pension system applicable to the employee's choice of the "Labor Pension Act," the personal accounts of the Bureau of Labor Insurance, and the payment of employees' pensions are collected on the basis of the pensions of employees' personal pensions and the amount of accumulated income or by a pension. As of the year ended December 31, 2020 and 2019, the pensions recognized by the Group in accordance with the above regulations were NT\$6,492 and NT\$5,788 respectively.
- B. In accordance with the regulations of the People's Republic of China, the Group's second-tier subsidiaries in China set aside the pension (on May 1, 2019, the rate of pension insurance in all provinces and cities in China was reduced to 16%) monthly at 16%~20% of the total local staff's salaries (Sunny and Sunshine: 16%~18%; Sunsmile: 16%~19%; Fujian Laya and La Sportiva: 16%~20%). Each employee's pension is managed and arranged by the government, and the Group is solely obliged to set aside

- the pension. As of the year ended December 31, 2020 and 2019, the pensions recognized by the Group's second-tier subsidiaries in China in accordance with the above regulations were NT\$29,078 and NT\$64,520 respectively.
- C. The Group's subsidiaries, Fulgent Sun Footwear (Vietnam) and NGOC HUNG Footwear (Vietnam), are subject to the relevant local regulations. According to the local government regulations, the pension fund for employees' retirement pension is payable monthly at a certain percentage of the total wage and paid to the relevant competent authorities. The Group has no further obligation except monthly payment. As of the year ended December 31, 2020 and 2019, the pensions recognized by the Group in accordance with the above regulations were NT\$117,296 and NT\$99,022 respectively.

### (13) Share-based payments

A. The Group's share-based payment agreements for the year ended December 31, 2020 and 2019 were as follows:

Type of agreement	Grant date	Quantity Grant date (thousand shares)		Vesting Conditions
Share issuance reserved for employee subscription	2020.08.04	1,500 units	-	Vested immediately

B. The Group uses the Black-Scholes model to estimate the fair value of the stock options in its share-based payments on the grant date. The relevant information is as follows:

							U	nit: NT\$
Type of Agreement	Grant date	Share price	Exercise price	Expected Volatility (Note)	Expected Duration	Expected dividend s	Risk-free Interest Rate	Fair value per unit
Equity offering to employees	2020.08.04	\$ 105	\$ 75	52.58%	0.15 years	-	0.24%	\$30.38

Note: Expected volatility refers to the volatility of stock prices in a period of time in the future, and is estimated based on the standard deviation of stock returns in a specific period.

C. Expenses arising from share-based payments were as follows:

	Year Ended		Year Ended	
	December 31,2020		December 31,2019	
Equity settlement	\$	45,570	\$	_

#### (14) Share capital

A. On August 6, 2018, the Company adopted a cash capital increase plan by the Board of Directors, which issued 6,000 thousand common stock with cash capital increase and declared to the FSC on September 7, 2018; the issue price was NT\$38.5 per share, the base date of capital increase was January 11, 2019, and the amount raised was NT\$231,000. The shares were respectively charged NT\$65,886 and NT\$165,114 in December 2018 and January 2019.

- B. On April 30, 2020, the Company adopted a cash capital increase plan by the Board of Directors, which issued 10,000 thousand common stock with cash capital increase and declared to the FSC on June 9, 2020; the issue price was NT\$75 per share, the base date of capital increase was October 5, 2020, and the amount raised was NT\$750,000. The payments for shares were fully received on October 5, 2020.
- C. On December 31, 2020, the Company's rated capital was NT\$3,000,000, divided into 300 million shares; the paid-in-capital was NT\$1,861,950, with the denomination of NT\$10 per share.

The adjustment made to the Company's outstanding common stock shares at the beginning and end of the period is as follows:

	2020	Unit: Thousand Shares 2019
January 1	174,757	146,274
Cash capital increase	10,000	6,000
Conversion of convertible corporate bonds	1,438	22,483
Redemption of shares	( 660)	-
December 31	185,535	174,757

### D. Treasury stocks

(A) Reason for buyback and number of treasury stocks bought back:

		December 31, 2020				
		Number of Shares				
Shareholder	Reason for Buyback	(in Thousands)	Carrying A	mount		
The Company	Transfer to employees	660	\$	57,583		

- (B) According to the Securities and Exchange Act, the number of shares bought back under shall not exceed 10% of the total number of issued and outstanding shares of the Company. The total amount of the shares bought back shall not exceed the amount of retained earnings plus premium on capital stock plus realized capital surplus.
- (C) According to the Securities and Exchange Act, treasury stocks held by the Company shall not be pledged; before the transfer, the shareholder's rights shall not be enjoyed.
- (D) According to the Securities and Exchange Act, the shares bought back by the Company shall be transferred to employees within 5 years from the date of buyback. The shares not transferred within the said time limit shall be deemed as not issued by the Company, and amendment registration shall be processed for cancellation. Where the buyback is required to maintain the company's credit and shareholders' rights and interests, amendment registration for cancellation shall be effected within six months from the date of buyback.

### (15) Capital surplus

A. According to the Company Act, the excess of the income from the issuance of shares in excess of the coupon amount and the capital surplus of the received gift shall, in addition to being used to make up for the loss, be issued to new shares or cash in proportion to the original shares of the shareholders when the Company has no

accumulated losses. In accordance with the relevant provisions of the Securities and Exchange Act, the above capital surplus is limited to 10% of the total amount of paid-in-capital. The Company shall not use the capital surplus to make good its capital loss unless the surplus reserve is insufficient to make good such loss.

B. The changes in capital surplus were as follows:

				20	020		
	Iss	ue Premium	Sto	ock Options	(	Others	Total
January 1	\$	4,457,016	\$	2,110	\$	546	\$ 4,459,672
Cash capital increase		692,844		-		-	692,844
Due to recognition of equity component of convertible bonds issue	ed	-		48,201		_	48,201
Convertible corporate bonds converted to				·			,
common stocks		57,737	(	2,110 )		_	 55,627
December 31	\$	5,207,597	\$	48,201	\$	546	\$ 5,256,344
			G.		)19	\.\d	
		ue Premium		ck Options		Others	 Total
January 1	\$	3,330,877	\$	45,886	\$	357	\$ 3,377,120
Cash capital increase		176,158	(	7,731)		-	168,427
Convertible corporate							
bonds converted to		0.40,001	(	25.056)			014 105
common stocks Reversal of invalid		949,981	(	35,856)		-	914,125
stock options			(	189)		189	 <u> </u>
December 31	\$	4,457,016	\$	2,110	\$	546	\$ 4,459,672

### (16) Retained earnings

- A. In the shareholders' meeting held on June 12, 2020, the Company passed a resolution to amend the Articles of Incorporation, stipulating that the Company may, at the end of each semi-fiscal year, distribute earnings in the form of stock dividends upon supermajority resolution in the shareholders' meeting or in the form of cash dividends upon the Board of Directors' resolution. In accordance with the amended Articles of Incorporation, the Company shall (1) first make up the loss over the years, set aside a legal surplus reserve at 10% of the remaining earnings until the accumulated legal surplus reserve equals the Company's paid-in-capital; (2) set aside a special surplus reserve in accordance with the rules of the public offering company or at the request of the competent authority; and (3) may set aside less than 3% of the remaining earnings as directors' remuneration and less than 3% of the remaining profits as bonuses to the employees of the Company and subsidiaries.
- B. When the Company's earnings are distributed, dividends distributed to shareholders should not be less than the balance of the remaining earnings net of 20% of the amounts in the preceding (1) (2), wherein the cash dividend issued should not be less than 20% of the dividends.
- C. In accordance with the Articles of Incorporation, the Company shall not distribute dividends or assign dividends or other assignments in respect of the realized or

unrealized benefits of the Company, the premium account for the issuance of shares, or other payments permitted by the Cayman Company Act; provided that the legal surplus reserve is more than 25% of paid-in-capital, only the legal surplus reserve shall be accumulated as the above allocation and shall be limited to the portion of the legal surplus reserve in excess of 25% of the paid-in-capital.

- D. (A) When the Company distributes earnings, it should make special surplus reserve accumulated in respect of the debit balance of other equity on the balance sheet date in accordance with the provisions of the laws. When the debit balance of subsequent other equity is reversed, the amount reversed may be included in the earnings available for distribution.
  - (B) Upon the first application of the IFRSs, a special surplus reserve set aside in letter No. 1010012865 issued by the FSC on April 6, 2012 is to be reversed when the Company subsequently uses, disposes of or reclassifies the related assets.
- E.The appropriations of earnings for 2019 and 2018 which have been resolved in the shareholders' meeting on June 12, 2020 and June 12, 2019 respectively, were as follows:

	2019				20	)18	
	Dividends per					Divi	dends per
	 Amount	shar	e (NT\$)		Amount	shai	re (NT\$)
Legal surplus reserve	\$ 127,920			\$	74,300		
Special surplus reserve	\$ 262,634			(\$	25,593)		
Cash dividends	\$ 963,059	\$	5.5	\$	588,178	\$	3.68

Regarding the dividends per share on the distribution of earnings for the year ended December 31, 2019 and 2018, the Company converted the convertible corporate bonds and did not transfer the redeemed treasury stocks to employees, the Board of Directors resolved on June 12, 2020 and June 12, 2019 to authorize the Chairman to adjust the dividend rate to NT\$5.52 and NT\$3.63 respectively.

F. The appropriations of interim earnings for 2020 which have been resolved by the Board of Directors, were as follows:

	For the second half year of 2020			the first half year of 2020
Board resolution date		February 26, 2021		December 28, 2020
Legal surplus reserve	\$	37,151	\$	52,606
Special surplus reserve	(\$	15,441)	\$	169,454
Cash dividends	\$	315,410	\$	389,623
Dividends per share (NT\$)	\$	1.70	\$	2.10

In accordance with the FSC Letter No.1010012865 dated April 6, 2012, for the net deduction to other shareholders' equity, the special surplus reserve of the same amount that is set aside from profit or loss and undistributed earnings should not be distributed; however, the Company has set aside special surplus reserve upon the first application of the IFRSs, and should therefore set aside a special surplus reserve to make up the difference between the amount already set aside and the net deduction to other shareholders' equity.

Before the record date of the appropriations of interim earnings for 2020, if the number of outstanding shares is affected by the conversion of convertible corporate bonds, the issuance of restricted stock for employees, or other factors, resulting in a change in shareholders' dividends and a need for modification, it should be reported to the Board

of Directors, which should authorize the Chairman to act at his/her own discretion.

For more information on the distribution of earnings proposed by the Board of Directors and resolved in the shareholders' meeting, refer to the "Market Observation Post System" of Taiwan Stock Exchange Corporation.

### (17) Operating revenue

		Year Ended December 31,2020		Year Ended
				December 31,2019
Revenue from Contracts with Customers	\$	11,345,641	\$	12,842,525

#### A. Breakdown of customer contract income

The income of the Group originates from the transfer of goods at a certain point. Income can be broken down according to the type of business. For relevant information, refer to Note 14(2).

#### B. Contract liabilities

The contract liabilities related to customer contract income recognized by the Group were as follows:

	December 3	1, 2020	December 31, 2019		January 1	, 2019
Contract liability						
Sales revenue received						
in advance	\$	52,618	\$	28,538	\$	27,619

Opening contract liabilities - income recognized in the current period:

	Year Ended	Y	ear Ended
	December 31, 202	20 Dece	mber 31, 2019
Opening contract liabilities - income recognized in the current period			
- Sales revenue received in advance	\$ 27,5	06 \$	27,619

#### (18) Interest revenue

	Year Ended	Year Ended
	 December 31, 2020	 December 31, 2019
Interest on bank deposits	\$ 9,727	\$ 10,529

#### (19) Other revenue

	Year Ended		Year Ended
	December 31, 2020		December 31, 2019
Government grants	\$ 12,890	\$	21,057
Other revenue - others	 51,596		41,979
	\$ 64,486	\$	63,036

### (20) Other gains and losses

	Year Ended December 31, 2020	Year Ended December 31, 2019
Losses on disposal of		_
property, plant, and equipment (\$	8,041) (\$	8,861)
Foreign exchange (loss) gain (	250,516)	29,200
Gain on financial assets and		
liabilities measured at fair		
value through profit and loss	4,785	8,871
Other losses (	19,588) (	12,801)
( <u>\$</u>	273,360) \$	16,409

#### (21) Finance costs

		Year Ended		Year Ended
	Dec	ember 31, 2020		December 31, 2019
Bank borrowing	\$	17,821	\$	24,646
Convertible bonds		2,650		7,086
Lease liabilities		4,483		3,048
	\$	24,954	\$	34,780

### (22) Expenses expressed by Nature

	Y	Year Ended December 31, 2020		ear Ended
	Dece			mber 31, 2019
Employee benefits				
Salary	\$	3,602,599	\$	3,741,322
Labor and health				
insurance		107,222		117,250
Pension		152,866		169,330
Others		72,812		71,280
		3,935,499		4,099,182
Depreciation		699,969		616,174
Amortization		33,104		39,051
	\$	4,668,572	\$	4,754,407

- A. According to the Articles of Incorporation, the Company may allocate a surplus not exceeding 3% of the remaining surplus as the directors' remuneration and 3% of the remaining profits as employees' bonuses for the employees of the Company and subsidiaries.
- B. The employee bonus estimates of the Company in the year ended December 31, 2020 and 2019 were both NT\$10,000, and the director remuneration estimates were both NT\$10,000 The above amounts were accounted for as operating expenses. The above employees' bonuses and directors' remuneration are assessed on the basis of the ratio set out in the Articles of Incorporation, taking into account such factors as net income as of the current period after consideration of the legal surplus reserve.

The employees' bonuses and directors' remuneration for the year ended December 31, 2019 approved by the Board of Directors are consistent with those recognized in the financial statements for the year ended December 31, 2019.

Information on employees' bonuses and directors' remuneration approved by the Board of Directors is available on the MOPS.

### (23) <u>Income tax</u>

### A. Income tax expenses

# (A) Components of income tax expenses:

Year Ended		Year Ended	
December 31, 2020		Decem	ber 31, 2019
	_		_
\$	182,644	\$	231,683
(	13,259)	(	1,773)
	169,385		229,910
(	15,913)		5,748
(	15,913)		5,748
\$	153,472	\$	235,658
	Decembe	December 31, 2020  \$ 182,644 ( 13,259)	December 31, 2020 Decem  \$ 182,644 \$ ( 13,259) ( 169,385 )  ( 15,913) ( 15,913) ( 15,913)

### (B) Relationship between income tax expenses and accounting profits:

		ear Ended nber 31, 2020	Year Ended December 31, 2019	
Income tax on income before income tax at statutory tax rate (Note)	\$	218,089	\$	431,146
Income tax effect of items removed according to law		11,957		17,719
Tax-free income under the Income Tax Act Overestimated income tax in previous	(	74,529)	(	209,512)
periods Income tax effect of unrecognized deferred	(	13,259)	(	1,773)
income tax effect of unrecognized deferred income tax assets and liabilities		11,214	(	1,922)
Income tax expenses	\$	153,472	\$	235,658

Note: The statutory tax rate is calculated based on the applicable tax rate of the country where the income is generated.

C. The amount of deferred income tax assets or liabilities arising from temporary differences and tax losses were as follows:

		Year Ended December 31, 2020							
			Rec	ognized in					
			prof	fit and loss					
	Jar	nuary 1		(Note)	Dec	ember 31			
Temporary difference:									
- Deferred income tax assets									
Allowance for inventory									
market decline and									
obsolescence	\$	12,795	(\$	5,114)	\$	7,681			
Loss deduction		2,997		3,145		6,142			
Deferred income after tax		27,188	(	2,466)		24,722			
Others		12,040		19,153		31,193			
Subtotal	\$	55,020	\$	14,718	\$	69,738			
- Deferred income tax									
liabilities									
Others	(\$	1,981)	\$	1,195	(\$	786)			
Subtotal	(\$	1,981)	\$	1,195	(\$	786)			

		Year Ended December 31, 2019						
		Recognized in						
			pro	fit and loss				
	Ja	nuary 1		(Note)	Dec	ember 31		
Temporary difference:		_		_				
- Deferred income tax assets								
Allowance for inventory								
market decline and								
obsolescence	\$	15,045	(\$	2,250)	\$	12,795		
Loss deduction		9,312	(	6,315)		2,997		
Deferred income after tax		30,286	(	3,098)		27,188		
Others		5,089		6,951		12,040		
Subtotal	\$	59,732	(\$	4,712)	\$	55,020		
- Deferred income tax	-							
liabilities								
Others	(\$	945)	(\$	1,036)	(\$	1,981)		
Subtotal	(\$	945)	(\$	1,036)	(\$	1,981)		

Note: The effect of tax rate changes is included.

- D. The Company did not recognize deferred income tax liabilities for taxable temporary differences related to the investments of certain subsidiaries. The temporary differences of unrecognized deferred income tax liabilities as of December 31, 2020 and 2019 were NT\$2,642,829 and NT\$2,404,033 respectively.
- E. The profit-seeking enterprise income tax returns of Capital Concord Enterprises Limited (H.K.), Taiwan Branch and Laya Max Trading Co., Ltd. for the year ended December 31, 2018 have been approved by the tax authorities.

# (24) Earnings per share

		Year	Ended December 31, 20	20	
	After	-tax amount	Weighted average number of shares in circulation (thousand shares)	Earnings per share (NT\$)	
Basic earnings per share					
Net income attributable to owners	Ф	007.575	177.060	Ф	<b>5</b> .06
of the parent company	\$	897,575	177,369	\$	5.06
<u>Diluted earnings per share</u> Net income attributable to owners					
of the parent company		897,575	177,369		
Effect of dilutive potential ordinary		691,313	177,309		
shares					
Convertible corporate bonds		2,649	2,386		
Employee bonus		<u> </u>	136		
Net income attributable to owners					
of the parent company & effect			4=0.004		~ 00
of potential ordinary shares	\$	900,224	179,891	\$	5.00
		Year	Ended December 31, 20	19	
		1001	Weighted average	1,	
			number of shares in		
			circulation (thousand	Earni	ngs per
	After	-tax amount	shares)	share	(NT\$)
Basic earnings per share					
Net income attributable to owners	Ф	1 270 105	1/2 010	Ф	7.01
of the parent company	\$	1,279,195	163,819	\$	7.81
<u>Diluted earnings per share</u> Net income attributable to owners					
of the parent company		1,279,195	163,819		
Effect of dilutive potential ordinary		1,275,150	103,017		
shares					
Convertible corporate bonds		7,086	12,077		
Employee bonus		<u>-</u>	144		
Net income attributable to owners					
of the parent company & effect	¢	1 207 201	176.040	¢	7.21
of potential ordinary shares	\$	1,286,281	176,040	\$	7.31

# (25) Supplementary information on cash flows

# A. Investing activities with partial cash payments:

	Year Ended December 31, 2020		Year Ended December 31, 2019
Additions to property, plant and			
equipment	1,036,711	\$	1,504,767
Less: Prepayments for land and			
equipment, beginning of period (	57,686)	(	52,090)
Add: Prepayments for land and			
equipment, end of period	328,604		57,686
Add: Payables on equipment,			
beginning of period	270,888		267,378
Less: Payables on equipment,			
end of period (	337,623)	(	270,888)
Cash paid	1,240,894	\$	1,506,853

# B. Financing activities that do not affect cash flows:

	Yea	r Ended	Ye	ear Ended
	Decemb	per 31, 2020	Decen	nber 31, 2019
Share capital converted from		_		
convertible corporate bonds	\$	14,384	\$	224,831

# (26) Changes in liabilities from financing activities

					Co	nvertible	<b>Total Liabilities</b>	
	S	Short-term		Lease	C	orporate	from Financing	
		Loans		Liabilities		Bonds	Activities	
January 1, 2020	\$	1,669,050	\$	362,261	\$	69,780	\$ 2,101,091	
Changes in cash flows								
from financing	(	272,559)	(	61,461)		532,744	198,724	
Other non-cash changes		-		248,655	(	118,704)	129,951	
Effects of exchange rate								
changes	(	73,531)	(	21,736)		-	( 95,267)	
December 31, 2020	\$	1,322,960	\$	527,719	\$	483,820	\$ 2,334,499	

	ter	ng and short m loans and rt-term notes		Lease iabilities	(	convertible corporate onds (note)	froi	al Liabilities m Financing Activities
January 1, 2019	\$	1,087,264	\$	-		1,207,520	\$	2,294,784
First application of IFRS								
impact		-		235,140		-		235,140
Changes in cash flows								
from financing		608,837	(	50,729)	(	5,300)		552,808
Other non-cash flows		-		181,135	(	1,132,440)	(	951,305)
Effects of exchange rate								
changes	(	27,051)	(	3,285)		<u>-</u>	(	30,336)
December 31, 2019	\$	1,669,050	\$	362,261	\$	69,780	\$	2,101,091
) T	—				_	•	_	•

Note: The portion due within one year is included.

# 7. Related Party Transactions

# Key management compensation

	Year Ended December 31, 2020	 Year Ended December 31, 2019
Short-term employee benefits	\$ 44,493	\$ 68,427
Share-based payment	12,334	-
Total	\$ 56,827	\$ 68,427

# 8. <u>Pledged Assets</u>

	Carrying amounts									
<u>Assets</u>	December	31, 2020	December 31	1, 2019	Guarantee use					
Land	\$	101,818	\$	107,181	Short-term loans					
Buildings		154,051		166,612	Short-term loans					
Financial assets at amortized	1									
cost (recognized in other										
current assets and other					Performance bond for					
non-current assets)		40,850		20,208	power supply contract					
Refundable deposits										
(recognized in other					Deposits for leased					
non-current assets)		2,884		4,821	land and other					
	\$	299,603	\$	298,822						

### 9. <u>Significant Contingent Liabilities and Unrecognized Contractual Commitments</u>

#### Commitments

(1) Capital expenditures contracted but not yet incurred:

	Contract Price								
	Decembe	er 31, 2020	December 31, 2019						
Property, plant and equipment	\$	1,158,583	\$	991,045					
		Unpaid Pr	rice						
	Decembe	er 31, 2020	Decemb	er 31, 2019					
Property, plant and equipment	\$	630,024	\$	451,630					
(2) Outstanding letters of credit:									
	Decembe	r 31, 2020	Decemb	er 31, 2019					
Outstanding letters of credit	\$	35,485	\$	16,548					

### 10. Significant Disaster Losses

None.

### 11. Significant Events after the End of the Reporting Period

None.

### 12. Others

#### (1) Capital management

Based on the characteristics of the current industry and the future development of the Company, and considering factors such as changes in the external environment, the Group plans for the working capital, research and development expenses, and dividends needed in the future to ensure that the Group can continue to operate, provide feedback to shareholders, take into account the interests of other stakeholders, and maintain the best capital structure to enhance shareholders' value in the long run. In order to maintain or adjust the capital structure, the Group may adjust the dividend amount paid to shareholders, issue new shares, return cash to shareholders, or buy back shares of the Group.

The Group monitors funds by reviewing the asset-liability ratio periodically. The Group's capital is the "total equity" shown in the balance sheet, which is also equal to the "total assets less the total liabilities." The Group's asset-liability ratio as of December 31, 2020 and 2019 is as follows:

	Decei	mber 31, 2020	De	cember 31, 2019
Total liabilities	\$	5,834,740	\$	4,715,457
Total assets	\$	14,350,057	\$	12,989,167
Debt ratio		40.66%		36.30%
<del>-</del>				
(2) <u>Financial instruments</u>				
A. Categories of financial instruments	S			
<u> </u>		cember 31, 2020	De	cember 31, 2019
Financial Assets		, , , , , , , , , , , , , , , , , , ,		
Financial assets at fair value throu	gh			
profit and loss				
Financial assets mandatorily				
measured at fair value through	gh			
profit or loss	\$	9,289	\$	4,626
Financial assets designated as	1			
measured at fair value through	gn			20
profit or loss Financial assets mandatorily				28
measured at fair value through	σh			
profit or loss	\$ <sup>11</sup>	9,289	\$	4,654
Financial assets/loans and	Ψ	<b>7,20</b> 7	Ψ	1,001
receivables measured at				
amortized cost				
Cash and cash equivalents	\$	1,567,828	\$	1,373,474
Accounts receivable		2,270,550		2,329,423
Other receivables		184,911		222,416
Financial assets at amortized co	ost			
- current		82,723		62,855
Refundable deposits		2,884		4,821
Financial assets at amortized co	ost	1 744		402
- non-current	\$	1,744 4,110,640	•	3,993,392
Einanaial Liabilities	φ	4,110,040	Ф	3,993,392
<u>Financial Liabilities</u> Financial liabilities at fair value				
through profit and loss				
Financial liabilities designated	as			
measured at fair value through				
profit or loss	\$	250	\$	-
Financial liabilities measured at				
amortized cost				
Short-term loans	\$	1,322,960	\$	1,669,050
Accounts payable		1,666,662		1,393,220
Other payables		1,391,483		880,558
Corporate bonds payable	Φ.	483,820	Φ.	69,780
T 1914 7 7 7 1 1	\$	4,864,925	<u> </u>	4,012,608
Lease liabilities ( current and	ф	E07 710	Φ	262.261
non-current)	<u> </u>	527,719	<u> </u>	362,261

### B. Risk management policy

- (A) The Group's financial risk management objectives are to manage exchange rate risk, price risk, interest rate risk, credit risk and liquidity risk related to its operating activities. In order to minimize the relevant financial risks, the Group strives to identify, assess, and avoid market uncertainties, so as to minimize the potential adverse effects on the financial performance of the Company.
- (B) The Group's important financial activities are reviewed by the Board of Directors and the Audit Committee according to relevant regulations and the internal control system. During the implementation of the financial plan, the Group must comply with the relevant financial operations procedures in relation to the overall financial risk management and segregation of duties.

#### C. Nature and degree of significant financial risks

#### (A) Market risk

### Exchange rate risk

- a. The Group is a multinational operation and is exposed to exchange rate risk arising from transactions with different functional currencies by the Company and its subsidiaries, which are mainly the USD and RMB, and partially the Vietnamese Dong. The relevant exchange rate risk arises from future commercial transactions, recognized assets and liabilities, and net investments in foreign operations.
- b. To avoid the decrease in foreign currency assets and future fluctuations in cash flows caused by exchange rate movements, the Group uses derivative financial instruments to hedge the exchange rate risk. This kind of derivative financial instrument can be used to assist the Group in reducing but not entirely eliminating the impact of foreign currency exchange rate movements.
- c. The Group's business involves the use of various non-functional currencies (the Company and some subsidiaries' functional currency is NTD, whereas some subsidiaries' functional currencies are RMB, USD, and VND); as a consequence, it is subject to exchange rates fluctuation. Assets and liabilities that are denominated in foreign currencies and significantly affected by the exchange rates fluctuation and market risk were as follows:

# December 31, 2020

	Sensitivity Analysis								is	
(Foreign currency: functional currency)		eign currency thousands)	Exchange rate		Carrying amount	Range of change		ct on Profit nd Loss		Impact on Other Comprehensive Income
Financial Assets										
Monetary items										
USD: RMB	\$	13,649	6.5295	\$	388,726	5%	\$	19,436	\$	-
RMB: USD		55,307	0.1532		241,236	5%		12,062		-
Financial Liabilities										
Monetary items										
USD: RMB	\$	289	6.5295	\$	8,220	5%	\$	411	\$	-
NTD: USD		1,049,304	0.0351		1,049,304	5%		52,465		-

		December 31, 2019									
						Sensitivity Analysis					
(Foreign currency:					·					Impact on Other	
functional currency)	Foreign currency		Exchange	Carrying		Range of	Impact on Profit		Comprehensive		
	(in thousands)		rate	e amount		change	and Loss		Income		
Financial Assets								_			
Monetary items											
USD: RMB	\$	11,256	6.9640	\$	337,460	5%	\$	16,873	\$	-	
RMB: USD		55,123	0.1436		237,303	5%		11,865		-	
Financial Liabilities											
Monetary items											
USD: RMB	\$	1,461	6.9640	\$	43,803	5%	\$	2,190	\$	-	
NTD: USD		1,055,417	0.0334		1,055,417	5%		52,771		-	

d. The Group's monetary items were significantly impacted by the exchange rate changes, and the total exchange gains and (losses) (including realized and unrealized) for the year ended December 31, 2020 and 2019 were NT\$(250,516) and NT\$29,200 respectively.

#### Price risk

- a. The Group's equity instruments exposed to price risk are financial assets at fair value through profit or loss. To manage the price risk of investment in equity instruments, the Group diversifies its portfolio based on the limits set by the Group.
- b. The Group's investments in equity instruments comprise domestic publicly quoted entities, and the prices of these equity instruments are affected by uncertainties in the future value of the investment targets. If the prices of these equity instruments were 5% higher or lower, with all other variables held constant, the Group's net income for the year ended December 31, 2020 and 2019 from gains or losses on equity instruments mandatorily measured at fair value through profit or loss would have increased or decreased NT\$464 and NT\$231 respectively.

#### Cash flow and fair value interest rate risk

- a. The Group's interest rate risk arises primarily from the short-term loans, short-term notes payable, and long-term loans issued at floating rates, which exposes the Group to the cash flow interest rate risk. In the year ended December 31, 2020 and 2019, the Group's loans issued at floating rates were mainly denominated in NTD and USD.
- b. The Group's loans are measured at amortized cost and re-priced based on the contractual interest rates, which expose the Group to the risk of changes in future market interest rates.
- c. If the loan interest rate increased or decreased 0.1%, with all other variables held constant, net income for the year ended December 31, 2020 and 2019 would have decreased or increased NT\$1,058 and NT\$1,334 respectively, due to the changes in interest expenses caused by the loans issued at floating rates.

#### (B) Credit risk

- a. The Group's credit risk is primarily attributable to the Group's financial loss from customers' or financial instruments' counterparties' failure to fulfill contractual obligations. The main reason is that the counterparties are unable to settle the accounts receivable per payment terms.
- b. The Group has established a management and credit risk analysis for each new customer, before making the payment and delivery of the Company's individual business within the stipulated payment and delivery of delivery policies according to the internal defined credit policy. The internal risk control is evaluated by considering its financial situation, past experience and other factors to assess the credit quality of customers. The limits of individual risks are formulated by the Board of Directors based on internal or external ratings, and the utilization of credit line is regularly monitored. The main credit risks come from cash and cash equivalents, derivative financial instruments, deposits at banks and financial institutions, as well as credit risks from customers, including

- uncollected accounts receivable. For banks and financial institutions, only institutions with good credit ratings will be accepted as trading partners.
- c. The Group adopts the IFRS 9 to provide the following assumptions whether the credit risk of financial instruments has increased significantly since their initial recognition:
  - When the contract payments are overdue for more than 30 days according to the agreed payment terms, the credit risk is increased significantly since the financial assets are initially recognized.
- d. When the investment target for the independent credit rating has been lower for two grades, the Group will determine that the credit risk of the investment target is increased significantly.
- e. Based on the internally specified accounting policies of the Group, it is deemed as a breach of contract when the contractual payments are overdue for more than 365 days in accordance with stipulated payment terms.
- f. The Group has classified customers' accounts receivable on the characteristics of customers' ratings and adopts a simplified approach to estimate expected credit losses based on the reserve matrix.
- g. After recourse procedures, the Group writes off the recoverable financial assets that cannot be reasonably expected; nonetheless, the Group will keep legal recourse to secure its creditor's rights The group had no creditors' rights that had been written off but still could be recourse as of December 31, 2020 and 2019.
- h. The Group adjusts the loss rate established on the history of certain periods and current information for prospective considerations to estimate the loss allowance for accounts receivable. The reserve matrixes as of December 31, 2020 and 2019 were as follows:

-
471
216
973
3,160
1,820
-

	Expected Loss	Total Carrying		All	owance for
December 31, 2019	Rate	Amount			Loss
Current	0.00%	\$	2,265,039	\$	_
Overdue 0 to 90 days	1.05%		63,904		674
Overdue 91 to 180 days	15.01%	553			83
Overdue 181 to 365 days	62.11%	1,805			1,121
Over 365 days past due	100.00%		6,837		6,837
Total		\$	2,338,138	\$	8,715

i. Changes in the loss allowance for accounts receivables using the simplified approach are stated as follows:

		2020
	Accoun	ts receivable
January 1	\$	8,715
Reversal of impairment loss	(	3,770)
Effect of exchange rate changes	(	125)
December 31	\$	4,820
		2019
	Accoun	ts receivable
January 1	\$	3,630
Impairment loss		5,383
Effect of exchange rate changes	(	298)
December 31	\$	8,715

j. The Group's financial assets at amortized cost are time deposits and restricted deposits with an original maturity of more than 3 months, which are measured per "12 months." The expected loss rate was small, so the loss allowances as of December 31, 2020 and 2019 were both NT\$0.

#### (C) Liquidity risk

- a. The cash flow forecast is performed by each operating entity of the Group and compiled by the Group's treasury. The Group's treasury monitors rolling forecasts of the Group's liquidity requirements to ensure it has sufficient cash to meet operational needs while maintaining sufficient headroom on its undrawn committed borrowing facilities at all times.
- b. The Group's treasury invests surplus cash in interest-bearing demand deposits and time deposits, choosing instruments with appropriate maturities or sufficient liquidity to provide sufficient headroom as determined by the aforementioned forecasts.
- c. As of December 31, 2020 and 2019, the Group had unused borrowing facilities of NT\$3,776,320 and NT\$3,218,810 respectively.
- d. The following table is the Group's non-derivative financial liabilities, classified according to the relevant maturity date; the non-derivative financial liabilities are analyzed based on the remaining period from the balance sheet date to the contract maturity date; the derivative financial liabilities are analyzed based on the remaining period from the balance sheet date to the expected maturity date; the amounts of contractual cash flows disclosed in the following table are the undiscounted amount.

#### Non-derivative financial liabilities:

December 31, 2020	Less than 6 months	7 to 12 months	1 to 2 years	2 to 5 years	More than 5 years
Short-term loans	\$1,143,613	\$ 180,888	\$ -	\$ -	\$ -
Accounts payable	1,666,662	-	-	-	-
Other payables	1,342,832	48,651	-	-	-
Corporate bonds payable	-	-	-	500,000	-
Lease liabilities	13,864	14,165	19,110	57,289	455,181
December 31, 2019	Less than 6 months	7 to 12 months	1 to 2 years	2 to 5 years	More than 5 years
01 1				•	years
Short-term loans	\$1,657,315	\$ 30,288	\$ -	\$ -	\$ -
Accounts payable	\$1,657,315 1,393,220	\$ 30,288	\$ -		
		\$ 30,288 - 22,413	\$ - -		
Accounts payable	1,393,220	-	\$ - - 71,100		

#### (3) Fair value information

- A. The levels of evaluation techniques used to measure the fair value of financial and non-financial instruments are defined as follows:
  - Level 1: Quoted prices (unadjusted) in active markets for identical assets or liabilities that the entity can access at the measurement date. An active market is a market in which transactions for the asset or liability take place with sufficient frequency and volume to provide pricing information on an ongoing basis. The fair value of the Company's investment in listed stocks is included in Level 1.
  - Level 2: Direct or indirect observable input value of assets or liabilities, except for quotations in Level 1. The fair value of derivatives invested by the Group is at this level.
  - Level 3: Unobservable inputs value of assets or liabilities. Convertible corporate bonds invested by the Group are included in Level 3.
- B. Financial instruments not measured at fair value
  - (A) The carrying amounts of cash and cash equivalents, notes receivable, accounts receivable, other receivables, short-term loans, short-term notes payable, notes payable, accounts payable, and other payables are a reasonable approximation of their fair values (except those stated in the following table). The interest rate of long-term loans (including those overdue within one year or one operating cycle) is close to the market interest rate; therefore, the carrying amount should be a reasonable basis for estimating fair value:

	Decemb	per 31, 2020
	Carrying amount	Fair Value Level 3
Bonds payable	\$ 483,820	\$ 487,857
	Decemb	er 31, 2019
	Carrying amount	Fair Value Level 3
Bonds payable	\$ 69,780	\$ 70,087

- (B) The methods and assumptions used to estimate fair value were as follows: Convertible bonds payable: The coupon rate of convertible corporate bonds issued by the Group is similar to the market rate, so the fair value is measured at the discounted value of expected cash flows, which is equivalent to the carrying amount.
- C. The Group categorizes financial and non-financial instruments measured at fair value on the basis of the nature, characteristics, risks, and fair value of the assets and liabilities. The related information is as follows:

December 31, 2020	L	evel 1	 Level 2		Lev	el 3		Гotal
Assets								
Recurring fair value								
Financial assets at fair value through profit and loss								
- Listed company stock	\$	9,289	\$	-	\$	_	\$	9,289
Liabilities		_						
Recurring fair value								
Financial assets at fair value through profit and loss - Redemption right of								
convertible corporate bonds	\$		\$	_	(\$	250)	(\$	250)
December 31, 2019	Ι.	evel 1	Level 2		Lev	ol 2	,	Γotal
Assets		ever i	 Level 2		Lev	<u> </u>	<u> </u>	iotai
Recurring fair value								
Financial assets at fair value through profit and loss								
- Listed company stock	\$	4,626	\$	-	\$	-	\$	4,626
<ul> <li>Redemption right of convertible bonds</li> </ul>		-		-		28		28
Total	\$	4,626	\$	_	\$	28	\$	4,654

- D. The methods and assumptions the Group used to measure fair value were as below:
  - (A) For the Level 1 instruments which the Group uses market quoted prices as their fair values and which are listed stocks by characteristics, their closing prices are used as market quoted prices.

- (B) The cash flow expected to be received by the corporate bonds payable according to the underlying assets are measured by the discounted present value of the market interest rate at the balance sheet date.
- E. There was no transfer between Level 1 and Level 2 between the year ended December 31, 2020 and 2019.
- F. The following table shows the changes in Level 3 in the year ended December 31, 2020 and 2019:

	,	2020		2019
	Non-	Non-derivative		-derivative
	equity	instruments	equity	instruments
January 1	\$	28	(\$	5,500)
Gains or losses recognized in profit or loss				
(Note)		122		6,099
Current conversion	(	150)	(	571)
Current issuance	(	250)		-
December 31	(\$	250)	\$	28

Note: Recognized in other gains and losses.

- G. Evaluation process regarding fair value Level 3 is conducted by the Group's treasury, by which the independence of fair value of financial instruments is verified through use of independent data source in order that such valuation results are close to market conditions, and that the data source is independent, reliable, consistent with other resources, and representative of the exercisable price. In addition, multiple actions are regularly taken to ensure the reasonableness of the fair value valuation, e.g., calibrating the valuation model, conducting retrospective testing, updating the inputs and data for the valuation model, and making any necessary fair value adjustments.
- H. Below states the quantitative information about the significant unobservable inputs of the valuation model used in the measurements categorized within Level 3 of the fair value hierarchy, as well as the sensitivity analysis of changes in significant unobservable inputs:

	Fair Value as of December 31, 2020	Evaluation Technique	Significant Unobservable Input	Interval (Weighted Average)	Relationship between Input and Fair Value
Hybrid instruments:		1	<b>1</b>		
Redemption right of corporate bonds	(\$ 250)	Binomial tree evaluation model	Volatility	51.07%	The higher the volatility, the higher the fair value.
	Fair Value as			Interval	Relationship
	of December	Evaluation	Significant	(Weighted	between Input
	31, 2020	Technique	Unobservable Input	Average)	and Fair Value
Hybrid instruments:					
Redemption right of corporate bonds	\$ 28	Binomial tree evaluation model	Volatility	33.34%	The higher the volatility, the higher the fair value.

I. The evaluation models and parameters chosen by the Group after careful evaluation may lead to different results when different evaluation models or parameters are used. For financial assets and liabilities classified as Level 3, if the evaluation parameters change, the impact on current profits and losses were as follows:

			]	Decemb	er 31, 20	)20
			Recognized in Profit or Los			
			Favo	orable	Unfa	avorable
	Input value	Change	cha	inge	cł	nange
Financial Liabilities						
Hybrid instruments	Volatility	$\pm 5\%$	\$	150	(\$	250)
			]	Decemb	er 31, 20	)19
			Reco	gnized i	n Profit	or Loss
			Favo	orable	Unfa	avorable
	Input value	Change	cha	inge	cł	nange
Financial Liabilities						
Hybrid instruments	Volatility	±5%	\$	21	(\$	21)

#### 13. Supplementary Disclosures

#### (1) <u>Information on significant transactions</u>

- A. Loans to Others: Refer to Appendix 1.
- B. Provision of Endorsements and Guarantees to Others: Refer to Appendix 2.
- C. Holding of Marketable Securities (Not Including Subsidiaries, Associates, and Joint Ventures): Refer to Appendix 3.
- D. Accumulated Acquisition or Disposal of the Same Securities Reaching NT\$300 Million or 20% of Paid-in Capital or More: None.
- E. Acquisition of Real Estate Reaching NT\$300 Million or 20% of Paid-in Capital or More: None.
- F. Disposal of Real Estate Reaching NT\$300 Million or 20% of Paid-in Capital or More: None.
- G. Purchases or Sales of Goods from or to Related Parties Reaching NT\$100 Million or 20% of Paid-in Capital or More: Refer to Appendix 4.
- H. Receivables from Related Parties Reaching NT\$100 Million or 20% of Paid-in Capital or More: Refer to Appendix 5.
- I. Derivatives transactions: None.
- J. Parent-subsidiary and Subsidiary-subsidiary Business Relations and Significant Transactions and Amounts Thereof: Refer to Appendix 6.

#### (2) <u>Information on reinvested business</u>

Information on Invested Companies (Not Including Investee Companies in Mainland China): Refer to Appendix 7.

#### (3) Information on investments in China

A. Basic Information: Refer to Appendix 8.

B. Significant Transactions with Investee Companies in Mainland China Directly or Indirectly through Entities in a Third Area: Refer to Note 13(1).

#### (4) <u>Information on major shareholders</u>

Information on Major Shareholders: Refer to Appendix 9.

#### 14. Segment Information

#### (1) General information

The principal business of the Company and subsidiaries is the production and sale of sports and leisure outdoor shoes. The Group's Board of Directors is the operating decision maker, which allocates resources and assesses the performance of the Group as a whole. The Group's management has identified the operating segments based on the reports reviewed by the Board of Directors that are used to make decisions.

The Group's organization, the basis of department segmentation, and principles for measuring segment information for the period were not significantly changed.

#### (2) Segment information

The financial information of reportable segments provided for the chief operating decision maker is as follows:

	Year Ended December 31, 2020							
	Production and sales of shoes		Retail business		Other businesses			Total
Revenue								
Revenue from external customers	\$	11,295,290	\$	50,310	\$	41	\$	11,345,641
Inter-segment revenue		7,680,439		1,185,220		1,289		8,866,948
Total revenue	\$	18,975,729	\$	1,235,530	\$	1,330	\$	20,212,589
Segment profit (loss)	\$	1,046,620	\$	32,200	\$	891,985	\$	1,970,805
Segment total assets (Note)	\$	-	\$	-	\$	_	\$	-
Segment total liabilities (Note)	\$	-	\$	-	\$	-	\$	-

	Year Ended December 31, 2019							
	Production and sales of shoes		Retail business		b	Other ousinesses	Total	
Revenue								
Revenue from external customers	\$	12,796,483	\$	44,631	\$	1,411	\$	12,842,525
Inter-segment revenue		9,279,799		1,311,740		1,349		10,592,888
Total revenue	\$	22,076,282	\$	1,356,371	\$	2,760	\$	23,435,413
Segment profit (loss)	\$	1,446,400	\$	90,581	\$	1,268,920	\$	2,805,901
Segment total assets (Note)	\$		\$	-	\$	_	\$	
Segment total liabilities (Note)	\$	-	\$	-	\$	-	\$	-

Note: Since the Group has not provided the measured amount of assets and liabilities for the chief operating decision-maker, segment total assets and total liabilities are not disclosed.

#### (3) Reconciliation of segment revenue and profit or loss

A. The total adjusted revenue for the current period is reconciled with the total revenue of the continuing operations as follows:

		Year Ended December 31, 2020		Year Ended December 31, 2019
Revenue after adjustment from reportable operating segments Revenue after adjustment from other operating	\$	20,211,259	\$	23,432,653
segments		1,330		2,760
Total revenue from operating segments Elimination of inter-segment		20,212,589		23,435,413
revenue	(	8,866,948)	(	10,592,888)
Total consolidated operating				
revenue	\$	11,345,641	\$	12,842,525

B. Net operating income after adjustment in the period and income before tax from continuing operations is reconciled below:

		Year Ended December 31, 2020		Year Ended December 31, 2019
Income before tax after adjustment from reportable operating segments Income before tax after	\$	1,078,820	\$	1,536,981
adjustment from other operating segments		891,985		1,268,920
Total income after tax from operating segments Elimination of inter-segment		1,970,805		2,805,901
revenue	(	921,819)	(	1,293,732)
Income before tax from continuing operations	\$	1,048,986	\$	1,512,169

#### (4) Product and service information

The principal business of the Company is the production and sale of sports and leisure outdoor shoes. Since the segment's operating revenue, operating income, and identifiable assets used the account for more than 90% of total operating revenue, total operating income, and total assets, the segment is classified as a single industry.

#### (5) Information by area

The Company's revenue by area is calculated based on the continent of sale. Non-current assets are classified according to the country of origin, including property, plant and equipment, right-of-use assets, intangible assets, and other non-current assets and excluding financial products and deferred income tax assets.

	Year Ended De	cemb	er 31, 2020	Year Ended December 31, 20				
	Revenue	Non	-current assets	Revenue		Non-current assets		
Domestic (Note)	\$ 654,778	\$	1,481,820	\$ 729,760	\$	1,590,732		
Asia	855,981		5,742,470	1,260,870		5,069,244		
America	4,145,501		-	4,620,981		-		
Europe	5,505,054		-	5,974,999		-		
Africa	58,255		-	81,884		-		
Australia	 126,072			 174,031				
Total	\$ 11,345,641	\$	7,224,290	\$ 12,842,525	\$	6,659,976		

Note: Domestic sales refer to sales in China.

#### (6) <u>Information on key accounts</u>

The information on the Company's key accounts in the year ended December 31, 2020 and 2019 were as follows:

_	Year Ende	d December 31, 2020	Year Ended December 31, 2019						
	Revenue	Segment		Revenue	Segment				
A	\$2,630,162	Production and sale of shoes	A	\$2,125,398	Production and sale of shoes				
В	1,156,757	Production and sale of shoes	C	1,656,552	Production and sale of shoes				
C _	1,143,930	Production and sale of shoes	В	1,683,681	Production and sale of shoes				
_	\$4,930,849		D	1,472,038	Production and sale of shoes				
			:	\$6,937,669					

#### Fulgent Sun International (Holding) Co., Ltd. and Subsidiaries Loans to Others For the Year Ended December 31, 2020

Appendix 1 Unit NTD thousand

													Colla	ateral		Financing	
															Financing	Company's	,
															Limits for	Total	
															Each	Financing	
			General		Maximum	Ending	Amount				Reason for				Borrowing	Amount	
No.			Ledger	Related	Balance for	Balance	Actually	Interest		Transaction	short- term	Allowance for			Company	Limits	
(Note 1	) Creditor	Borrower	Account	Party	the Period	(Note 4)	Drawn	rate	Nature of loan	Amounts	Financing	Bad Debt	Item	Value	(Note 2)	(Note 3)	Note
1	Hubei Sunsmile Footwear Co., Ltd	Capital Concord  I. Enterprises Limited	Other receivables	Y	\$ 449,149	\$ 439,256 \$	439,256	1.80%	Short-term financing	\$ -	Operating capital	\$ -	None	\$ -	\$ 724,908	\$ 906,135	5 Notes 4 and 5

Note 1: The numbers filled in for the loans provided by the Company or subsidiaries are as follows:

- (1) The Company is '0'.
- (2) The subsidiaries are numbered in order starting from '1'.
- Note 2: Where an inter-company or inter-firm short-term financing facility is necessary, provided that such financing amount shall not exceed 40 percent of the lender's net worth.
- Note 3: Loaning funds to others, provided that such financing amount shall not exceed 50 percent of the lender's net worth.
- Note 4: In Q4 2020, the exchange rates for assets and profit or loss were USD:NTD=28.48 and USD:NTD=29.5332, respectively.
- Note 5: Offset in consolidated statements.

#### Fulgent Sun International (Holding) Co., Ltd. and Subsidiaries Provision of Endorsements and Guarantees to Others For the Year Ended December 31, 2020

Unit NTD thousand

(Unless Otherwise Specified)

Appendix 2

									Accumulated					
									Endorsement/	Ceiling on				
		Party Being Endorse	ed/Guaranteed	Limit on	Maximum				Guarantee	Total Amount	Provision of	Provision of	Provision of	
				Endorsements/	Outstanding			Amount of	Amount to Net	of	Endorsements	/ Endorsements/	Endorsements/	
				Guarantees	Endorsement/			Endorsements	Asset Value of th	e Endorsements/	Guarantees by	Guarantees by	Guarantees to	
				Provided for a	Guarantee	Outstanding	Amount	/Guarantees	Endorser/	Guarantees	Parent	Subsidiary to	the Party in	
No.			Relationship	Single Party	Amount for the	Endorsement/	Actually	Secured with	Guarantor	Provided (Note	Company to	Parent	Mainland	
(Note	) Endorser/ Guarantor	Company Name	(Note 2)	(Note 3)	Period	Guarantee Amount	Drawn	Collateral	Company (%)	4)	Subsidiary	Company	China	Note
1	ī	Hubei Sunsmile Footwear Co., Ltd.	Subsidiaries	\$ 5,587,781	\$ 75,625	\$ -	\$	- \$ -	0.00%	\$ 7,450,374	Y	N	Y	Note 3

Ratio of

Note 1: The numbers filled in for the endorsements/guarantees provided by the Company and subsidiaries are as follows:

- (1) For the issuer, fill in "0".
- (2) Investee companies are numbered in order starting from "1."

Note 2: The relationship between the endorser/guarantor and the party endorsed/guaranteed is classified into the following seven categories (mark the category number only):

- (1) A company with which the Company conducts business.
- (2) A company in which the Company directly, and indirectly, holds more than 50% of the voting shares.
- (3) A company which directly, and indirectly, holds more than 50% of the voting shares in the Company.
- (4) Companies in which the Company directly, and indirectly, holds more than 90% of the voting shares.
- (5) A company fulfilling its contractual obligations by providing mutual endorsements/guarantees for another company in the same industry or for joint builders for purposes of undertaking a construction project.
- (6) A company where all capital contributing shareholders make endorsements/guarantees for their jointly invested company in proportion to their shareholding percentages.
- (7) Companies in the same industry provide among themselves joint and several security for a performance guarantee of a sales contract for pre-construction homes pursuant to the Consumer Protection Act for each other.
- Note 3: The limit of endorsements/guarantees provided for a single party is 60% of the net worth of Capital Concord Enterprise Limited.
- Note 4: The maximum amount available for endorsements/guarantees is 80% of the net worth of Capital Concord Enterprise Limited
- Note 5: The joint guarantor of the endorsement/guarantee is Lin, Wen-Chih.
- Note 6: In Q4 2020, the exchange rates for assets and profit or loss were USD:NTD=28.48 and USD:NTD=29.5332, respectively.

#### Fulgent Sun International (Holding) Co., Ltd. and Subsidiaries Holding of Marketable Securities (Not Including Subsidiaries, Associates, and Joint Ventures)) December 31, 2020

Appendix 3

Unit NTD thousand

(Unless Otherwise Specified)

		Relationship with the				Enc	l of Period			_
Securities Held by	Marketable Securities (Note 1)	Securities Issuer	General Ledger Account	Number of Shares	Book V	Value	Ratio of Shareholding	Fa	ir Value	Note
Fulgent Sun International (Holding) Co., Ltd.	Stock – Tainan Enterprises (CAYMAN) Co., Ltd.	None	Financial Assets at Fair Value through Profit or Loss -	181,774	\$	9,289	0.61	\$	9,289	-

Note 1: Marketable securities in the table refer to stocks, bonds, beneficiary certificates, and other related derivative marketable securities within the scope of IFRS 9: Financial Instruments.

#### Fulgent Sun International (Holding) Co., Ltd. and Subsidiaries Purchases or Sales of Goods from or to Related Parties Reaching NT\$100 Million or 20% of Paid-in Capital or More For the Year Ended December 31, 2020

Appendix 4

Unit NTD thousand (Unless Otherwise Specified)

				Transactio	on Details		Unusua Condition Reasons	ns and Its	N	Notes and Acco	unts Receable)	eivable	, specifical)
		Relationship			Percentage of	of					To	ntage of otal Accounts	
D1/C-11	Name of the County was to	with the	D		Total Purchas		Hait Dai	Credit		D-1		ivable	NI-4-
Purchaser/Seller	Name of the Counterparty	Counterparty	Purchase/Sale	Amount	(Sales)	Credit Term	Unit Price	Term		Balance	(Pay	able)	Note 2
Capital Concord Enterprises Limited	Fujian Sunshine Footwear Co., Ltd.	Subsidiary	Purchase	\$ 1,772,257	0.2	0 180 days after purc hase	Note 1	Note 1	(	\$1,370,936)	(	0.82)	Notes 2 and 3
Capital Concord Enterprises Limited	Fujian Laya Outdoor Products Co., Ltd.	Subsidiary	Purchase	940,207	0.1	0 90 days after purch ase	Note 1	Note 1	(	426,811)	(	0.26)	Notes 2 and 3
Capital Concord Enterprises Limited	Lin Wen Chih Sunbow Enterprises Co., Ltd	Subsidiary	Purchase	2,166,565	0.2	4 120 days after purc hase	Note 1	Note 1	(	143,917)	(	0.09)	Notes 2 and 3
Capital Concord Enterprises Limited	Hubei Sunsmile Footwear Co., Ltd.	Subsidiary	Purchase	198,047	0.0	hase	Note 1	Note 1	(	98,557)	(	0.06)	Notes 2 and 3
Capital Concord Enterprises Limited	Sunny Footwear Co., Ltd.	Subsidiary	Purchase	368,480	0.0	4 180 days after purc hase	Note 1	Note 1	(	321,279)	(	0.19)	Notes 2 and 3
Capital Concord Enterprises Limited	Fulgent Sun Footwear Co., Ltd.	Subsidiary	Purchase	1,368,830	0.1	ng	Note 1	Note 1	(	23,632)	(	0.01)	Notes 2 and 3
Capital Concord Enterprises Limited	NGOC Hung Footwear Co., Ltd. (Vietnam)	Subsidiary	Purchase	659,305	0.0	7 120 days after billi ng	Note 1	Note 1	(	145,190)	(	0.09)	Notes 2 and 3
Capital Concord Enterprises Limited	Lin Wen Chih Sunbow Enterprises Co., Ltd.	Subsidiary	Sale	( 582,245)	( 0.03	5) 135 days after sale	Note 1	Note 1		81,047		0.04	Notes 2 and 3
Fujian Laya Outdoor Products Co Ltd.	"Lin Wen Chih Sunbow Enterprises Co., Ltd.	Subsidiary	Sale	( 304,346)	( 0.03	3) 90 days after sale	Note 1	Note 1		85,024		0.04	Notes 2 and 3
Capital Concord Enterprises Limiter Taiwan Branch (H.K.)	d Lin Wen Chih Sunbow Enterprises Co., Ltd.	Subsidiary	Sale	( 152,241)	( 0.0	1) 135 days after sale	Note 1	Note 1		51,138		0.02	Notes 2 and 3
Fujian Sunshine Footwear Co., Ltd.	Hubei Sunsmile Footwear Co., Ltd	Subsidiary	Sale	( 100,012)	( 0.0	1) 60 days after sale	Note 1	Note 1		54,532		0.02	Notes 2 and3

Note 1: Sales transactions between the Group and related parties are valuated based on reasonable profits; thus, selling prices to related parties and those to non-related parties are incomparable. In terms of payment terms, there was no significant difference between related parties and non-related parties.

Note 2: In Q4 2020, the exchange rates for assets and profit or loss were USD:NTD=28.48 and USD:NTD=29.5332, respectively.

Note 3: Offset in consolidated statements.

#### Fulgent Sun International (Holding) Co., Ltd. and Subsidiaries Receivables from Related Parties Reaching NT\$100 Million or 20% of Paid-in Capital or More December 31, 2020

Appendix 5

Unit NTD thousand (Unless Otherwise Specified)

									(Ciness Cin	er wise specifica,
		Relationship with	Acco	ounts Receivable		Overdue	e Receivable	Amount Collected Subsequent to the		
Creditor	Name of the Counterparty	the Counterparty I	Balance	from Related Party	Turnover Rate	Amount	Actions Taken	Reporting Period (Note 1)	Allowance for Bad Debt	Note
Fujian Sunshine Footwear Co., Ltd.	Capital Concord Enterprises Limited	Parent company	\$	1,370,936	1.21	\$ -	-	\$ 396,467	\$ -	Notes 2 and 3
Sunny Footwear Co., Ltd.	Capital Concord Enterprises Limited	Parent company		321,279	1.19	-	-	84,930	-	Notes 2 and 3
Hubei Sunsmile Footwear Co., Ltd.	Capital Concord Enterprises Limited	Parent company		439,256	-	-	-	-	-	Notes 2 and 3
Fujian Laya Outdoor Products Co., Ltd.	Capital Concord Enterprises Limited	Parent company		426,811	2.38	-	-	291,593	-	Notes 2 and 3
NGOC Hung Footwear Co., Ltd. (Vietnam	n) Capital Concord Enterprises Limited	Parent company		145,190	3.31	-	-	144,324	-	Notes 2 and 3
Lin Wen Chih Sunbow Enterprises Co., Lt	d.Capital Concord Enterprises Limited	Parent company		143,917	15.20	-	-	141,746	-	Notes 2 and 3

Note 1: The subsequent collections represent collections from the balance sheet date to February 26, 2021.

Note 2: In Q4 2020, the exchange rates for assets and profit or loss were USD:NTD=28.48 and USD:NTD=29.5332, respectively.

Note 3: Offset in consolidated statements.

### Fulgent Sun International (Holding) Co., Ltd. and Subsidiaries Parent-subsidiary and Subsidiary-subsidiary Business Relations and Significant Transactions and Amounts Thereof For the Year Ended December 31, 2020

Appendix 6

Unit NTD thousand (Unless Otherwise Specified)

Transaction Status

No. (Note 1)	Name of Trading Partner	Counterparty	Relationship (Note 2)	General Ledger Account	Amount (Note 5)	Trade terms	Percentage of Consolidated Total Revenues or Total Assets (Note 3)
1	Capital Concord Enterprises Limited	Fujian Sunshine Footwear Co., Ltd.	1	Accounts payable \$	1,370,936	Note 4	9.55%
1	Capital Concord Enterprises Limited	Sunny Footwear Co., Ltd.	1	Accounts payable	321,279	Note 4	2.24%
1	Capital Concord Enterprises Limited	Fujian Laya Outdoor Products Co., Ltd.	1	Accounts payable	426,811	Note 4	2.97%
1	Capital Concord Enterprises Limited	Hubei Sunsmile Footwear Co., Ltd.	1	Other payables	439,256	Note 4	3.06%
1	Capital Concord Enterprises Limited	Lin Wen Chih Sunbow Enterprises Co., Ltd.	1	Sale	582,245	Note 4	5.13%
1	Capital Concord Enterprises Limited	Fujian Sunshine Footwear Co., Ltd.	1	Purchase	1,772,257	Note 4	15.62%
1	Capital Concord Enterprises Limited	Hubei Sunsmile Footwear Co., Ltd.	1	Purchase	198,047	Note 4	1.75%
1	Capital Concord Enterprises Limited	Sunny Footwear Co., Ltd.	1	Purchase	368,480	Note 4	3.25%
1	Capital Concord Enterprises Limited	Fujian Laya Outdoor Products Co., Ltd.	1	Purchase	940,207	Note 4	8.29%
1	Capital Concord Enterprises Limited	Lin Wen Chih Sunbow Enterprises Co., Ltd.	1	Purchase	2,166,565	Note 4	19.10%
1	Capital Concord Enterprises Limited	Fulgent Sun Footwear Co., Ltd.	1	Purchase	1,368,830	Note 4	12.06%
1	Capital Concord Enterprises Limited	NGOC Hung Footwear Co., Ltd. (Vietnam)	1	Purchase	659,305	Note 4	5.81%
2	Fujian Laya Outdoor Products Co., Ltd.	Lin Wen Chih Sunbow Enterprises Co., Ltd.	3	Sale	304,346	Note 4	2.68%
3	Capital Concord Enterprises Limited Taiwan Branch (H.K.)	Lin Wen Chih Sunbow Enterprises Co., Ltd.	3	Sale	152,241	Note 4	1.34%

Note 1: The numbers filled in for parent-subsidiary transactions are described as follows:

- (1) The parent company is numbered "0." (2) The subsidiaries are numbered in order starting from "1."
- Note 2: Relationships are categorized into the following three types. Please specify the type. (The same transaction shall not be disclosed repetitively. For example, if the transaction between the parent company and a subsidiary has been disclosed by the parent company, it need not be disclosed by the subsidiary.)
  - (1) Parent company to subsidiary. (2) Subsidiary to parent company. (3) Inter-subsidiary.
- Note 3: Regarding the percentage of the transaction amount to consolidated total revenues or total assets, it is computed based on the ending balance to consolidated total assets for balance sheet items, and on interim accumulated amount to consolidated total revenues for profit or loss items.
- Note 4: Agreed on by both parties based on market conditions.
- Note 5: In Q4 2020, the exchange rates for assets and profit or loss were USD:NTD=28.48 and USD:NTD=29.5332, respectively.
- Note 6: The disclosure standard is more than \$150 million for the transaction amount.
- Note 7: Offset in consolidated statements.

#### Fulgent Sun International (Holding) Co., Ltd. and Subsidiaries Information on Investee Companies (Not Including Investee Companies in Mainland China) For the Year Ended December 31, 2020

Appendix 7

(Unless Otherwise Specified) Investment gains

Unit NTD thousand

				0	stment Amount ote 2)	Shares H	leld as of y	ear ended	Investee company current profit or		
		Place of	-	,		Number of Shares	•	Book value	loss	current period	
Investee Company	Investor Company	Registratio	n Main Businesses	End of Period	End of Last Year	(Note 1)	Ratio	(Note 3)	(Note 3)	(Note 3)	Note
Fulgent Sun International (Holding) Co., Ltd.	Capital Concord Enterprises Limited	Hong Kong	Production and sale of sports and outdoor shoes	\$ 6,585,827	\$ 5,307,307	1,733,000,000	100	\$ 9,312,968	\$ 942,591	\$ 942,591	Subsidiaries
Capital Concord Enterprises Limited	Lin Wen Chih Sunbow Enterprises Co., Ltd.	Cambodia	Sports Leisure Outdoor Footwear Production and Sales	1,518,038	1,518,038	-	100	2,338,995	344,399	344,399	Subsidiaries
Capital Concord Enterprises Limited	Lin Wen Chih Sunstone Garment Enterprises Co., Ltd.	Cambodia	Processing and Sale of Clothing	427,675	427,675	-	91.27	192,963	( 6,241)	( 5,696)	Subsidiaries
Capital Concord Enterprises Limited	Fulgent Sun Footwear Co., Ltd.	Vietnam	Sports Leisure Outdoor Footwear Production	1,378,493	1,098,870	-	100	1,450,193	25,161	25,161	Subsidiaries
Capital Concord Enterprises Limited	NGOC HUNG Footwear Co., Ltd.	Vietnam	Sports Leisure Outdoor Footwear Production	1,271,442	1,165,931	-	100	1,197,699	18,990	18,990	Subsidiaries
Capital Concord Enterprises Limited	Laya Outdoor Products Limited	Hong Kong	g Holding company	40,449	40,449	10,618,000	100	35,565	( 2,332)	( 2,332)	Subsidiaries
Capital Concord Enterprises Limited	Laya Max Trading Co., Ltd.	Taiwan	Distribution Agent and Import and Export Trade	12,395	12,395	-	100	16,595	212	112	Subsidiaries
Lin Wen Chih Sunbow Enterprises Co., Ltd.	Lin Wen Chih Sunlit Enterprises Co., Ltd.	S Cambodia	Land lease	184,611	184,611	-	100	177,682	471	471	Subsidiaries

Note 1: The companies with "-" in the blank had no shares issued.

Note 2: The historical exchange rate was adopted.

Note 3: In Q4 2020, the exchange rates for assets and profit or loss were USD:NTD=28.48 and USD:NTD=29.5332, respectively.

#### Fulgent Sun International (Holding) Co., Ltd. and Subsidiaries Subsidiaries Information on Investments in Mainland China For the Year Ended December 31, 2020

Unit NTD thousand

Appendix 8

II.												
		Paid-in Capital	Investment Method	Accumulated Amount Remitted from Taiwan to Mainland China, as of Beginning of Period	Remitted or Curren (No Remitted to Mainland	Investment Recovered in t Period te 5) Remitted back to	Amount Remitted from Taiwan to Mainland China, as of End of Period	Investee in	Held by the	Investment Income (Loss) Recognized in Current Period	Book Value of Investments in Mainland China, as of End of Period	less Otherwise Specified) Accumulated Amount of Investment Income Remitted Back to Taiwan, as of
Investee Company in China	Main Businesses	(Note 3)	(Note 2)	(Note 5)	China	Taiwan	(Note 5)	Current Period	Company	(Notes 4 and 6)	(Note 4)	End of Period Note
Fujian Sunshine Footwear Co., Ltd.	Sports Leisure Outdoor Footwear Production and Sales	\$ 723,826	2	\$ -	\$ -	\$ -	\$ -	(\$ 67,133)	100	( 54,576)	\$ 2,082,018	\$ - Note 1
Hubei Sunsmile Footwear Co Ltd.	Sports Leisure .,Outdoor Footwear Production and Sales	1,825,033	2	-	-	-	-	13,955	100	21,235	1,811,253	-
Sunny Footwear Co., Ltd.	Sports Leisure Outdoor Footwear Production and Sales	130,680	2	-	-	-	-	1,385	100	1,385	413,040	-
Fujian Laya Outdoor Product Co., Ltd.	Export Trade	40,656	2	-	-	-	-	23,679	100	26,335	243,471	-
Fujian La Sportiva Co., Ltd.	Distribution Agent and Import and Export Trade	67,148	2	-	-	-	-	( 3,790)	60	( 2,274)	34,929	-

- Note 1: Fujian Sunshine Footwear Co., Ltd. had merged Hang Cheng Company and Yue Chen Company with the approval of the local competent authority on May 17, 2011. The initial investment amount included the original investment of US\$4,000 thousand (equivalent to NT\$120,000 thousand) in Hang Cheng Company and Yue Chen Company.
- Note 2: Investment methods are classified into the following three categories (fill in the category number):
  - (1) Investment in Mainland China companies by remittance through a third region;
  - (2) Investment in Mainland China companies through a company established in a third region; or
  - (3) Investment in Mainland China companies through an existing investee company in a third region.
- Note 3: The historical exchange rate was adopted.
- Note 4: In Q4 2020, the exchange rates for assets and profit or loss were USD:NTD=28.48 and USD:NTD=29.5332, respectively.
- Note 5: The Company was established on the Cayman Islands, which is not subject to the limits on the principle limit in the "Principles for Conducting Investment or Technical Cooperation" of the Ministry of Economic Affairs. The Group has re-funded the investment in the amount of NT\$2,605,976 thousand through re-investment in Hong Kong.
- Note 6: Investment income (loss) recognized in current period is based on the financial statements audited by the parent company's CPAs.

#### Fulgent Sun International (Holding) Co., Ltd. and Subsidiaries Information on Major Shareholders December 31, 2020

Appendix 9

	Shares	
Name of Major Shareholder	Number of shares	Percentage of Ownership(%)
Custodial Account (LASPORTIVA INT'L CO., LTD.) Used by CTBC Bank	23,669,151	12.71
Custodial Account (MEINDL INT'L CO., LTD.) Used by CTBC Bank	21,307,465	11.44
Fubon Life Insurance Co., Ltd	15,473,964	8.31

Note: If the company applies to Taiwan Depository & Clearing Corporation for the information in the table, an explanation of the following may be made in the note:

- (1) The table lists the shareholders holding more than 5% of the company's ordinary shares and preference shares delivered in non-physical form (including treasury shares) as of the last business day of the end of each quarter, as calculated by Taiwan Depository & Clearing Corporation. The share capital recorded in the company's financial statements and the company's shares delivered in non-physical form may vary due to different calculation bases.
- (2) If shareholders have their shares in trust of the bank, a trustee's investment account should be indicated individually; for the declaration of an insider's equity exceeding 10% of the company's total equity in accordance with the Securities and Exchange Act, shareholding includes the shares held by a shareholder plus the shares in trust and with the right to decide on their use. For information on the declaration of an insider's equity, please refer to the Market Observation Post System.

- 5. Parent Company Only Financial Statements Audited and Attested by CPAs for the Most Recent Year: N/A.
- 6. Impact on the Company's Financial Status Due to Financial Difficulties Experienced by the Company and Its Affiliated Companies in the Most Recent Year and as of the Printing Date of the Annual Report: None.

#### 7. Other Supplements

(1) Evaluation basis and ground for balance sheet valuation accounts

No.	Balance	Evaluation	Evaluation Ground
	Sheet	Basis	2
	Valuation	Dasis	
1	Allowance	The	1. Individual item (by customer) assessment: The
	loss	Company's	objective evidence of derogation (as follows) is
		receivables are	presented
		provided for	(1) There has been a significant financial
		the assessment	difficulty by the debtor.
		and listing of	(2) There has been a breach of contract by the
		bad debts, the	debtor.
		collection of	(3) Deterioration of the debtor's repayment
		individual	situation.
		item (by	(4) There is a high possibility that the debtor may
		customer)	fail or carry out financial restructuring.
		assessment	2. Aging analysis: Taking into account historical,
		and aging	realistic and future (forward-looking) information,
		analysis	determine the expected credit loss rate for each
		method are	account age range according to the following
		adopted, in	procedure.
		line with the	(1) The preparation matrix, based on the average
		provisions of	annual loss rate of account age in the last
		the IFRS9, to	year, plus a forward-looking adjustment of 1
		be applicable	standard deviations in the recent annual
		as of January	historical loss rate.
		1, 2018.	(2) The above ratios are reassessed annually.
2	Allowance	Age of	1. Raw materials: For aging within 12 months,
	for inventory	inventory	allowance for inventory obsolescence loss is not
	obsolescence		appropriated; for aging over 12 months, 100% is
	loss		appropriated as obsolescence loss.
			2. Semi-finished products and finished products:
			Allowance for inventory obsolescence loss is
			measured at lower of cost or net realizable value
			item by item.
			3. Inventories: For aging within 24 months, allowance
			for inventory obsolescence loss is not appropriated;
			for aging over 24 months, 100% is appropriated as obsolescence loss.
3	Allowance	Lower of cost	
] 3			1. Comparison basis: Inventories are compared item by
	for inventory	or net	item; however, similar or relevant items may be
	obsolescence	realizable	compared within the same type.

	loss	value	<ol> <li>Raw materials: The net realizable value is the unit price of latest purchase.</li> <li>Work-in-process products: The net realizable value is "the estimated selling price" in the ordinary course of business less "the estimated costs of completion" and "the estimated costs" necessary to make the</li> </ol>
			sale.  4. Semi-finished products and finished products: The net realizable value is the unit price of the last sale less relevant changes in costs necessary to make the sale.
			5. Cost is evaluated by the weighted average method.
4	Financial assets and liabilities	Fair value	<ol> <li>Financial assets measured at fair value through gains and losses: The shares of listed companies held by the Company are valuated based on the closing price from securities trading; impairment on balance sheet date shall be evaluated according to Section 59 of IAS39.</li> <li>Derivatives: Derivatives are valuated based on the fair value provided by the bank.</li> <li>Convertible corporate bonds: Convertible corporate</li> </ol>
			bonds are valuated based on the appraisal report issued by the actuary and the Binary Tree model after fluctuations in stock prices and the risk-free interest rate are taken into account.

# VII. Review of Financial Conditions, Operating Results, and Risk Management

#### 1. Financial Conditions

Unit: NT\$1,000

Year	2019	2020	Difference		
Item	2019	2020	Amount	%	
Current Assets	6,269,517	7,046,740	777,223	12.40	
Property, Plant and Equipment	5,727,356	5,920,768	193,412	3.38	
Intangible Assets	16,242	13,637	(2,605)	(16.04)	
Other Assets	976,052	1,368,912	392,860	40.25	
Total Assets	12,989,167	14,350,057	1,360,890	10.48	
Current Liabilities	4,098,166	4,650,984	552,818	13.49	
Non-current Liabilities	617,291	1,183,756	566,465	91.77	
Total Liabilities	4,715,457	5,834,740	1,119,283	23.74	
Share Capital	1,747,566	1,861,950	114,384	6.55	
Capital Surplus	4,459,672	5,256,344	796,672	17.86	
Retained Earnings	2,705,157	2,250,050	(455,107)	(16.82)	
Other Equity	(683,175)	(837,187)	(154,012)	(22.54)	
Treasury shares	-	(57,583)	(57,583)	(100.00)	
Non-controlling Interests	44,490	41,743	(2,747)	(6.17)	

Year	2019	2020	Difference	
Item	2019	2020	Amount	%
Total Equity	8,273,710	8,515,317	241,607	(2.92)

- (1) The above table is compiled based on the data of the Company's consolidated financial statements.
- (2) Description of analysis on ratio change (change ratio for two periods exceeds 20% while the amount changed reaches NT\$10,000,000):
  - A. Other assets: The increase was mainly due to an increase in financial assets at amortized cost and land use rights.
  - B. Non-current liabilities: The increase was mainly due to an increase in corporate bonds payable.
  - C. Total liabilities: The increase was mainly due to an increase in corporate bonds payable.
  - D. Other equity: The increase was mainly due to an increase in the effect of exchange rate changes.
  - E. Treasury shares: The increase was mainly due to the repurchase of treasury shares.
- (3) Reasons for changes in non-current Liabilities in the past two years and future responses:

The increase in non-current Liabilities was mainly because the Company issued the 5th unsecured convertible corporate bonds within the Republic of China at NT\$500,000,000 on August 17, 2020 to repay bank loans and replenish working capital. The increase in long-term funds could strengthen the corporate financial structure.

#### 2. Financial Performance

Unit: NT\$1,000

Year	2010	2020	Difference		
Item	2019	2020	Amount	%	
Operating Revenue	12,842,525	11,345,641	(1,496,884)	(11.66)	
Operating Cost	10,313,919	8,963,637	(1,350,282)	(13.09)	
Gross Profit from Operations	2,528,606	2,382,004	(146,602)	(5.80)	
Operating Expenses	1,071,631	1,108,917	37,286	3.48	
Operating Income	1,456,975	1,273,087	(183,888)	(12.62)	
Non-operating Income and Expenses	55,194	(224,101)	(279,295)	(506.02)	
Income before Tax	1,512,169	1,048,986	(463,183)	(30.63)	
Income Tax Expense	235,658	153,472	(82,186)	(34.88)	
Net income	1,276,511	895,514	(380,997)	(29.85)	
Other Comprehensive Income (Net Income after Tax)	(264,473)	(154,698)	109,775	(41.51)	
Total Comprehensive Income	1,012,038	740,816	(271,222)	(26.80)	
Net Income Attributable to:					
Owners of Parent Company	1,279,195	897,575	(381,620)	(29.83)	
Non-controlling Interests	(2,684)	(2,061)	623	23.21	
Total Comprehensive Income Attributable to:					
Owners of Parent Company	1,016,560	743,563	(272,997)	(26.85)	
Non-controlling Interests	(4,522)	(2,747)	1,775	39.25	

- (1) The above table is compiled based on the data of the Company's consolidated financial statements.
- (2) Description of analysis on ratio change (change ratio for two periods exceeds 20% while the amount changed reaches NT\$10,000,000):
  - A. Non-operating income and expenses: Due to the reduction in exchange gains.
  - B. Income before tax, income tax expense, and net income: Due to the outbreak of the COVID-19 pandemic, deferred shipments due to lack of containers, and one-time recognition of employee stock options.
  - C. Other comprehensive income: Due to the difference in translation of financial statements of foreign operations.
  - D. Total comprehensive income: Due to the outbreak of the COVID-19 pandemic, deferred shipments due to lack of containers, and one-time recognition of employee stock options.
- (3) Impact of sales volume forecast and the basis for the next year on corporate finance and business, and responses: To keep financial conditions robust, the Company sets

the annual shipping goal based on customers' forecast, global market changes, capacity planning, and past performance, pays close attention to market trends, and expands market share as well as develop new customers and improves profit.

#### 3. Cash Flows

(1) Analysis of cash flows for the current year (2020)

Unit: NT\$1,000

Cash Balance at	Net Cash Flows from Operating		Cash Balance	Cash In	Measures for adequacy
Beginning of Period	Activities	Used	(Inadequacy)	Plan	Financial Plan
1,373,474	1,385,262	1,190,908	1,567,828	-	Issuance of common stock for cash and issuance of convertible corporate bonds

1. Analysis of changes in the cash flow for the recent year:

Operating activities: Net cash flows generated from operating activities for the current period was NT\$1,385,262,000, which were results of revenue collected in cash.

Investing activities: Net cash flows used in investing activities for the current period was NT\$1,257,995,000, mainly due to significant capital expenditures on the continuous expansion of plants in Southeast Asia.

Financing activities: Net cash flows used in financing activities for the current period was NT\$71,918,000, mainly due to the decrease in short-term borrowings (NT\$272,559,000), issuance of convertible corporate bonds payable (NT\$532,744,000), issuance of common stock for cash (NT\$750,000,000), distribution of cash dividends (NT\$963,059,000), and repurchase of treasury shares (NT\$57,583,000).

- 2. Remedial measures for cash inadequacy and liquidity analysis: The Company issued common stock for cash and convertible corporate bonds in 2020.
- (2) Improvement plan for inadequate liquidity: The Company expects to maintain profitability for 2021 as operating activities will maintain net cash inflows and respond to required cash outflows from investing and financing activities. There should be no concern of inadequate liquidity.

#### (3) Analysis of Liquidity for the future year (2021)

Unit: NT\$1,000

	Cash Balance at	Net Cash Flows	Cash Flows	Cash Balance	Remedial M Cash Ina	Measures for adequacy
-	Beginning of Period	from Operating Activities	Used	(Inadequacy)	Investment Plan	Financial Plan
	1,567,828	1,700,000	1,500,000	1,767,828	-	-

1. Analysis of changes in the cash flow for the future year:

Operating activities: Net cash flows generated from operating activities are results of revenue collected in cash.

Investing activities and financing activities: For purchasing fixed assets, paying off loans, and distributing dividends.

2. Remedial measures for cash inadequacy and liquidity analysis: Not applicable.

### 4. Impact of Major Capital Expenditures on Corporate Finances and Business for the Most Recent Year

#### (1) Use and funding sources of major capital expenditures

The amount of property, plant and equipment acquired in 2019 and 2020 was NT\$1,506,853,000 and NT\$1,240,894,000, respectively. Such capital expenditures were due to the expansion of new production bases. The table below compares the property, plant, and equipment turnover rate and the total asset turnover rate, showing that the Company's turnover rate remains at a certain level. The increase in capital expenditures did not have adverse impact on the Company's finance and business.

Year	2016	2017	2018	2019	2020
Property, Plant, and Equipment Turnover Ratio	2.07	2.42	2.18	2.41	1.95
Total Asset Turnover Rate	1.01	1.12	0.98	1.07	0.83

#### (2) Expected potential benefits

The expansion of production bases is expected to increase the Company's capacity and operating scale in line with future orders and urgent order. Future revenue is expected to grow.

# 5. Reinvestment Policy, Main Causes for Profits or Losses, Improvement Plans for the Most Recent Year and Investment Plans for the Following Year

#### (1) Reinvestment policy

The Company focuses on its primary business sector and its investment policy is based on investment related to the businesses. The responsible department shall comply with the Investment Cycle under the internal control system and the Procedures for Acquisition or Disposal of Assets; the relevant regulations and procedures have been discussed and approved by the Board of Directors or at a shareholders' meeting.

(2) Main causes for profits or losses and improvement plans for reinvestment for the

I				Omt. 141\$1,000, 70
Investee	Shareh olding Ratio	Investment Profit or Loss in 2020	Main Cause for Profit or Loss	Improvement Plan
Capital Concord Enterprises Limited	100	942,591	Good business operation	None
Fujian Sunshine Footwear Co., Ltd.	100	(54,576)	Loss due to deferred shipments due to the COVID-19 pandemic	None
Hubei Sunsmile Footwear Co., Ltd.	100	21,235	Good business operation	None
Sunny Footwear Co., Ltd.	100	1,385	Good business operation	None
Fujian Laya Outdoor Products Co., Ltd.	100	26,335	Good business operation	None
Fujian La Sportiva Co., Ltd.	60	(2,274)	Loss due to operation under poor economic scale	Will be liquidated
Fulgent Sun Footwear Co., Ltd.	100	25,161	Good business operation	None
NGOC HUNG Footwear Co., Ltd.	100	18,990	Good business operation	None
Laya Max Trading Co., Ltd.	100	112	_	Will be liquidated
Laya Outdoor Products Co., Ltd.	100	(2,332)	Investment gain or loss	Will be liquidated
Lin Wen Chih Sunbow Enterprises Co., Ltd.	100	344,399	Good business operation	None
Lin Wen Chih Sunstone Garment Enterprises Co., Ltd.	91.27	(5,696)	Loss due to operation under poor economic scale	Reduce fixed costs to reduce losses
Lin Wen Chih Sunlit Enterprises Co., Ltd.	100	471	Good business operation	None

#### (3) Investment plans for the coming year

In response to the increase in future orders and inadequate capacity, the Company plans to expand stably in areas outside China in 2021 in the hope of creating resilient room for overall profit.

#### 6. Analysis of Risk Management

(1) Impact of changes in interest rates, foreign exchange rates and inflation on corporate finance, and future response measures

#### A. Interest rate

The Company's financial structure is good with sufficient funds. The interest expense in 2019 and 2020 was NT\$34,780,000 and NT\$24,954,000, respectively, accounting for 0.27% and 0.22% of net operating revenue and 2.30% and 2.38% of net income, respectively. The interest-bearing loan in 2019 and 2020 accounted for 12.85% and 9.22% of total assets, respectively. The interest-bearing loan was for working capital, so the change in interest rates had little impact on the Company.

#### B. Foreign exchange rate

The functional currencies of the Company's subsidiaries in the Republic of China, People's Republic of China, and Southeast Asia are NTD, CNY, VND, and USD. The overall fluctuations in foreign exchange rates could reach balance between receivables and payables, achieving the effect of natural hedges.

In the future, the Company will collect information on changes in foreign exchange rates, make cash flow forecasts, and adopt appropriate hedging policy and methods to control supply and demand of foreign currencies. The financial personnel shall maintain the appropriate exchange position based on the future trend of foreign exchange rates in response to the need of operation to reduce the impact of changes in foreign exchange rates on the Company's profit.

#### C. Inflation

The low employment rate and European debts have eased, creating room for the adoption of the easing policy. Economy can be boosted through measures for quality and sustainable growth.

In summary, in a rapidly changing economic environment, there is no significant influence of inflation or deflation on the Company as of the printing date of the Annual Report. With the increasing awareness of sports activities worldwide, the global sports industry has continued to expand in recent years. Being aware of this trend and the price fluctuations in the shoe market, the Company has adjusted procurement and sale policies resiliently while maintaining good interaction with suppliers and customers; therefore, the Company should be able to respond to the impact of future inflation or deflation.

(2) Policies, main causes for profits or losses and future response measures with regard to high-risk and high-leverage investments, lending of funds, endorsements/guarantees, and derivatives trading

The Company has established the Procedures for the Acquisition or Disposal of Assets, the Procedures for Making Endorsements/Guarantees, and the Procedures for Lending Funds to others as the basis of operation for the Company and its subsidiaries. As of the printing date of the Annual Report, the Company has not engaged in high-risk and high-leverage investments or derivatives trading except for derivatives trading for the avoidance of changes in foreign exchange rates. Based on the principle of sound and robust operation, the Company will not consider engaging in high-risk and high-leverage investments or derivatives trading in the future. Due to the need of operation, the Company has made endorsements/guarantees and lent funds to subsidiaries in accordance with the Procedures for Lending Funds to Others and the Procedures for Making Endorsements/Guarantees.

#### (3) Future research & development projects and corresponding budgets

In addition to developing new models and testing samples, the Company's developers are also responsible to collect market information and analyze product trends. The Company believes that technological innovation and process transformation are the keys to improving the quality and added value of products. Although the existing research and development team is sufficient for current research

and development, the Company will improve its quality and quantity considering the rapid change and improved competitiveness in the industry.

(4) Impact of changes in major policies and laws on corporate finance and business, and response measures

Registered in Cayman Islands, the Company operates in China, Hong Kong, Vietnam, and Cambodia in accordance with important policies and laws at home and abroad. The Company also pays close attention to changes in local policies, laws and markets to respond immediately. As of the printing date of the Annual Report, there is no significant impact of major policies and laws on the Company's finance and business.

(5) Impact of changes in technology and industry on corporate finance and business, and response measures

The Company specializes in the OEM production for shoe and sells sports shoes and outdoor shoes as an OEM. Our customers are world-renowned brands of outdoor and sporting goods; some of our customers are even leaders in the industry. The Company develops products and controls the market depending on information provided by customers and close cooperation with them. Without these important customers, it will be difficult for the Company to respond immediately to the changes in technology and industry, leading to an adverse impact on the Company's operation; therefore, the Company aims to develop its own brands based on consumers' needs and market trends while receiving the latest information from customers in response to future changes in the footwear industry.

(6) Impact of changes in corporate image on corporate risk management, and response measures

Upholding a people-oriented business philosophy, the Company has strived to pursue sustainable development and attach great importance to corporate image and risk control with the corporate cultures of integrity, innovation, speed, and quality. Since incorporation, the Company has always focused on its primary business sector. As of the printing date of the Annual Report, there is no serious impact on the Company's corporate image.

(7) Expected benefits from and risks relating to merger and acquisition plans

In response to the need of listing in Taiwan, the Group has restructured and integrated resources since the end of 2009. Apart from this, there is no merger or acquisition. The Group has restructured in accordance with local laws and the Company's Articles of Incorporation; there is no adverse impact of risks arising from mergers and acquisitions on the Company's operation.

(8) Expected benefits from and risks relating to plant expansion plans

With the increasing popularity of sports activities, the Company plans to expand stably in Vietnam and Cambodia in the hope of creating resilient room of favor and thereby accomplishing the overall profit increase.

- (9) Risks relating to and responses to excessive concentration of purchasing sources and customers
  - A. Risks relating to and responses to excessive concentration of purchasing sources

To avoid the risk of supply (material) shortage, the Company does not purchase raw materials from single or few suppliers; instead, the Company chooses the most suitable suppliers based on the needs, prices, quality, and delivery of products. The Company has maintained good cooperation with suppliers. There is no excessive concentration of purchasing sources.

B. Risks relating to and responses to excessive concentration of customers

The Company's products include sports shoes, outdoor shoes, hiking shoes, casual shoes and functional shoes from greater than 40 renowned brands at home and abroad. Our products are sold across Europe, America, and Asia. There is no excessive concentration of customers. In addition, the Company has strived to develop new customers and the agency of brands. Currently, the Company has received orders from customers around the world and completed the delivery for some new brands.

(10) Impact of, risks relating to and responses to mass transfers or changes in shareholding of directors, supervisors, or major shareholders with a shareholding ratio of 10% or more

In the most recent year and as of the printing date of the Annual Report, there is no mass transfer or change in shareholding of directors, supervisors, or major shareholders with a shareholding ratio of 10% or more.

(11) Impact of and risks relating to the changes in ownership

The Company has no significant change in ownership. The Company has set up independent directors to protect the rights and interests of shareholders. The daily operation of the Company depends on professional managers, which should continuously receive support from shareholders; therefore, the change in ownership should have no significant adverse impact on the Company's operation.

(12) Litigation or non-litigation cases: litigious or non-litigious proceedings or administrative disputes involving a director, a supervisor, the president, the de facto person in charge, a 10% or greater major shareholder, or an affiliate company of the company with respect to which a judgment has become final and unappeasable, or is still pending, and whose outcome could materially impact shareholders' equity or the prices of the Company's securities

A director, a supervisor, the President, a de facto person in charge, a 10% or greater major shareholder, or an affiliate company of the Company is not involved in any litigious or non-litigious proceedings or administrative disputes.

(13) Information security risk and response measures

The Company has set up the IT department to be in charge of drafting information development strategies and information security policies, managing and improving information systems, and keeping abreast of changes in the information environment. The Company conducts security tests, information security surveys and consultations, and social engineering and information security incident drills on a regular basis to strengthen the employees' awareness of information security crises and the information security personnel's response, so as to prevent in advance and detect information security incidents in the first time and stop them from spreading. In 2020, there was no incidence of material information security risk that affected the Company's operation.

To keep information security risks under control, the Company has drafted the information security policies as follows:

#### A.Control for Information Security Check

Prevent the enterprise information system from being invaded by foreign viruses or hackers to maintain the Company's normal business operation or rights and interests.

#### B.System Recovery Plan and Test Schedule Control

Ensure that the enterprise information system can be restored to normal business operations in the shortest time when it is damaged by force majeure events or human factors.

#### C.File and Equipment Security Control

Prevent files and data from being invaded by computer viruses to maintain the security of files and data and computer equipment.

#### D.Program and Data Access Control

Define the authority and scope of users' access to system programs and data to prevent improper access to system utilities, tools, and commands.

Specific management programs are described separately as follows:

#### A.Control for Information Security Check

- (A) The Company's mail server is equipped with a firewall and anti-virus software to block foreign intrusions.
- (B) Contractors inspect the mails received and sent on the server on a regular basis and report any abnormal situations to supervisors in charge for handling.
- (C) The IT department utilizes equipment to control and monitor online conduct and check the internet status and prevent unauthorized access.
- (D) The IT department regularly checks and evaluates the possible security vulnerability of internet and takes protective actions accordingly.

#### B.System Recovery Plan and Test Schedule Control

- (A) The Company drafts the system recovery policies and makes amendments regularly.
- (B) The Company backs up systems regularly and designates the personnel to keep the backup files.
- (C) The Computer systems and designs are equipped with appropriate preventive measures to reduce the chance of improper damage.

#### C.File and Equipment Security Control

- (A) IT personnel carry out file backups in daily operations according to the file and equipment security control regulations.
- (B) IT personnel carry out the periodic inspection, repair, and maintenance of computer equipment and peripherals, fire safety equipment, and support equipment.
- (C) IT personnel come at the reasons for any abnormal situations in the system, improve them, and keep them on file.
- (D) Access to the computer room should be controlled.
- (E) IT personnel update the version of ani-virus software and scan the computer hard disks on a regular basis.

#### D.Program and Data Access Control

- (A) The access and use of program files should be controlled according to account authority.
- (B) Important system utilities, tools, and commands should be restricted to access and query according to account authority.
- (C) Users of general application systems have no access to system utilities, tools, and commands apart from running the application system.
- (D) The access and use of program files are kept in traceable records.
- (E) Supervisors in charge review relevant records on a regular basis.

(F) Passwords should not be displayed on the computer screen, nor can they be printed on any report without being garbled.

In addition, new employees will need to take basic email and information system related training before issuing an account number to assure the integration of information security concept into daily operations.

(14) Other important matters: None.

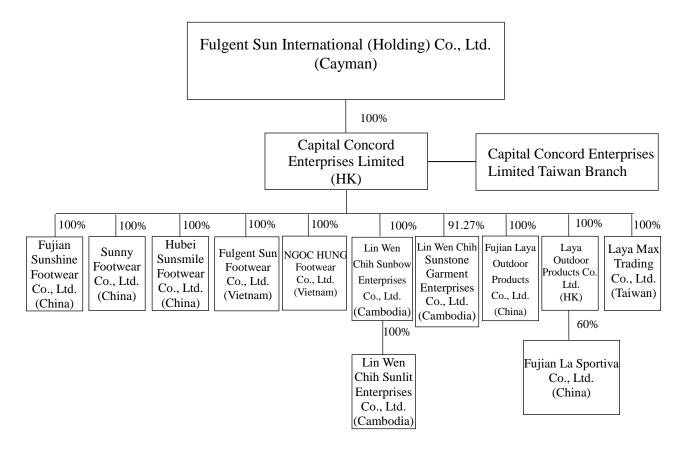
#### 7. Other Important Issues: None.

#### **VIII. Special Notes**

#### 1. Affiliated Companies

(1) Organizational chart of affiliated companies

Reference Date: December 31, 2020



#### (2) Basic information on affiliated companies

December 31, 2020; Unit: NT\$1,000

	1		DC	cember 31, 2020; Unit: N1\$1,000
Name of Company	Date of Establishm ent	Location	Paid-in Capital	Scope of Business or Product Item
Fulgent Sun International (Holding) Co., Ltd.	2009/11/24	Cayman Islands	1,861,950	Holding company
Capital Concord Enterprises Limited	1994/12/15	Hong Kong	6,585,827	Holding and production and sales of shoes
Fujian Sunshine Footwear Co., Ltd.	1995/3/22	Fujian Province, China	723,826	Production and sales of shoes
Sunny Footwear Co., Ltd.	2005/9/6	Fujian Province, China	130,680	Production and sales of shoes
Hubei Sunsmile Footwear Co., Ltd.	2009/6/2	Hubei Province, China	1,825,033	Production and sales of shoes
Fulgent Sun Footwear Co., Ltd.	2003/1/15	Hanoi Province, Vietnam	1,378,493	Shoe production
NGOC HUNG Footwear Co., Ltd.	2015/1/26	Hai Duong Province, Vietnam	1,271,442	Shoe production
Fujian Laya Outdoor Products Co., Ltd.	2009/10/30	Fujian Province, China	40,656	Agency distributor and import/export trading.
Laya Max Trading Co., Ltd.	2010/4/19	Yunlin County, Taiwan	12,395	Agency distributor and import/export trading.
Laya Outdoor Products Co., Ltd.	2010/9/6	Hong Kong	40,449	Holding company
Fujian La Sportiva Co., Ltd.	2011/1/4	Fujian Province, China	67,148	Agent distribution and export/import trade
Lin Wen Chih Sunbow Enterprises Co., Ltd.	2013/12/16	Kandal, East Cambodia	1,518,038	Production and sales of shoes
Sunstone Enterprises Outdoor Products Co., Ltd.	2013/12/16	Kandal, East Cambodia	427,675	Gourmet processing and selling
Lin Wen Chih Sunlit Enterprises Co., Ltd.	2013/12/16	Kandal, East Cambodia	184,611	Land lease business

<sup>(3)</sup> Shareholders in common of the company and its affiliated companies with deemed control and subordination: Not applicable.

<sup>(4)</sup> Overall business scope of affiliated companies:

A. Primary business sector: Production and sale of shoes and investment in related businesses.

B. Others: Agency. For the main business and products of each affiliated companies, please refer to (2) Basic information on affiliated companies.

#### (5) Director, supervisor and managers of affiliated companies

Shareholding as of March 30, 2021

			Shareholding as	
			Shareh	olding
Name of Company	Title	Name or Representative	Number of Shares (Share)	Shareholding Ratio (%)
	Chairman	Wen-Chih, Lin (Note 1)	28,187,192	15.14
	Director/Presi dent	Fang-Chu, Liao (Note 2)	23,218,801	12.47
	Director	Chih-Cheng, Liao	326,185	0.18
Fulgent Sun International	Independent Director	Kun-Hsien, Chang	-	-
(Holding) Co., Ltd.	Independent Director	Ai-Chi, Hsu	-	-
	Independent Director	Jing-Huang, Huang	-	-
	Independent Director	Chun-An, Li	-	-
	Independent Director	Jun-Ming, Wu	-	-
	Chairman	Wen-Chih, Lin	-	-
Capital Concord Enterprises	Director	Fang-Chu, Liao	-	-
Limited	Director	Chih-Cheng, Liao	-	-
	Chairman	Wen-Chih, Lin	-	-
Fujian Sunshine Footwear	Director/Presi dent	Fang-Chu, Liao	-	-
Co., Ltd.	Director	Hai-Yi, Lin	-	-
	Supervisor	Hui-Yi Lin	-	-
	Chairman	Wen-Chih, Lin	-	-
	Director/Presi dent	Fang-Chu, Liao	-	-
Sunny Footwear Co., Ltd.	Director	Chih-Cheng, Liao	-	-
	Director	Hui-Yi, Lin	-	-
	Supervisor	Ming-Hsien, Chen	-	-
	Chairman	Wen-Chih, Lin	-	-
	Director/ President	Fang-Chu, Liao	-	-
Hubei Sunsmile Footwear Co., Ltd.	Director	Chih-Cheng, Liao	-	-
	Director	Hui-Yi, Lin	-	-
	Supervisor	Ming-Hsien, Chen	-	-

			Shareholding		
Name of Company	Title	Name or Representative	Number of Shares (Share)	Shareholding Ratio (%)	
	Chairman	Wen-Chih, Lin	-	-	
	Director/ President	Fang-Chu, Liao	-	-	
Fulgent Sun Footwear Co., Ltd.	Director	Hai-Yi, Lin	-	-	
Eta.	Director	Hui-Yi Lin	-	-	
	Inspector	Chih-Cheng, Liao	-	1	
	Chairman	Wen-Chih, Lin	-	-	
Fujian Laya Outdoor	Director/Presi dent	Fang-Chu, Liao	-	1	
Products Co., Ltd.	Director	Hui-Yi, Lin	-	-	
	Supervisor	Ming-Hsien, Chen	-	-	
Laya Outdoor Products Co.,	Chairman	Wen-Chih, Lin	-	1	
Ltd.	Director	Hui-Yi, Lin	-	1	
	Chairman	Wen-Chih, Lin	-	1	
Laya Max Trading Co., Ltd.	Director	Fang-Chu, Liao	-	1	
	Director	Hao-Yi, Lin	-	-	
	Chairman	Wen-Chih, Lin	-	-	
	Director/Presi dent	Fang-Chu, Liao	-	1	
	Director	Hui-Yi Lin	-	1	
Fujian La Sportiva Co., Ltd.	Vice Chairman	Lorenzo	-	1	
	Director	Lanfranco	-	-	
	Supervisor	Roberto	-	-	
	Supervisor	Ming-Hsien, Chen	-	1	
	Chairman	Wen-Chih, Lin	-	-	
Lin Wen Chih Sunbow	Director/Presi dent	Fang-Chu, Liao	-	-	
Enterprises Co., Ltd.	Director	Chih-Cheng, Liao	-	1	
	Chairman	Wen-Chih, Lin	-	-	
Lin Wen Chih Sunstone	Director/Presi dent	Fang-Chu, Liao	-	-	
Garment Enterprises Co., Ltd.	Director	Chih-Cheng, Liao	-	-	
	Director	Li-Yu, Su	-	-	
	Director	Kun-Lin Liu	-	-	
Lin Wen Chih Sunlit	Chairman	Wen-Chih, Lin	-	-	
Enterprises Co., Ltd.	Director	HUON LIMING	-	-	
	Chairman	Wen-Chih, Lin	-	-	
NGOC HUNG Footwear Co., Ltd.	Director/Presi dent	Fang-Chu, Liao	-	-	
	Director	Hai-Yi, Lin	-		

			Shareholding		
Name of Company	Title	Name or Representative	Number of Shares (Share)	Shareholding Ratio (%)	
	Director	Hui-Yi Lin	-	-	
	Inspector	Chih-Cheng, Liao	-	-	

Note 1: Personal shares held by Wen-Chih, Lin and those held indirectly through the custodial account (LASPORTIVA INT'L CO., LTD.) used by CTBC Bank.

Note 2: Personal shares held by Fang-Chu, Liao and those held indirectly through the custodial account (MEINDL INT'L CO., LTD.) used by CTBC Bank.

#### (6) Operational highlights of affiliated companies

December 31, 2020; Unit: NT\$1,000

Name of Company	Capital	Total Assets	Total Liabilities	Net Value	Operating Revenue	Operating Income	Net Income (after Tax)
Fulgent Sun International (Holding) Co., Ltd.	1,861,950	9,358,285	884,711	8,473,574	-	-	897,575
Capital Concord Enterprises Limited	6,585,827	14,718,417	5,405,448	9,312,969	9,774,006	695,660	942,591
Fujian Sunshine Footwear Co., Ltd.	723,826	2,748,237	643,197	2,105,040	2,233,177	11,804	(67,133)
Sunny Footwear Co., Ltd.	130,680	540,350	127,310	413,040	413,658	18,950	1,385
Hubei Sunsmile Footwear Co., Ltd.	1,825,033	2,266,104	453,833	1,812,271	881,270	41,549	13,955
Fulgent Sun Footwear Co., Ltd.	1,378,493	2,156,526	706,333	1,450,193	1,373,206	42,168	25,161
NGOC HUNG Footwear Co., Ltd.	1,271,442	1,353,087	155,388	1,197,699	659,329	28,501	18,990
Fujian Laya Outdoor Products Co., Ltd.	40,656	751,882	497,333	254,549	1,172,610	70,053	23,679
Laya Max Trading Co., Ltd.	12,395	16,610	71	16,539	4,147	225	212
Laya Outdoor Products Co., Ltd.	40,449	35,317	59	35,258	I	(59)	(2,332)
Fujian La Sportiva Co., Ltd.	67,148	60,642	2,427	58,215	58,773	(502)	(3,790)
Lin Wen Chih Sunbow Enterprises Co., Ltd.	1,518,038	2,973,342	634,347	2,338,995	2,727,389	342,913	344,399
Sunstone Enterprises Co., Ltd.	427,675	212,953	1,532	211,421	41	(16,101)	(6,241)
Lin Wen Chih Sunlit Enterprises Co., Ltd.	184,611	177,688	6	177,682	1,289	609	471

<sup>(7)</sup> Consolidated financial statements of affiliated companies: Please refer to Pages 124~192.

- 2. Private Placement of Securities in the Most Recent Year and as of the Printing Date of the Annual Report: None.
- 3. Holding or Disposition of the Company's Shares in the Most Recent Year and as of the Printing Date of the Annual Report: None.
- 4. Other Necessary Supplements: None.
- IX. Any Events in the Most Recent Year and As of the Printing Date of the Annual Report that Had Significant Impact on Shareholders' Equity or Securities Prices prescribed in Subparagraph 2, Paragraph 2, Article 36 of the Securities and Exchange Act: None.

#### X. Any Material Differences from the Rules of the R.O.C. in Relation to the Protection of Shareholders' Equity

### Protection of Shareholders' Equity

- 1. Shareholders' meetings shall be convened within the territory of the Republic of China. If a shareholders' meeting is convened outside the territory of the Republic of China, it shall be resolved by the Board of Directors or permitted by the regulator and then reported to the stock exchange for approval within two days.
- 2. Shareholders who have been continuously holding 3% of total number of the outstanding shares for a period of one year or longer may request the Board of Directors to convene an extraordinary shareholders' meeting in writing, specifying the proposal and the reason. If the Board of Directors fails to send a notice of an extraordinary shareholders' meeting within 15 days after the request is made, the shareholders may convene the extraordinary shareholders' meeting with the regulator's permission.

When shareholders' meetings are convened, shareholders may exercise their voting rights by correspondence or electronic means. If shareholders' meetings are convened outside the territory of the Republic of China, shareholders shall be entitled to exercise their voting rights by correspondence or electronic means. When voting rights are exercised by correspondence or electronic means, the method of exercise shall be specified in the shareholders' meeting notice. A shareholder exercising voting rights

### The Company's Articles of Incorporation and Reason for Discrepancies

- 1. If shareholders convene shareholders' meetings outside the territory of the Republic of China, Article 14-7 of the Company's Articles of Incorporation only stipulates that shareholders shall obtain the stock exchange approval in advance because the Companies Law of Cayman Islands does not have any special regulation pertaining to convention of shareholders' meetings, according to the attorney of Cayman Islands. This is discrete from the provision that "it shall be resolved by the Board of Directors or permitted by the regulator and then reported to the stock exchange for approval within two days," as prescribed in the Protection of Shareholders' Equity.
- 2. According to the attorney of Cayman Islands, the Companies Law of Cayman Islands does not hold any special regulation pertaining to the places of shareholders' meetings of exempted companies or shareholders' meetings convened by shareholders; therefore, Article 14-7 of the Company's Articles of Incorporation does not stipulate that shareholders shall report to the regulator for permission before convening extraordinary shareholders' meetings.

Incorporation stipulates that "When a shareholder exercises the voting right by correspondence or electronic means at a shareholders' meeting according to the preceding regulation, they shall be deemed to appoint the chairperson as the proxy to exercise the voting right at the shareholders' meeting as instructed by the shareholder by correspondence or electronic means; however, suchappointmentshall not constitute the proxy prescribed in the rules of publicly listed companies." This is discrete from the provision that "A shareholder exercising voting rights by correspondence or electronic means will be deemed to have attended the meeting in person," as prescribed in the Protection of Shareholders' Equity. In addition, Article 18.2 of the Company's Articles of Incorporation stipulates that such a voting right whichthe chairperson of the

### Protection of Shareholders' Equity

# The Company's Articles of Incorporation and Reason for Discrepancies

by correspondence or electronic means will be deemed to have attended the meeting in person, but to have waived his/her rights with respect to the extraordinary motions and amendments to original proposals of that meeting.

shareholders' meeting has on behalf of the shareholder is not subject to 3% of the voting rights of total shares issued.

For the following motions that relate to key rights of the shareholders, the motion may be adopted by a majority vote at a shareholders' meeting, wherein the meeting is attended by shareholders representing two-thirds or more of the total number of its outstanding shares. In the event the total number of shares represented by the shareholders present at a shareholders' meeting of a company is less than the percentage of the total shareholdings required in the preceding Paragraph, the resolution may be adopted by at least two-thirds of the voting rights exercised by the shareholders present at the shareholders' meeting who represent a majority of the outstanding shares of the company:

- 1. Enter into, amend or terminate any contract for lease of the company's business in whole, or for entrusted business, for regular joint operation with another party, transfer the whole or any essential part of its business or assets, and accept the transfer of the entirety of a business or asset from another party, in which the transfer has a great bearing on the business operation of the company.
- 2. Amending the Articles of Incorporation.
- 3. Where amendments to the Articles of Incorporation will damage the rights of shareholders holding preferred
- In addition to ordinary resolution and supermajority resolution of shareholders' meeting under the law of the Republic of China, Article 1.1 of the Company's Articles of Incorporation also "Special Resolution" defined in the Companies Law of Cayman Islands. According to the attorney of Cayman Islands, "Special Resolution" shall refer to a resolution passed by shareholders present at the shareholders' meeting (in person or by proxy) who represent two-thirds or more (or a higher percentage as prescribed in the Company's Articles of Incorporation; such a percentage may vary from proposal to proposal) of the total voting rights, provided that the meeting notice has legally specified that the resolution will be passed by special resolution. With the authorization of the Articles of Incorporation, the special resolution shall be passed in writing with the signatures of all shareholders who have voting rights. To resolve by vote, majority voting shall be calculated based on the number of voting rights which each shareholder represents according to the Company's regulations. Formatters to be assed by supermajority resolution, as prescribed in the Protection of Shareholders' Equity, they shall be passed by supermajority resolution and special resolution, separately, according to the Company's Articles of Incorporation. This discrepancy is due to the law of Cayman Islands. The Company's Articles of Incorporation have included matters to be passed by supermajority resolution, as prescribed in the Protection of Shareholders' Equity, in matters to be passed by supermajority resolution and special resolution, separately.
- 2. According to the Companies Law of Cayman Islands, the following matters shall be passed by special resolution:
  - (1) Amending the Articles of Incorporation According to the law of Cayman Islands, amendments to the Articles of Incorporation shall be passed by special resolution as

### Protection of Shareholders' Equity

- shares, a resolution of the preferred shareholders' meeting must be convened.
- 4. New shares issuance shall be used to allocate the whole or part of share dividends or bonuses.
- 5. Resolutions for corporate dissolution, merger, or demerger.
- 6. Private financing with securities.

### The Company's Articles of Incorporation and Reason for Discrepancies

prescribed in the Companies Law of Cayman Islands; therefore, Article 15.7 of the Company's Articles of Incorporation does not stipulate that amendments to the Articles of Incorporation shall be passed by supermajority resolution, as prescribed in the Protection of Shareholders' Equity. According to Article 9.1 of the Company's Articles of Incorporation, if changes in or amendments to the Company's Articles of Incorporation will cause damage to the priority of any type of shares, such changes or amendments shall be passed by special resolution atthe shareholders'meetingattended by shareholders whose sharesare damaged according to the Companies Law of Cayman Islands.

(2) Corporate dissolution

According to the law of Cayman Islands, if a company fails to pay off its debts due and resolves to dissolve voluntarily, such dissolution shall be passed by ordinary resolution; however, if a company dissolves for reasons other than the aforesaid one, such dissolution shall be passed by special resolution according to the law of Cayman Islands. Therefore, Article 12.5 of the Company's Articles of Incorporation does not stipulate the threshold for corporate dissolution does not amend the resolution, as prescribed in the Protection of Shareholders'Equity, into supermajority resolutions under the Republic of China Law.

(3)Corporate merger

The law of Cayman Islands has a mandatory regulation pertaining to the voting method of corporate mergers defined under the law of Cayman Islands; therefore, Subparagraph (b), Article 12.4 of the Company's Articles of Incorporation stipulates that corporate mergers (other than those defined under the law of Cayman Islands) shall be passed by supermajority resolution.

3. According to private financing with securities under "I. Capital Formation and Changes" of the Protection of Shareholders' Equity, the Company's Articles of Incorporation stipulate that the Company may engage in private placement of any equity-type securities within the territory of the Republic of

D	Protection of Shareholders'	The Company's Articles of Incorporation
ľ		The Company's Articles of Incorporation
	Equity	and Reason for Discrepancies  China according to the rules of publicly listed
		companies with the resolution adopted by two-third of the voting rights exercised by the shareholders
		present at the shareholders' meeting who represent a majority of the outstanding shares of the Company.
1	The term of office of a director	The law of Cayman Islands does not have the concept
	or supervisor shall not exceed three years, but he/she may be	of supervisors. The Company has no supervisor; instead, the Company has the Audit Committee;
	eligible for re-election.	therefore, the Company's Articles of Incorporation
2	In the process of electing	have no regulation pertaining to supervisors.
	directors at a shareholders'	
	meeting, the number of votes	
	exercisable in respect of one share shall be the same as the	
	number of directors to be	
	elected, and the total number of	
	votes per share may be	
	consolidated for election of one	
	candidate or may be split for	
	election of two or more	
	candidates. A candidate to	
	whom the ballotscast represent a prevailing number of votes	
	shall be deemed a director elect.	
1.	Supervisors of a company shall	The law of Cayman Islands does not have the
	be elected by the meeting of	concept of supervisors. The Company has no
	shareholders, among them at	supervisor; instead, the Company has the Audit
	least one supervisor shall have	Committee; therefore, the Company's Articles of
	a domicile within the territory of the Republic of China.	Incorporation have no regulation pertaining to
2.	The term of office of a	supervisors.
12.	supervisor shall not exceed	
	three years, but he/she may be	
	eligible for re-election.	
3.	In case all supervisors of a	
	company are discharged, the	
	Board of Directors shall, within	
	60 days, convene a special meeting of shareholders to elect	
	new supervisors.	
4.	Supervisors shall supervise the	
	execution of business	
	operations of the company and	
	may at any time or from time to	
	time investigate the business	
	and financial conditions of the	
	company, examine the accounting books and	
	accounting books and	

P	Protection of Shareholders'	The Company's Articles of Incorporation
1	Equity	and Reason for Discrepancies
	documents, and request the	una neuson for Discrepancies
	Board of Directors or	
	managerial personnel to make	
	reports thereon.	
5.	Supervisors shall audit the	
	various statements and records	
	prepared for submission to the	
	shareholders' meeting by the	
	Board of Directors, and shall	
	make a report of their findings	
	and opinions at the meeting of	
	shareholders.	
6.	In performing their functional	
	duties under the preceding	
	Paragraph, the supervisors may	
	appoint a certified public	
	accountant or attorney on	
	behalf of the company to	
	conduct the auditing on their	
	behalf.	
7.	Supervisors of a company may	
	attend the meeting of the Board	
	of Directors to express their	
	opinions. In case the Board of	
	Directors or any director	
	commits any act, in carrying out	
	the business operations of the	
	company, in a manner in	
	violation of the laws,	
	regulations, the Articles of	
	Incorporation or the resolutions	
	of the shareholders' meeting,	
	the supervisors shall forthwith	
	advise, by a notice, to the Board of Directors or the director, as	
	the case may be, to cease such act.	
8.	Supervisor may each exercise	
0.	the supervision power	
	individually.	
9.	A supervisor shall not be	
'	concurrently a director, a	
	managerial officer or other	
	staff/employee of the company.	
1.	A shareholder who has held	The law of Cayman Islands does not have the concept
1.	greater than 3% of outstanding	of supervisors. The Company has no supervisor;
	shares of the company may	instead, the Company has the Audit Committee;
	submit a written request to a	therefore, the Company's Articles of Incorporation
	submit a written request to a	mererore, the Company's Articles of Incorporation

### Protection of Shareholders' Equity

supervisor to initiate litigation against a director on behalf of the company. The court of first instance shall be Taiwan Taipei District Court.

- 2. Where the supervisor does not initiate litigation when a period of 30 days has passed after the shareholder makes the request, the shareholder may initiate litigation on behalf of the company. The court of first instance shall be Taiwan Taipei District Court.
- 1. The director of a company shall have the loyalty and shall exercise the due care of a good administrator in conducting the business operation of the company, and if he/she has acted contrary to this provision, shall be liable for the damages to be sustained by the company there-from If the said act is implemented by the director himself or herself, or another party, the shareholders' meeting may resolve and consider an earning received from the said act as an earning of the company.
- 2. If the director of a company has, in the course of conducting the business operations, violated any provision of the applicable laws and/or regulations and thus caused damage to any other person, he/she shall be liable, jointly and severally, for the damage to such other person.
- 3. A managerial officer and a supervisor shall bear, within the scope of their duties, the same

## The Company's Articles of Incorporation and Reason for Discrepancies

have no regulation pertaining to supervisors. The Company passed the amendments to the Articlesof Incorporation by special resolution at the shareholders' meeting on June 12, 2019. According to amended Article 16.4 of the Articles of Incorporation, "A shareholder who has held greater than 3% of outstanding shares of the Company for six consecutive months may submit a written request to the independent director of the Audit Committee to initiate litigation against a director on behalf of the Company. The court in charge shall be the court with jurisdiction (including Taiwan Taipei District Court). Where the independent director of the Audit Committee does not initiate litigation when a period of 30 days has passed after receiving the request, the shareholder may initiate litigation on behalf of the Company without violating the law of Cayman Islands. The court in charge shall be the court with jurisdiction (including Taiwan Taipei District Court)."

The Company has incorporated related provisions under Protection of Shareholders' Equity into Articles 27.4 and 29.5 of the Articles of Incorporation. According to the attorney of Cayman Islands, the Companies Law of Cayman Islands has no special regulation pertaining to directors' obligations. Based on the principle of Common Law, a director of the Company (a) has fiduciary duties of loyalty, honesty, and good intention, and (b) is under obligation of care, diligence, and professionalism. The Company may seek remuneration from a director who violates these obligations. If a director is in breach of an obligation for personal interests, the Company may request such interests from the director.

The attorney of Cayman Islands also indicates that, based on the principle of Common Law, a director of the Company represents the Company when performing duties and the director's acts will be deemed the Company's acts. If such acts cause damage to any third party, the Company (rather than the director) shall be responsible for the third party. The third party claiming damages may not request the director to be responsible by referring the Company's Articles of Incorporation because the third party, who is not a shareholder of the Company, is not entitled to exercise the Company's Articles of Incorporation. When the Company is responsible for the third party due to a director's violation of obligations, the Company may seek remuneration from the director for

Protection of Shareholders' Equity	The Company's Articles of Incorporation and Reason for Discrepancies
liabilities as a director of the company when causing damages.	the said loss. In addition, a managerial officer usually does not have fiduciary duties for the Company. Notwithstanding the provision in the Articles of Incorporation, the provision is not enforceable on a managerial officer as the managerial officer is not a party of the Articles of Incorporation. A managerial officer's obligations shall be imposed through contractual agreements.  The law of Cayman Islands does not have the concept of supervisors. The Company has no supervisor; instead, the Company has the Audit Committee; therefore, the Company's Articles of Incorporation have no regulation pertaining to supervisors.

### Fulgent Sun International (Holding) Co., Ltd.

Lin Wen Chih Chairman